

Total Revenue for the hotels

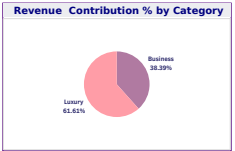
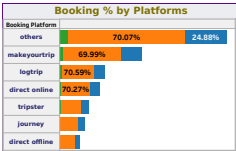
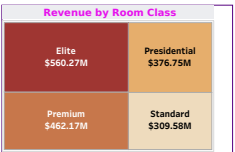
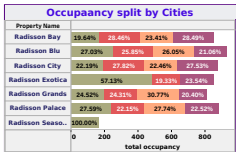
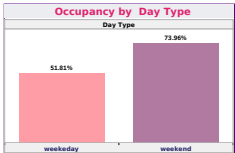
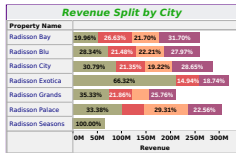
\$1,708.77M

Occupancy in %

57.87%

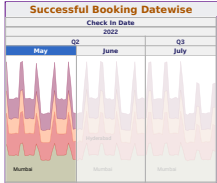
Total Successful Bookings

134.59K



Property by Key Metrics

| Property No. | Property Name | Revenue | Capacity | Successful Bookings | Occupancy | Cancelled Booking % |
|--------------|------------------|---------|----------|---------------------|-----------|---------------------|
| 10562 | Radisson Bay | 56,448 | 9,016 | 4,820 | 53.46% | 25.27% |
| 17562 | Radisson Blu | 51,938 | 7,636 | 3,424 | 44.84% | 25.46% |
| 10562 | Radisson City | 69,368 | 11,132 | 7,331 | 65.87% | 24.70% |
| 10562 | Radisson Exotica | 82,448 | 8,832 | 5,812 | 65.81% | 24.33% |
| 10561 | Radisson Grand | 50,338 | 6,716 | 4,431 | 65.78% | 25.51% |
| 17561 | Radisson Palace | 79,928 | 7,820 | 5,183 | 66.28% | 24.52% |
| 10561 | Radisson Season | 56,548 | 9,844 | 5,452 | 65.60% | 24.17% |
| 10561 | Radisson Blu | 72,968 | 10,764 | 5,736 | 53.29% | 24.69% |
| 10560 | Radisson City | 54,938 | 9,740 | 4,091 | 53.70% | 24.52% |
| 17560 | Radisson Exotica | 88,008 | 11,316 | 6,011 | 53.14% | 25.96% |
| 10560 | Radisson Grand | 61,038 | 10,028 | 6,630 | 66.13% | 24.02% |
| 10560 | Radisson Palace | 61,888 | 5,088 | 5,979 | 65.65% | 26.38% |
| 10559 | Radisson Exotica | 118,438 | 11,132 | 7,330 | 65.92% | 24.82% |
| 17559 | Radisson Grand | 54,008 | 9,032 | 5,542 | 66.10% | 24.63% |
| 10559 | Radisson Palace | 47,848 | 11,776 | 5,254 | 44.63% | 24.38% |
| 10559 | Radisson Season | 60,028 | 8,740 | 4,701 | 53.83% | 24.48% |



City

Delhi

Hyderabad

Mumbai

Day Type

Weekday

Weekend

Revenue

\$309.58M

\$560.27M

Booking Status

Cancelled

Checked Out

No Show

Revenue

\$1,708.77M

Category

Business

Luxury

Successful Bookings

24,221

42,455

18,688

32,618