

Meri Skill Sales Project Dashboard

Month

January

February

March

City

Atlanta

Dallas

Austin

Los Angeles

Boston

New York City

Total Sales

34.49M

Total Number of Products
Ordered

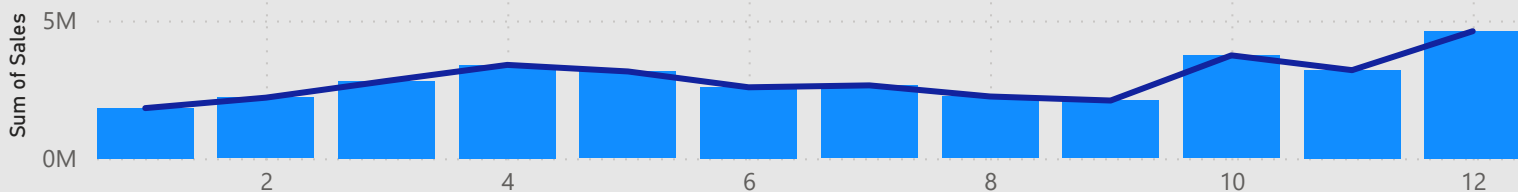
209K

Average Price of an item

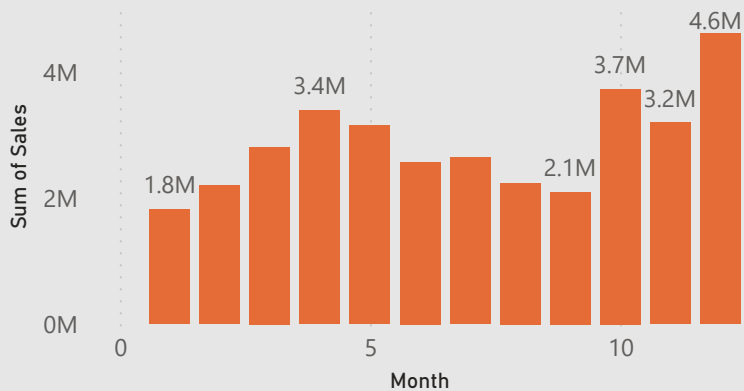
164.97

Sales Trend over the Month

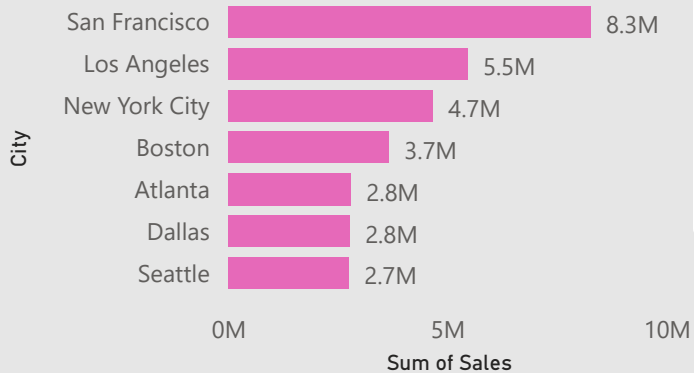
Sum of Sales Sum of Sales



Monthly Sales Chart



Total Sales by City



Product wise Sales and Quantity Order Chart

Product	Sum of Sales	Sum of Quantity Ordered
20in Monitor	4,54,148.71	4129
27in 4K Gaming Monitor	24,35,097.56	6244
27in FHD Monitor	11,32,424.50	7550
34in Ultrawide Monitor	23,55,558.01	6199
AA Batteries (4-pack)	1,06,118.40	27635
AAA Batteries (4-pack)	92,740.83	31017
Apple AirPods Headphones	23,49,150.00	15661
Bose SoundSport Headphones	13,45,565.43	13457
Flatscreen TV	14,45,700.00	4819
Google Phone	33,19,200.00	5532
iPhone	47,94,300.00	6849
LG Dryer	3,87,600.00	646
LG Washing Machine	3,99,600.00	666
Lightning Charging Cable	3,47,094.15	23217
Macbook Pro Laptop	80,37,600.00	4728
ThinkPad Laptop	41,29,958.70	4130
USB-C Charging Cable	2,86,501.25	23975
Vareebadd Phone	8,27,200.00	2068
Wired Headphones	2,46,478.43	20557
Total	3,44,92,035.97	209079