

# HR ANALYTICS DASHBOARD

Educatio.. All

Employee Count

1,470

Attrition Count

237

Attrition Rate

16.12%

Active Employees

1,233

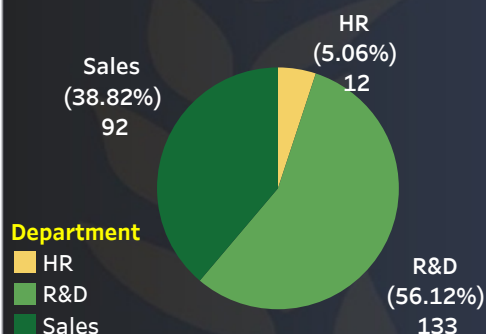
Avg. Age

37

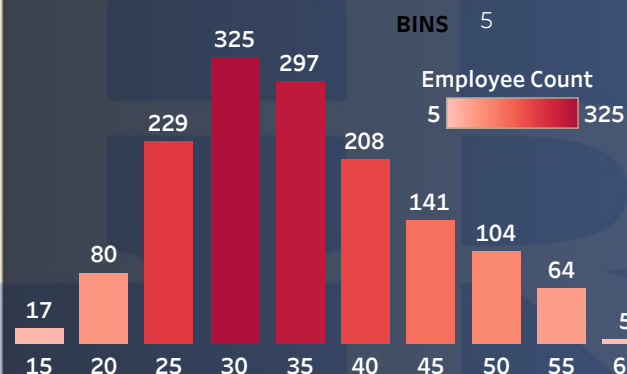
Attrition by Gender

Fema.. 87  
Male 150

## Department Wise Attrition



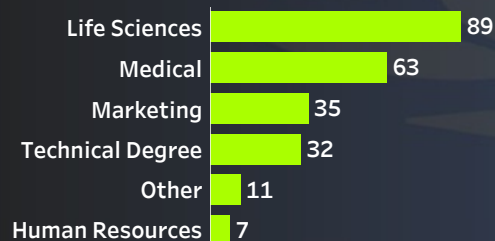
## No. of Employee By Age Group



## Job Satisfaction Rating

Job Role	Job Satisfaction				Grand..
	1	2	3	4	
Healthcare Repre..	26	19	43	43	131
Human Resources	10	16	13	13	52
Laboratory Techni..	56	48	75	80	259
Manager	21	21	27	33	102
Manufacturing Di..	26	32	49	38	145
Research Director	15	16	27	22	80
Research Scientist	54	53	90	95	292
Sales Executive	69	54	91	112	326
Sales Representat..	12	21	27	23	83
Grand Total	289	280	442	459	1,470

## Education Field Wise Attrition



## Attrition Rate by Gender For Different Age Group

Gender Female Male

