



Sales Performance Dashboard

456K

Total Revenue

2514

Total Quantity

456

Avg Revenue Per Sale

1000

Total Customers

Year

All

Month Name

All

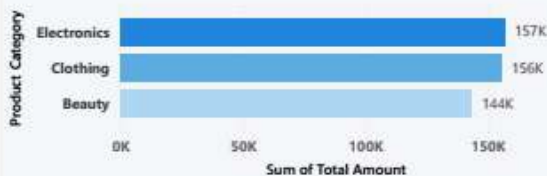
Age Group

All

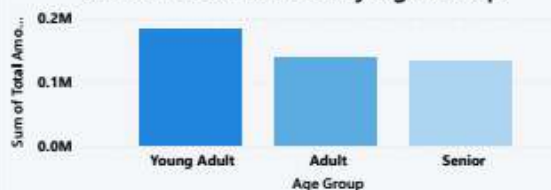
Product Category

All


Sum of Total Amount by Product Category



Sum of Total Amount by Age Group



Sum of Total Amount by Month Name



Sum of Total Amount by Revenue Category

