

# Olist Store Analysis

Main Dashboard

Orders Dashboard

Sales Dashboard

99441  
Customers

3095  
Sellers

112.65K  
Orders

12  
Average shipping days

625  
Cancelled order

Year

All

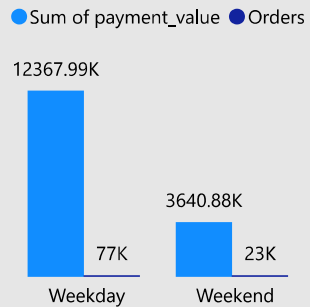
Month

All

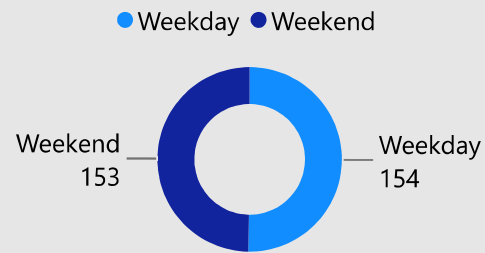
payment\_type

All

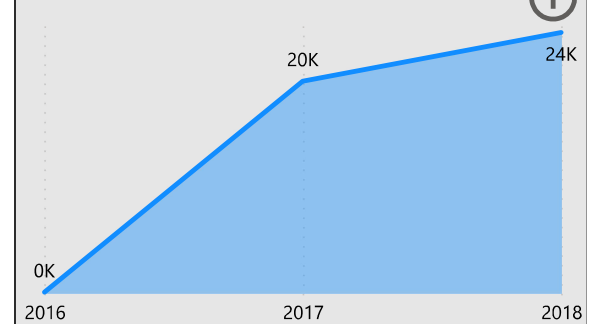
Orders: Weekdays Vs Weekend



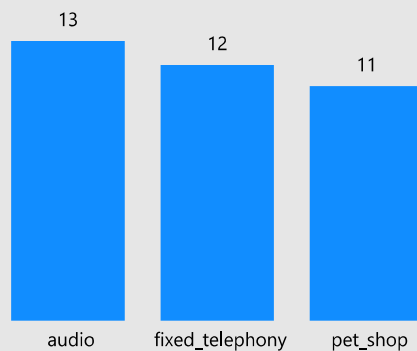
Avg payment value: Weekdays Vs Weekend



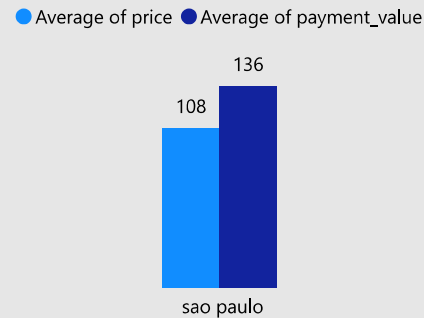
Credit card review score 5



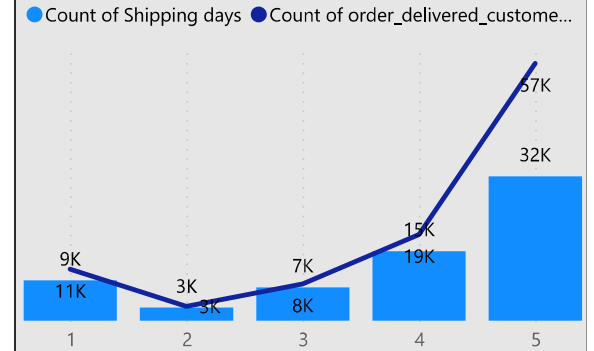
Average delivery days



Average payment\_value of Sao Paulo city



Average shipping days Vs review score





# Olist Orders Analysis

Main Dashboard

Orders Dashboard

Sales Dashboard

Orders View

112.65K

Orders

27

State

4119

City

65,763K

Total Revenue

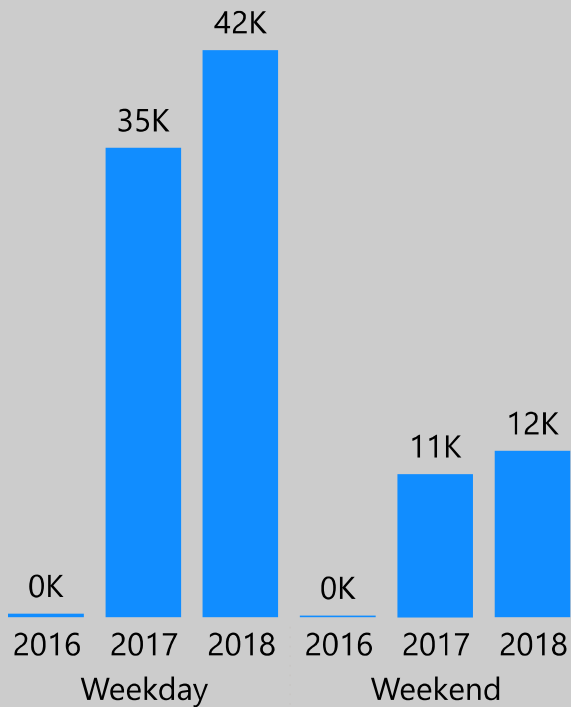
Year

All


Month

All

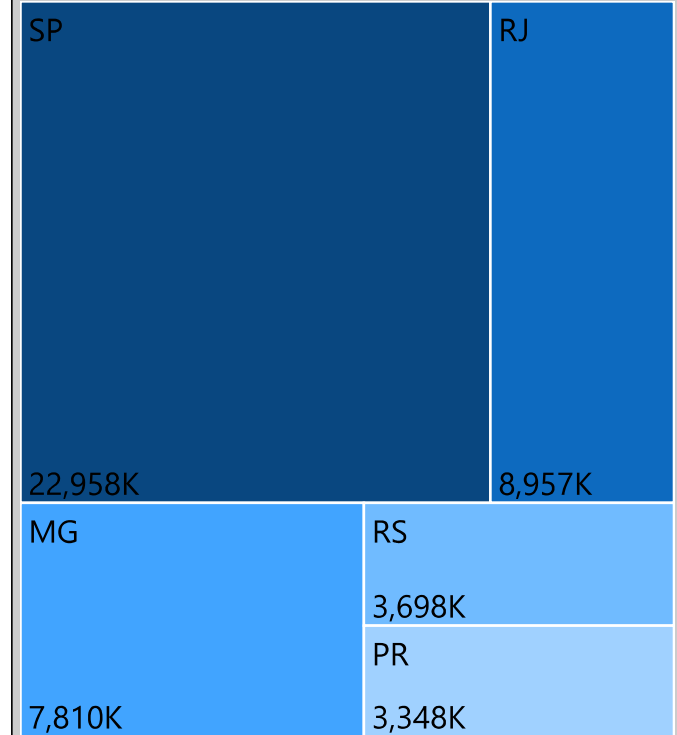
Year wise orders of weekdays Vs weekend



Year wise total cost & revenue



Total revenue by state





# Olist Sales Analysis

Main Dashboard

Orders Dashboard

Sales Dashboard

Sales View

32.33K

Product

49.92M

Profit

5

Payment type

Year

All

Month

All

seller\_st...

All



Map and filled map visuals aren't enabled for your org.  
Contact your tenant admin to fix this. [See details](#)

Top 5 products

bed\_bath\_table 11K

health\_beauty 10K

sports\_leisure 9K

furniture\_decor 8K

computers\_accesso... 8K

Freight Vs Price by Year

● Count of freight\_value ● Count of price

