

Credit Card Transaction Report

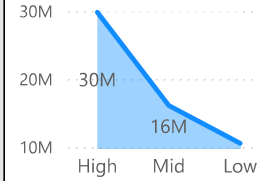
Revenue
57M

Total Interest
7.98M

Trans amount
46M

Count
667K

Revenue by Salary



week_start_date

All

Low Mid High

Q4

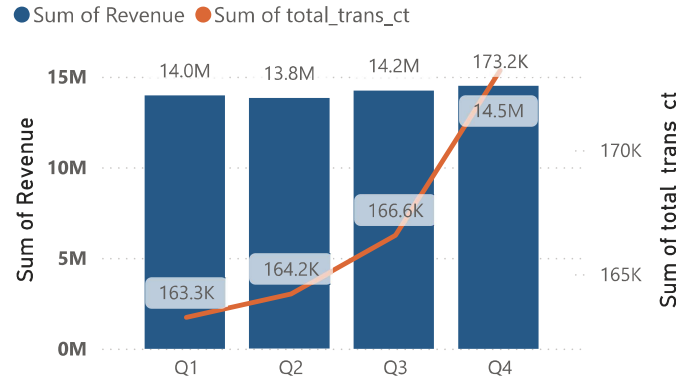
Q3

Q2

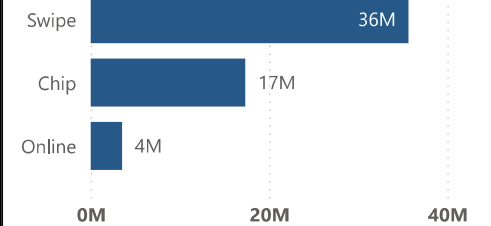
Q1

card_category	Sum of Revenue	Sum of total_trans_amt	Sum of interest_earned
Blue	47188612	37840749	66,14,172.62
Gold	2533682	2091362	3,84,755.16
Platinum	1135608	953314	1,61,629.05
Silver	5659109	4647596	8,21,922.98
Total	56517011	45533021	79,82,479.81

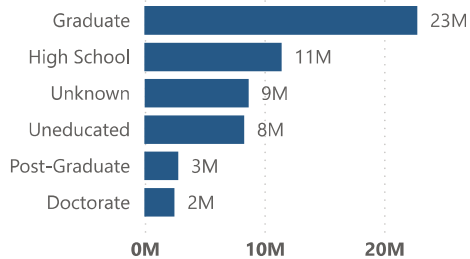
QTR Revenue and Total trans count



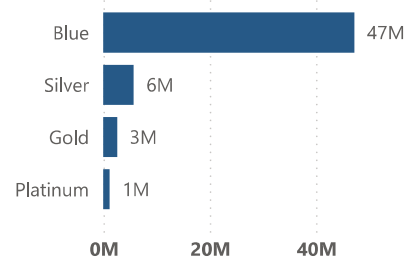
Usage of Card



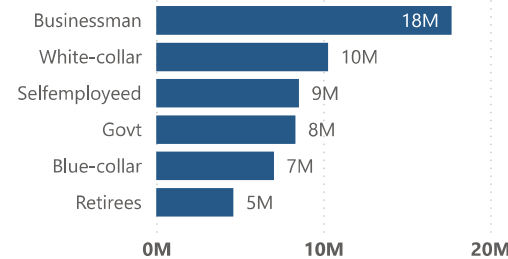
Revenue by Education



Revenue by Card type



Revenue by Job



Revenue by Expenditure type

