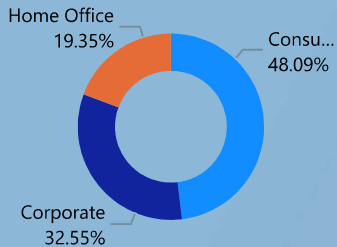
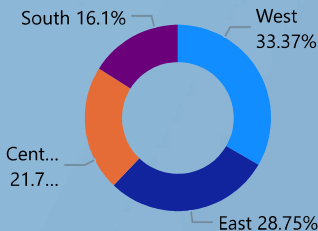


# Super Store Sales Dashboard

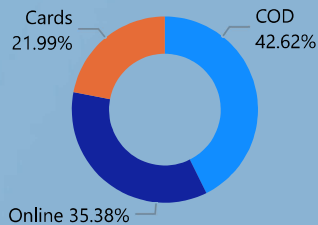
## Total Sales by Segment



## Total Sales by Region



## Total Sales by Payment



Sales  
**1.57M**

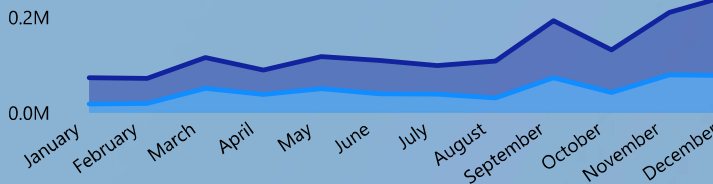
Quantity  
**22K**

Profit  
**175K**

Avg Del day  
**4**

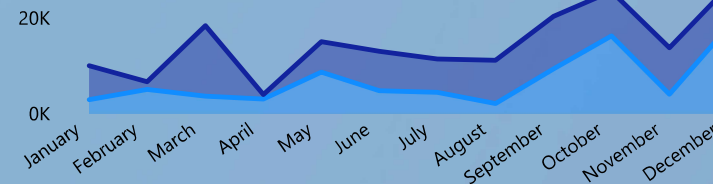
## Monthly sales YoY

Year ● 2019 ● 2020



## Monthly profit YoY

Year ● 2019 ● 2020



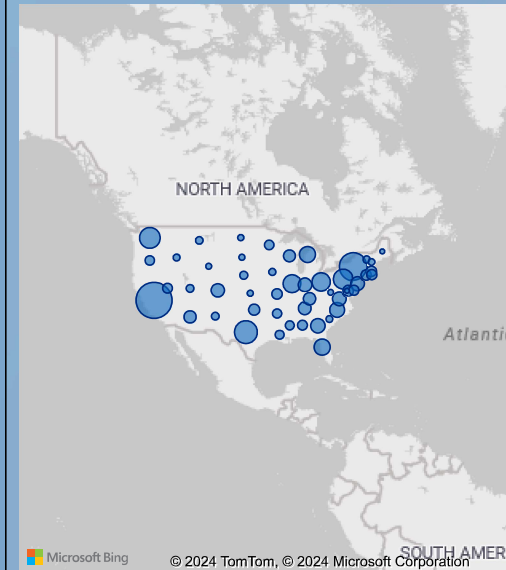
West

South

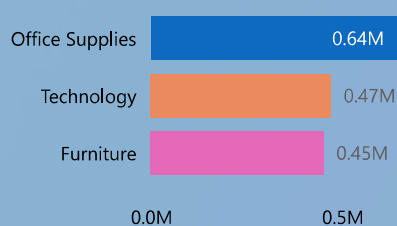
East

Central


## Total sales and profit by state



## Sales by Category



## Sales by Sub-Category



## Sales by Ship Mode

