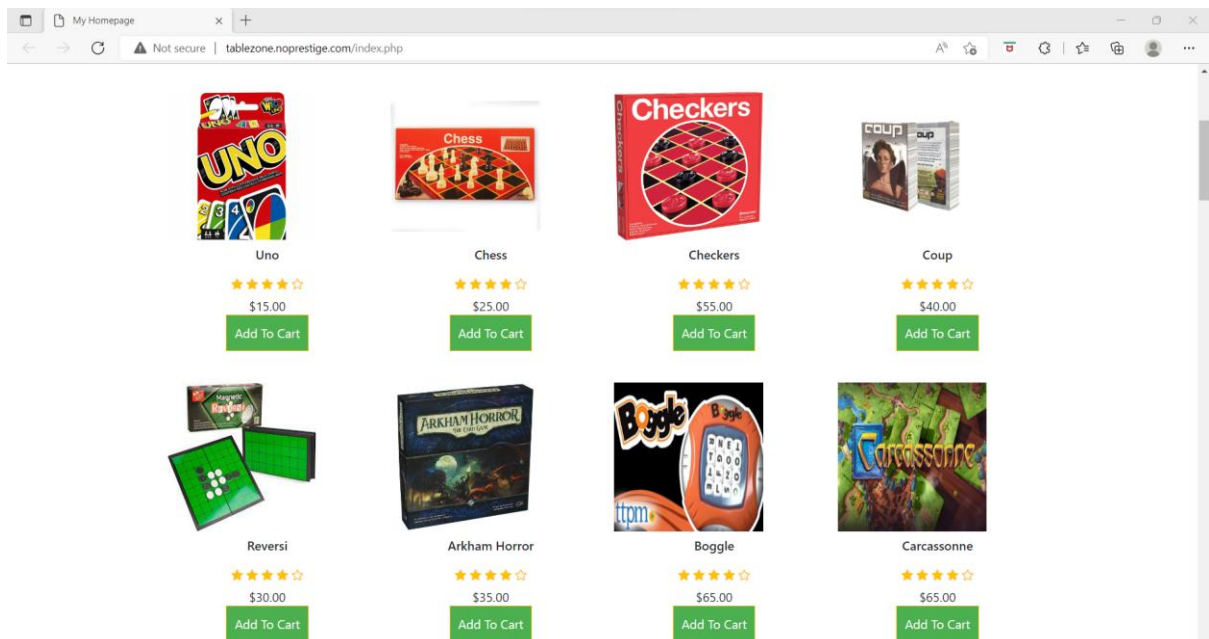
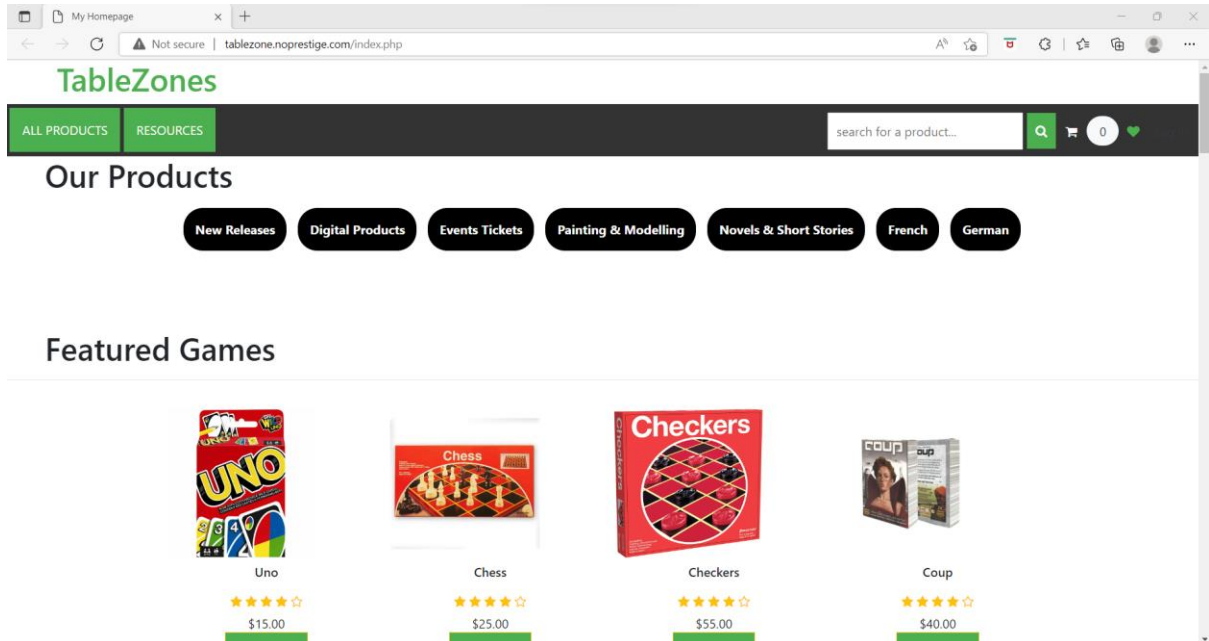


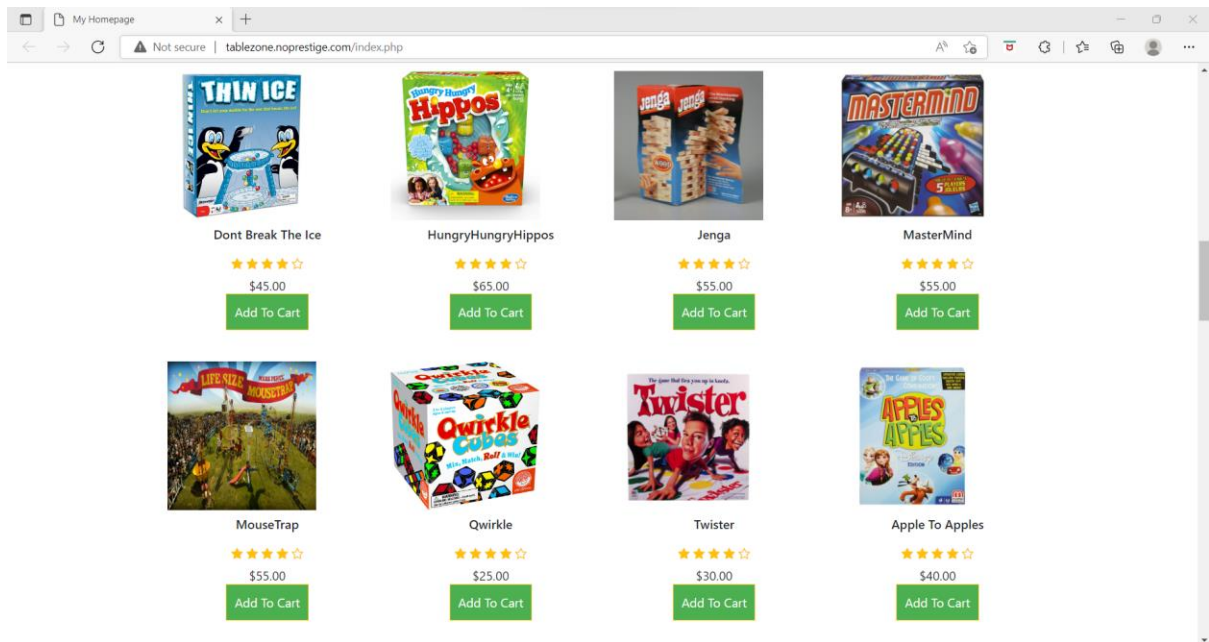
Tutorial

For a new/old customer

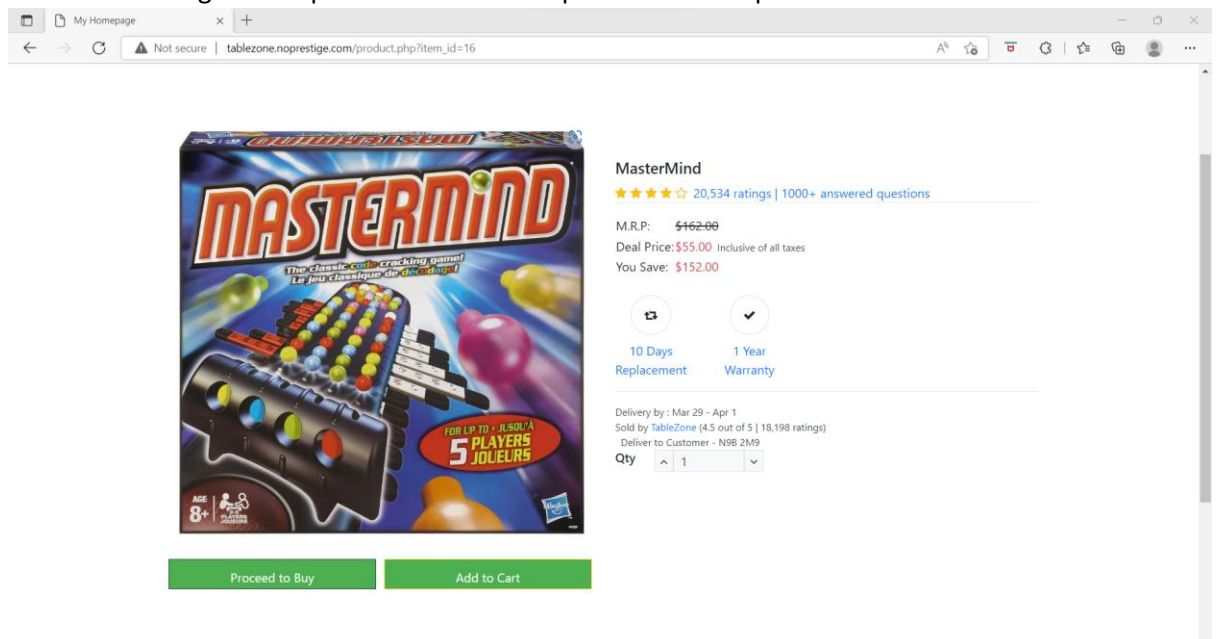
⇒ This is the main page of the website. If anyone clicks the link
<http://tablezone.noprestige.com/index.php>

This main page will show up





⇒ Click on the image of the product to see description about the product.

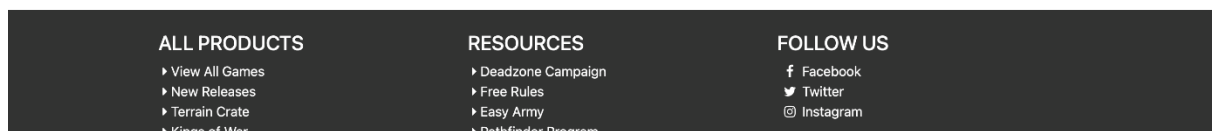
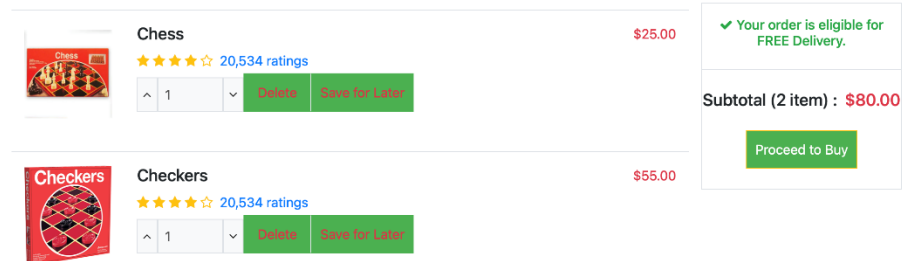


⇒ Products added to cart

TableZones



Shopping Cart



⇒ When user clicks proceed to buy

Table Zone

The 'Sign In' form is a light grey box. It has a title 'Sign In' at the top. Below the title are two input fields: '*Username' with the placeholder 'Enter username' and '*Password' with the placeholder 'Enter Password'. At the bottom of the form are two buttons: 'Login' and 'Cancel'. Below the form, there is a link: 'New to TableZone ? [Create an Account](#)'.

⇒ If he/she is a new user, then they need to create a new account

Table Zone

User Registration

*First Name

Enter Name

*Last Name

Enter Name

*E-mail

Enter E-mail

*Username

Enter username

*Password

Enter Password

Login

Cancel

Already have an account ? [Log In](#)

⇒ If user is already registered than just sign in and proceed for payment

TableZones

ALL PRODUCTS

RESOURCES

Payment Details

Card Number

CARD NUMBER

Card Holder Name

CARD HOLDER NAME

Date

Day

Year

CVV

CVV NUMBER

☐ I Agree to the Terms of use

CONFIRM AND PAY

⇒ After entering details, when user clicks CONFIRM AND PAY







Your order has been placed...

For admin

⇒ When anyone opens admin site

TableZone admin page - Product Listing

[Home](#)
[Admin home](#)
[Products](#)
[Add Product](#)
[User Management](#)

image	name	price	register
	Uno	\$15.00	2020-03-28 11:08:57
	Chess	\$25.00	2020-03-28 11:08:57
	Checkers	\$55.00	2020-03-28 11:08:57
	Coup	\$40.00	2020-03-28 11:08:57
	Reversi	\$30.00	2020-03-28 11:08:57
	Arkham Horror	\$35.00	2020-03-28 11:08:57

⇒ For editing specific product details

TableZone admin page - Product Details: Uno

Home Admin home Products Add Product User Management		Name: Uno Price: \$15.00 Register: 2020-03-28 11:08:57 Edit Product Remove Product
--	---	--

TableZone admin page - Edit Product

Home Admin home Products Add Product User Management	<table><tr><td>Name:</td><td><input type="text" value="Uno"/></td></tr><tr><td>Price:</td><td><input type="text" value="15"/></td></tr><tr><td>Image Filepath:</td><td><input type="text" value="/img/uno.jpg"/></td></tr><tr><td colspan="2"><input type="button" value="Update"/> <input type="button" value="Back"/></td></tr></table>	Name:	<input type="text" value="Uno"/>	Price:	<input type="text" value="15"/>	Image Filepath:	<input type="text" value="/img/uno.jpg"/>	<input type="button" value="Update"/> <input type="button" value="Back"/>	
Name:	<input type="text" value="Uno"/>								
Price:	<input type="text" value="15"/>								
Image Filepath:	<input type="text" value="/img/uno.jpg"/>								
<input type="button" value="Update"/> <input type="button" value="Back"/>									

TableZone admin page - User Management

[Home](#)
[Admin home](#)
[Products](#)
[Add Product](#)
[User Management](#)

username	type	name	email
Scarlet	Customer	Perry, Timothy	dukeperry@gmail.com

TableZone admin page - Edit User

[Home](#)
[Admin home](#)
[Products](#)
[Add Product](#)
[User Management](#)

username:	<input type="text" value="Scarlet"/>
Type:	<input type="text" value="Customer"/>
First Name:	<input type="text" value="Timothy"/>
Last Name:	<input type="text" value="Perry"/>
Email:	<input type="text" value="dukeperry@gmail.com"/>
<input type="button" value="Update"/> <input type="button" value="Back"/>	