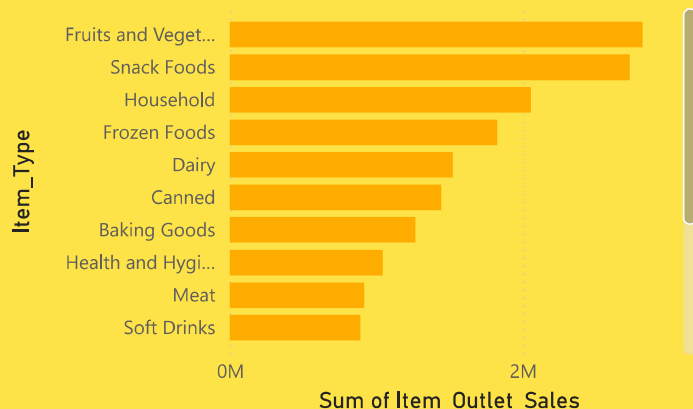


blinkit

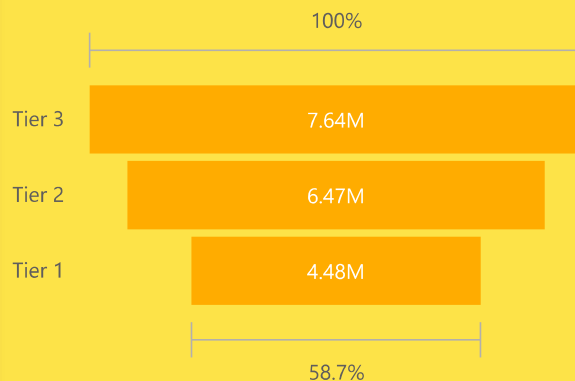
By - Bhawana Singh

Outlet_Type	Outlet_Establishment_Year	Item_Type	Item_MRP	Item_Visibility	Item_Outlet_Sales	Outlet_Size
Supermarket Type2	928	928	131,477.77	56.62	1,851,822.83	Medium
Supermarket Type3	935	935	130,714.67	54.80	3,453,926.05	Medium
Grocery Store	1083	1083	151,939.15	113.57	368,034.27	Small
Supermarket Type1	5577	5577	787,549.89	338.65	12,917,342.26	High
Total	8523	8523	1,201,681.48	563.64	18,591,125.41	High

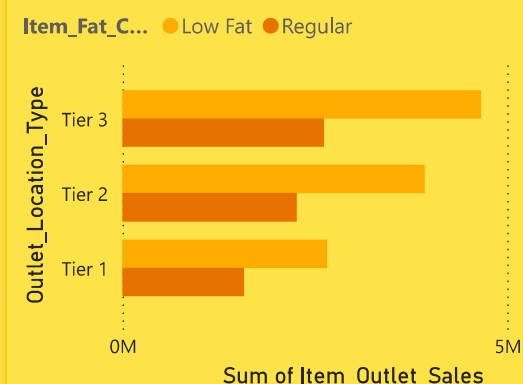
Sum of Item_Outlet_Sales by Item_Type



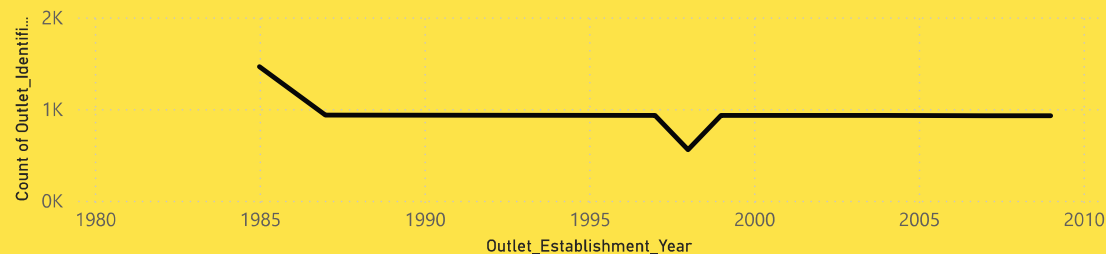
Sum of Item_Outlet_Sales and Count of Outlet_Type by Outlet_Location_Type



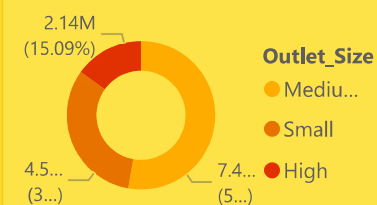
Sum of Item_Outlet_Sales by Outlet_Location_Type and Item_Fat_Content



Count of Outlet_Identifier by Outlet_Establishment_Year



Sum of Item_Outlet_Sales by Outlet_Size



Sum of Item_Outlet_Sales by Item_Fat_Content

