



SPRINT PLANNING INFOGRAPHIC

Streamlining Agile Project Management



CONTENTS



01 Introduction

02 Methodology

03 Planning Guide

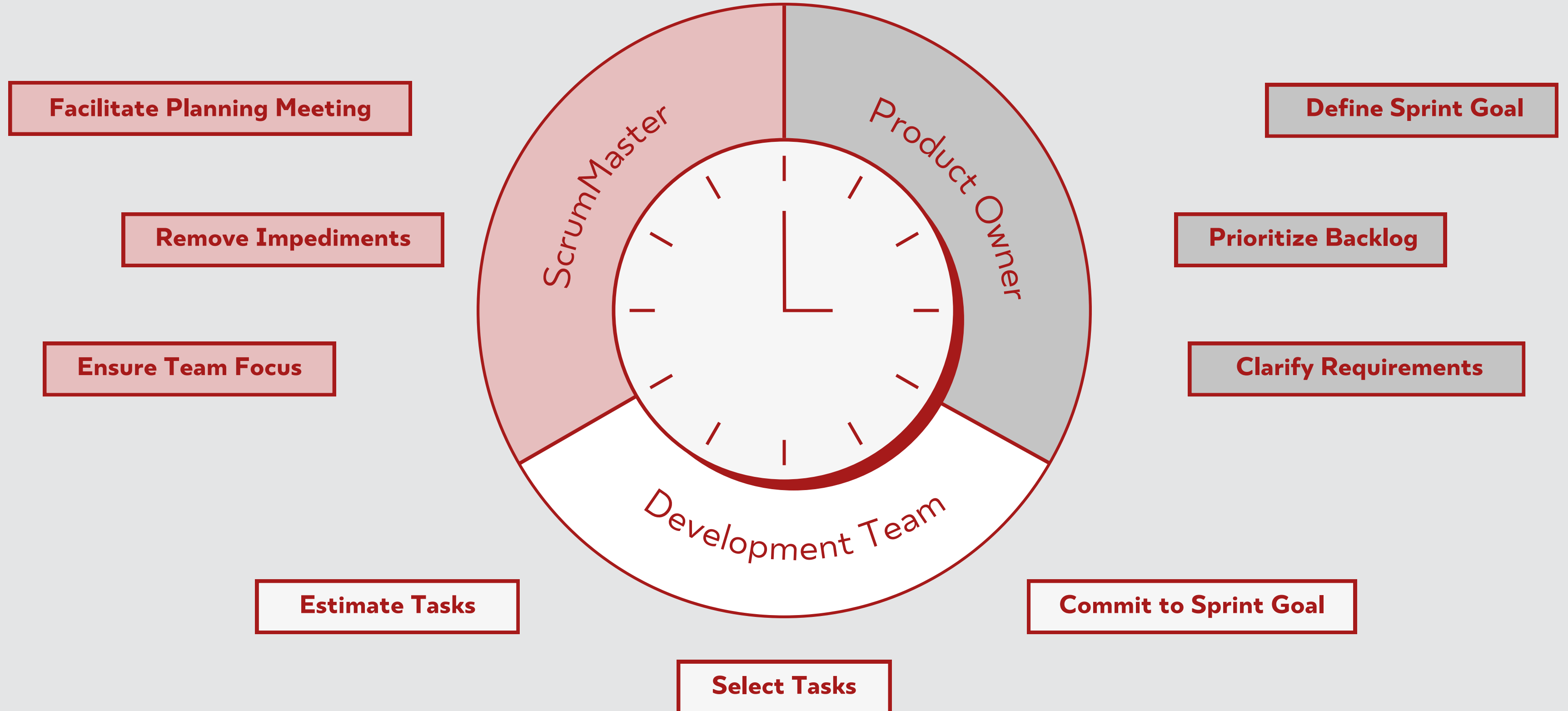
04 Conclusion

INTRODUCTION

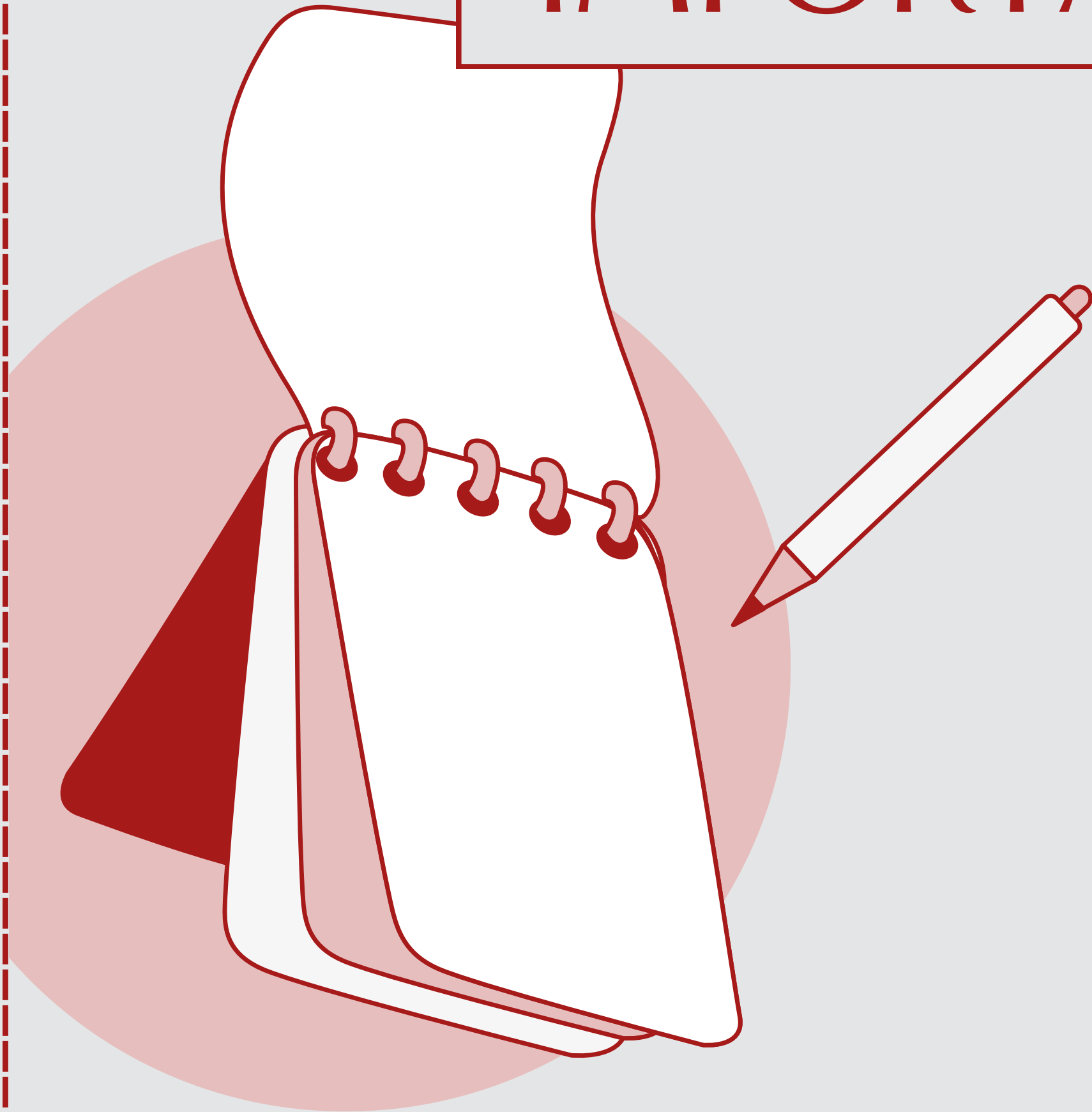
01



SPRINT PLANNING



IMPORTANT QUOTE



Lorem ipsum dolor sit amet,
consectetur adipiscing elit, sed
do eiusmod tempor incididunt ut
labore et dolore magna aliqua ut
enim ad minim veniam.

A STEP-BY-STEP GUIDE

STEP 2

Refine Backlog

Lorem ipsum dolor sit amet,
consectetur adipiscing elit sed
do eiusmod tempor incididunt.

STEP 3

Estimate Tasks

Lorem ipsum dolor sit amet,
consectetur adipiscing elit sed
do eiusmod tempor incididunt.

STEP 4

Create Sprint Backlog

Lorem ipsum dolor sit amet,
consectetur adipiscing elit sed
do eiusmod tempor incididunt.

STEP 1


Set Sprint Goal

Lorem ipsum dolor sit amet,
consectetur adipiscing elit sed
do eiusmod tempor incididunt.

STEP 5

Plan Capacity

Lorem ipsum dolor sit amet,
consectetur adipiscing elit sed
do eiusmod tempor incididunt.



SPRINT PLANNING

Planning Meeting



Lorem ipsum dolor sit
amet, consectetur
adipiscing elit sed do
eiusmod tempor incididunt.

Development & Testing



Lorem ipsum dolor sit
amet, consectetur
adipiscing elit sed do
eiusmod tempor incididunt.

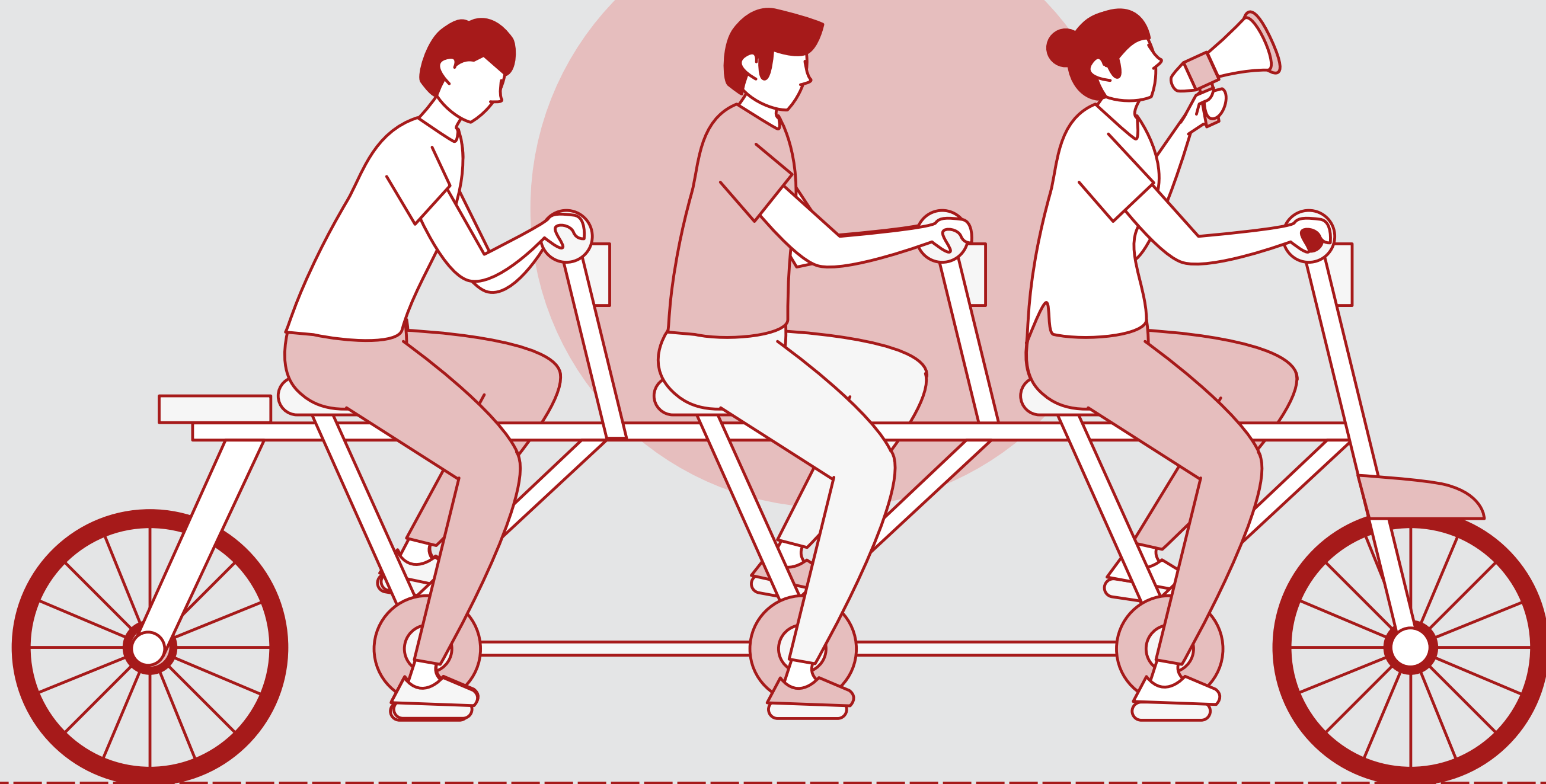
Review & Retrospective




Lorem ipsum dolor sit
amet, consectetur
adipiscing elit sed do
eiusmod tempor incididunt.

METHODOLOGY

02





PLANNING CHECKLIST

PHASE 1

PHASE 2

PHASE 3

PHASE 4

Define Sprint Goal



Select Backlog Items



Estimate Tasks



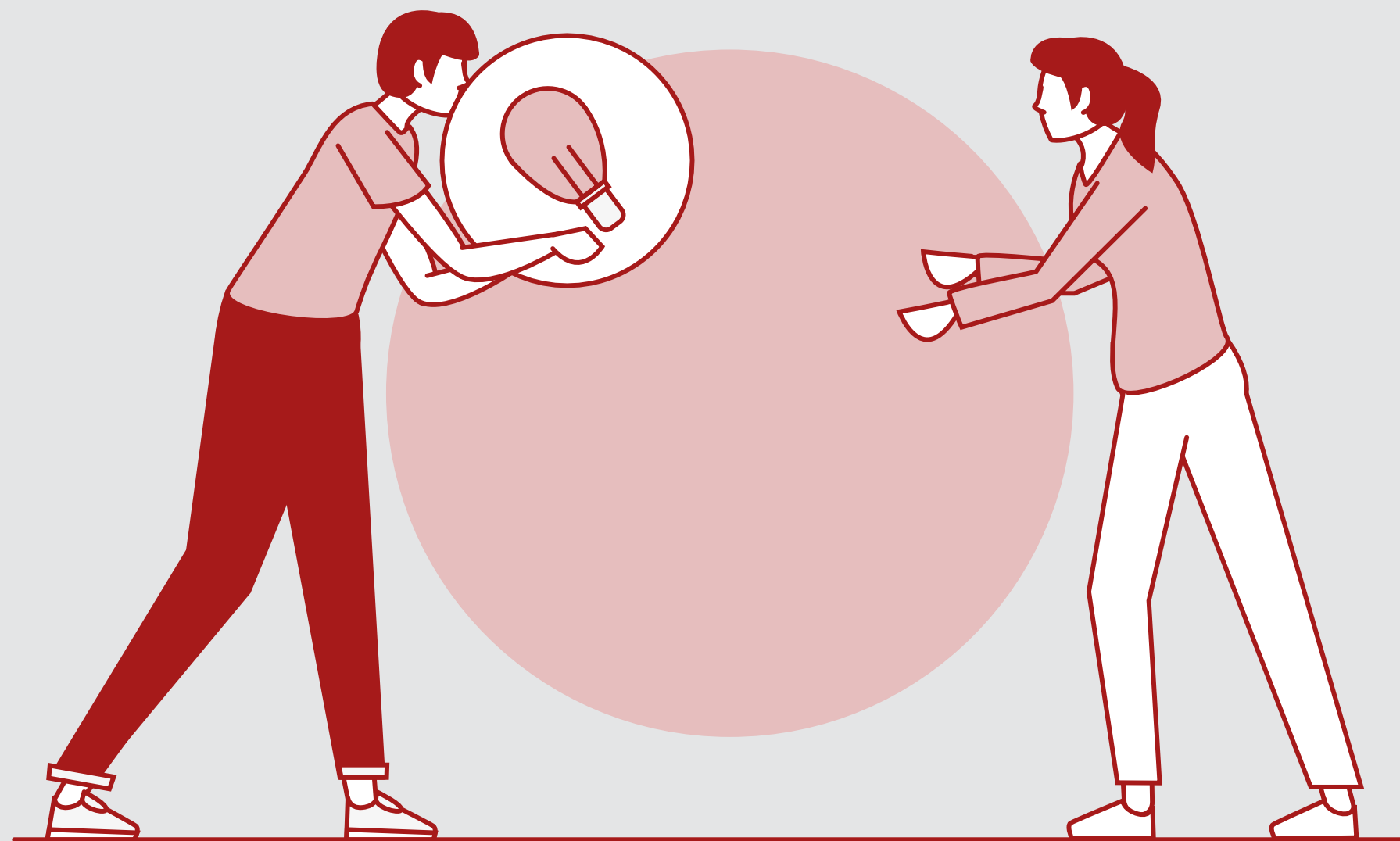
Plan Capacity



Assign Tasks



YOUR TITLE GOES HERE



01

Write a main idea here

Lorem ipsum dolor sit amet,
consectetur adipiscing elit

02

Write a main idea here

Lorem ipsum dolor sit amet,
consectetur adipiscing elit

03

Write a main idea here

Lorem ipsum dolor sit amet,
consectetur adipiscing elit

04

Write a main idea here

Lorem ipsum dolor sit amet,
consectetur adipiscing elit

SPRINT PLANNING

PHASE 01

Main idea 01

Lorem ipsum dolor sit
amet, consectetur
adipiscing elit sed do
eiusmod tempor incidunt.



PHASE 02

Main idea 02

Lorem ipsum dolor sit
amet, consectetur
adipiscing elit sed do
eiusmod tempor incidunt.



PHASE 03

Main idea 03

Lorem ipsum dolor sit
amet, consectetur
adipiscing elit sed do
eiusmod tempor incidunt.



PHASE 04

Main idea 04

Lorem ipsum dolor sit
amet, consectetur
adipiscing elit sed do
eiusmod tempor incidunt.



SPRINT PLANNING



Setting the Sprint Goal

Lorem ipsum dolor sit amet,
consectetur adipiscing elit.



Capacity Planning

Lorem ipsum dolor sit amet,
consectetur adipiscing elit.



Task Estimation

Lorem ipsum dolor sit amet,
consectetur adipiscing elit.



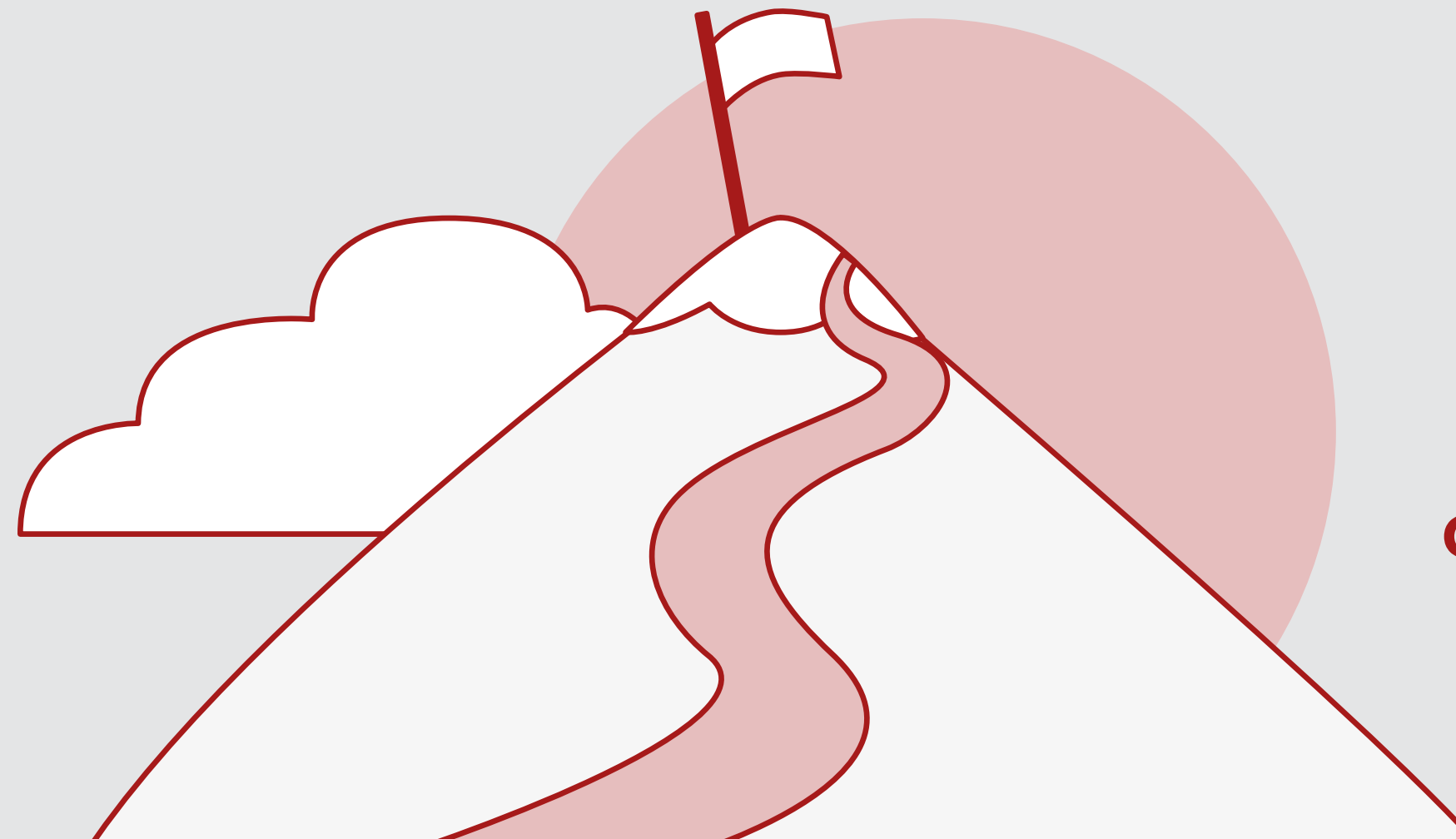
Backlog Refinement

Lorem ipsum dolor sit amet,
consectetur adipiscing elit.




Creating the Sprint Backlog

Lorem ipsum dolor sit amet,
consectetur adipiscing elit.



PLANNING GUIDE

03



YOUR TITLE GOES HERE



Lorem ipsum dolor sit amet, consectetur adipiscing elit, sed do eiusmod tempor incididunt ut labore et dolore magna aliqua.

Week 1




Lorem ipsum dolor sit amet, consectetur adipiscing elit, sed do eiusmod tempor incididunt ut labore et dolore magna aliqua.

Week 2

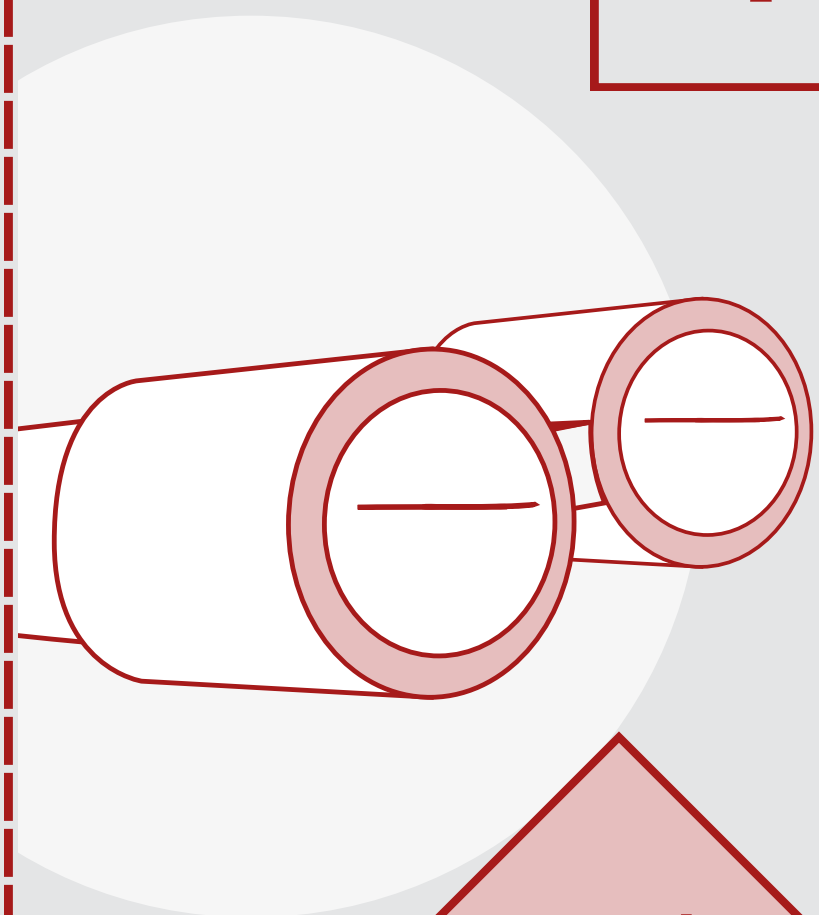


Lorem ipsum dolor sit amet, consectetur adipiscing elit, sed do eiusmod tempor incididunt ut labore et dolore magna aliqua.

Week 3



YOUR TITLE GOES HERE



2%

Year 1

Lorem ipsum dolor sit amet,
consectetur adipiscing elit.

5%

Year 2

Lorem ipsum dolor sit amet,
consectetur adipiscing elit.

10%

Year 3

Lorem ipsum dolor sit amet,
consectetur adipiscing elit.


14%

Year 4

Lorem ipsum dolor sit amet,
consectetur adipiscing elit.

SPRINT

PLANNING



Facilitate
Planning
Meeting

Coach the
Team

Remove
Impediments

Ensure Team
Focus

ScrumMaster

Define
Sprint Goal

Prioritize
Backlog

Estimate
Tasks

Select
Tasks

Clarify
Requirements

Accept
Deliverables


Commit to
Sprint Goal

Collaborate
on Execution

Product Owner

Development Team

A STEP-BY-STEP GUIDE



Corporate Strategy



Lorem ipsum dolor sit amet,
consectetur adipiscing elit.



Business Strategy



Lorem ipsum dolor sit amet,
consectetur adipiscing elit.

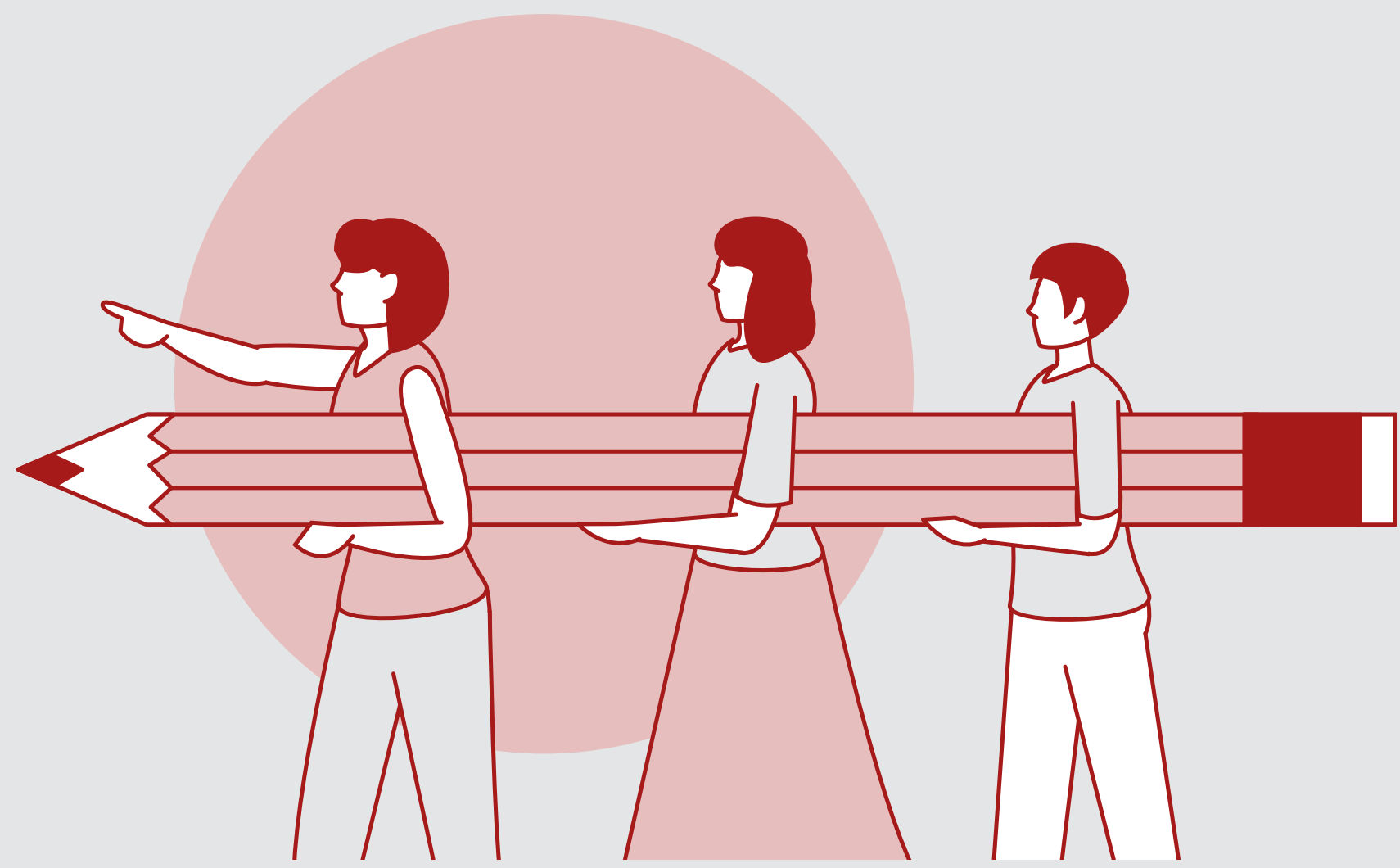
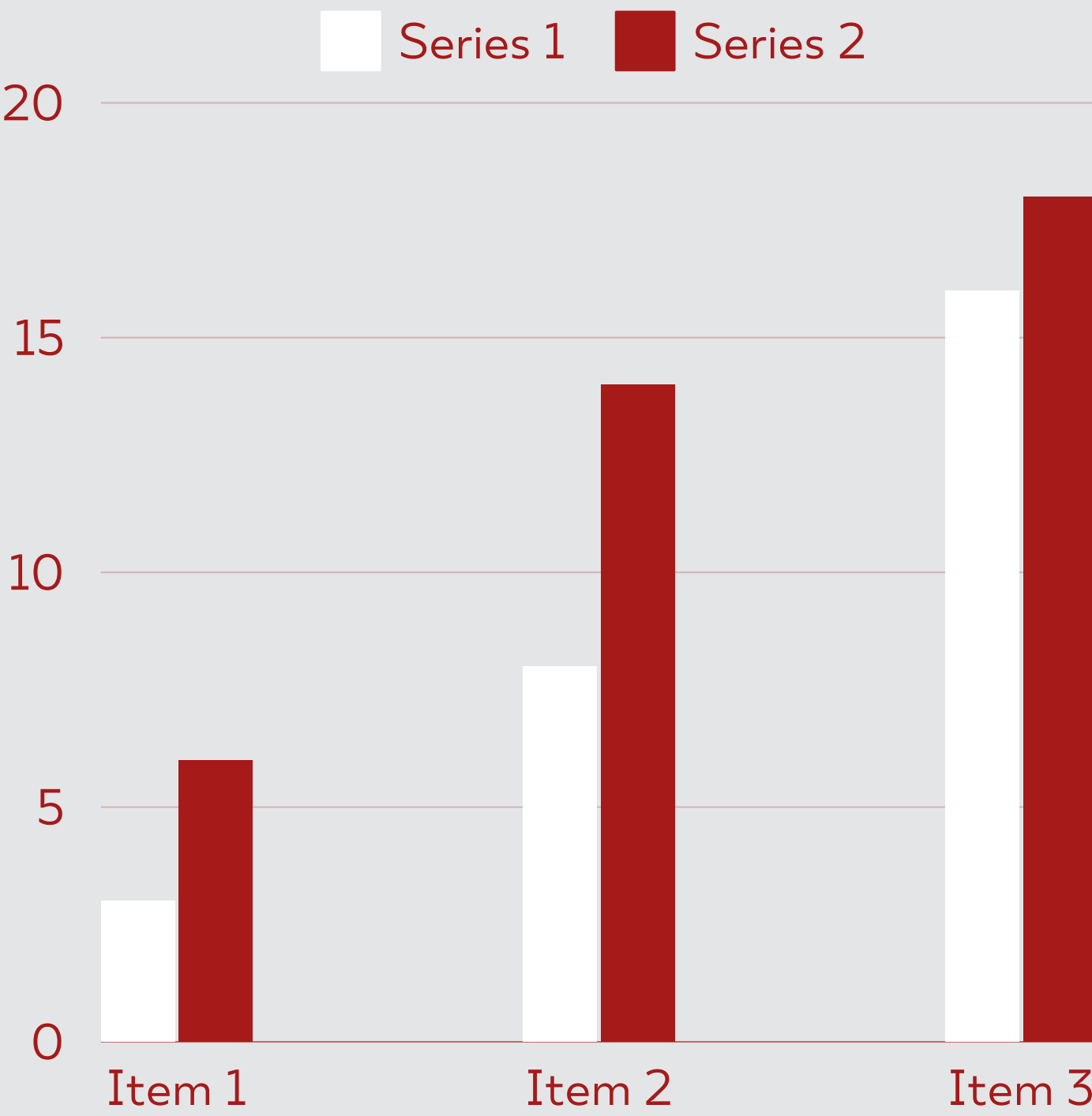


Functional Strategy



Lorem ipsum dolor sit amet,
consectetur adipiscing elit.

YOUR TITLE GOES HERE




Series 1
Lorem ipsum dolor sit amet,
consectetur adipiscing elit.


Series 2
Lorem ipsum dolor sit amet,
consectetur adipiscing elit.

SPRINT


PLANNING



CONTACT US




123-456-7890



hello@reallygreatsite.com



@reallygreatsite



reallygreatsite.com

RESOURCE PAGE

Use these design resources in your Canva Presentation.

FONTS

This presentation template uses the following free fonts:

Titles :

Monterchi

Headers :


TT Smalls

Body Copy :


TT Smalls

You can find these fonts online too.


COLORS



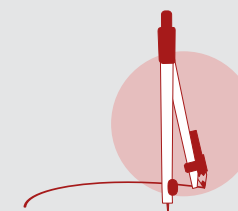



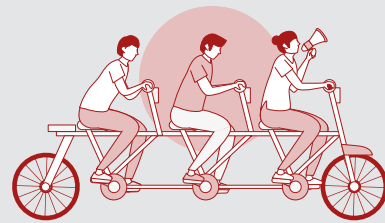


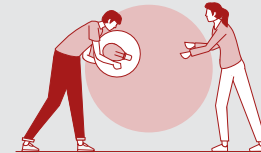
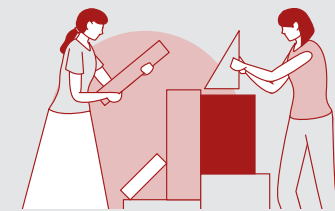
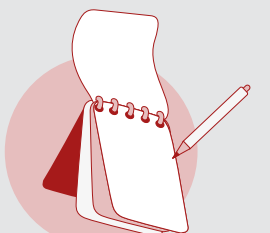

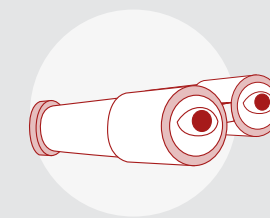
#F6F6F6



#E4E5E6



#A61A1A



CREDITS

This presentation template is free for everyone to use thanks to the following:



for the presentation template

Pexels & Pixabay

for the photos