

## Credit Card Transaction Report

Week\_Start\_Date

All

AgeGroup

All

M

F

Revenue

55M

Amount

45M

Interest

8M

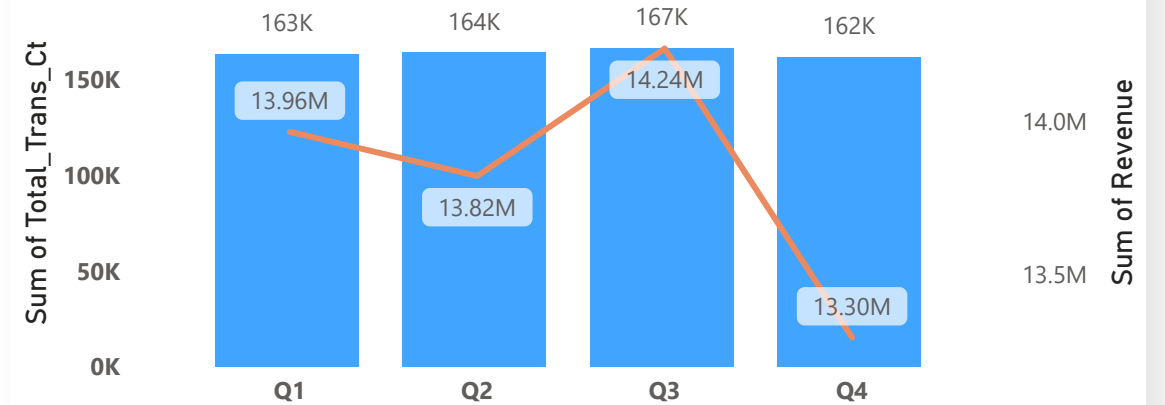
Client

10.11K

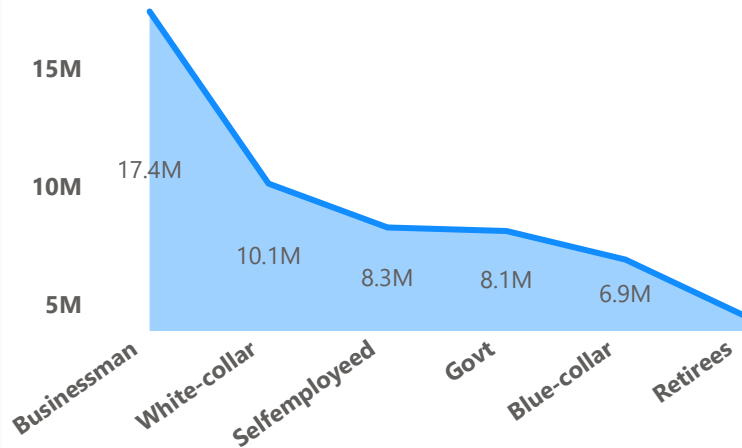
Card_Category	Sum of Revenue	Sum of Total_Trans_Amt	Sum of Interest_Earned
Blue	46139398	36957875	6495888
Gold	2454072	2024078	373784
Platinum	1135608	953314	161629
Silver	5586332	4586746	812081
Total	55315410	44522013	7843382

### Qut Revenue and Totl Transaction

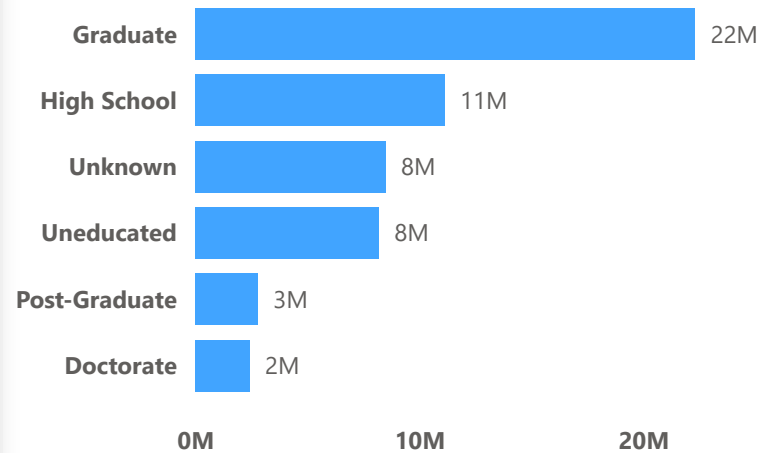
Sum of Total\_Trans\_Ct Sum of Revenue



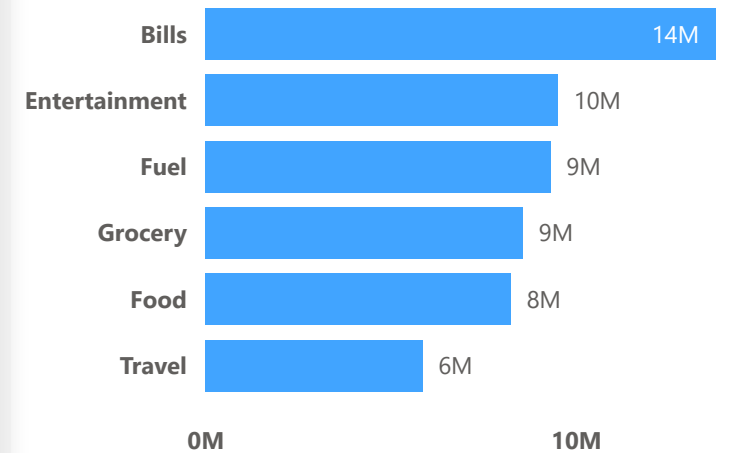
### Revenue by Customer Job



### Revenue by Education



### Revenue by Expenditure



# Customer Card Transaction Report

AgeGroup

All

Week\_Start\_Date

All

M

F

Revenue

55M

Amount

45M

Income

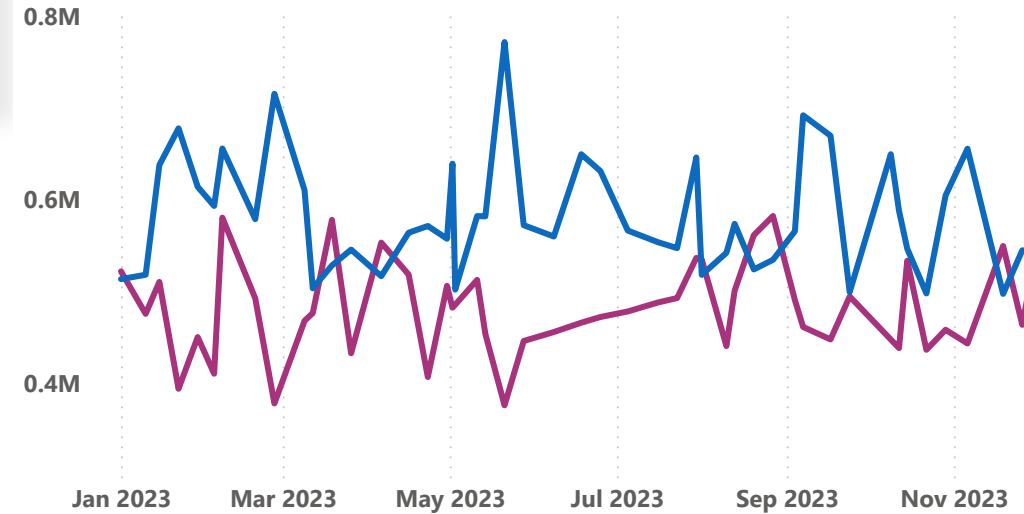
576M

Satisfaction Score

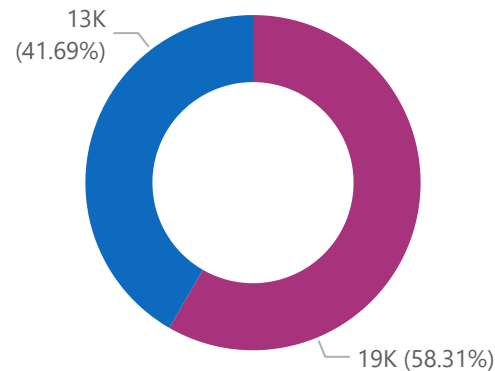
32K

Customer_Job	Sum of Revenue	Sum of Total_Trans_Amt	Sum of Income	%GT Sum of Cust_Satisfaction_Score
Businessman	17387832	14285412	186959919	19.04%
White-collar	10114656	8221742	103930055	14.81%
Govt	8111701	6507875	88773989	15.23%
Selfemployed	8261758	6395026	75313288	25.69%
Blue-collar	6904279	5488838	72262158	15.52%
Retirees	4535184	3623120	48675030	9.70%
Total	55315410	44522013	575914439	100.00%

Revenue by Week



Customer Satisfaction By Gender



Revenue by Age Group

