

# BANK LOAN REPORT | SUMMARY



## SUMMARY

OVERVIEW

DETAILS

State

All

Grade

All

Purpose

All

Total Loan Applications

38.6K

MTD

4.3K

MOM

6.9%

Total Funded Amount

\$435.8M

MTD

\$54.0M

MOM

13.0%

Total Received Amount

\$473.1M

MTD

\$58.1M

MOM

15.8%

Average Interest Rate

12.0%

MTD

12.4%

MOM

3.5%

Average DTI

13.3%

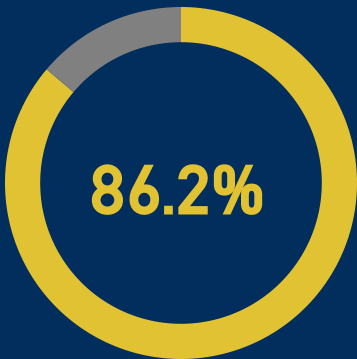
MTD

13.7%

MOM

2.7%

## GOOD LOAN ISSUED



Good Loan Applications

33.2K

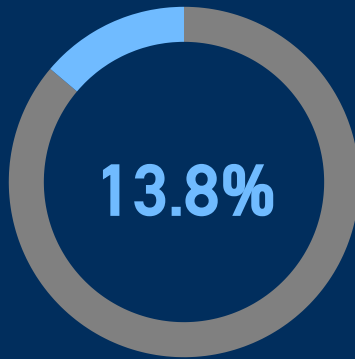
Good Loan Funded Amount

\$370.2M

Good Loan Received Amount

\$435.8M

## BAD LOAN ISSUED



Bad Loan Applications

5.3K

Bad Loan Funded Amount

\$65.5M

Bad Loan Received Amount

\$37.3M

## LOAN STATUS

Loan Status	Total Loan Applications	Total Funded Amount	Total Amount Received	MTD Funded Amount	MTD Total Amount Received	Avg Interest Rate	Avg DTI
Current	1098	\$1,88,66,500	\$2,41,99,914	\$39,46,625	\$49,34,318	15.10%	14.72%
Charged Off	5333	\$6,55,32,225	\$3,72,84,763	\$87,32,775	\$53,24,211	13.88%	14.00%
Fully Paid	32145	\$35,13,58,350	\$41,15,86,256	\$4,13,02,025	\$4,78,15,851	11.64%	13.17%
Grand Total	38576	\$43,57,57,075	\$47,30,70,933	\$5,39,81,425	\$5,80,74,380	12.05%	13.33%

# BANK LOAN REPORT | OVERVIEW



SUMMARY

OVERVIEW

DETAILS

Select Measure

Total Loan Applicat... ▾

State

All ▾

Grade

All ▾

Good VS Bad Loan

All ▾

Total Loan Applications

38.6K

MTD

MOM

4.3K

6.9%

Total Funded Amount

\$435.8M

MTD

MOM

\$54.0M

13.0%

Total Received Amount

\$473.1M

MTD

MOM

\$58.1M

15.8%

Average Interest Rate

12.0%

MTD

MOM

12.4%

3.5%

Average DTI

13.3%

MTD

MOM

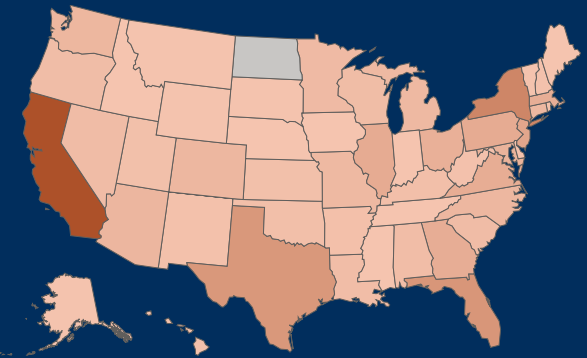
13.7%

2.7%

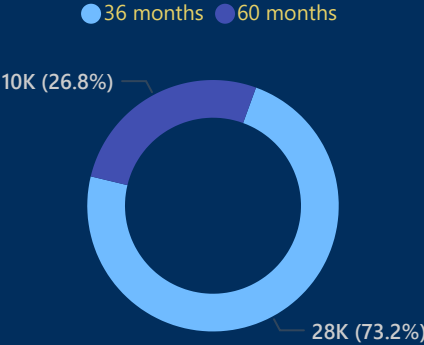
Total Loan Applications by Month



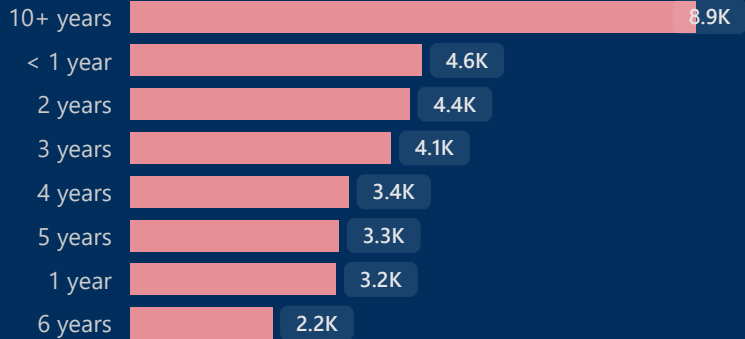
Total Loan Applications by State



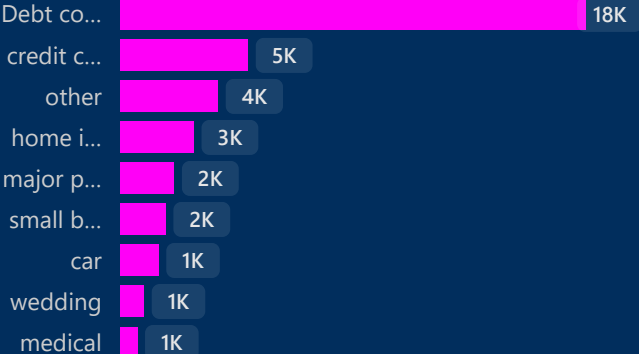
Total Loan Applications by Term




Total Loan Applications by Employee Length



Total Loan Applications by Purpose



Total Loan Applications by Home Ownership



# BANK LOAN REPORT | DETAILS



Total Loan Applications

38.6K

MTD

4.3K

MOM

6.9%

Total Funded Amount

\$435.8M

MTD

\$54.0M

MOM

13.0%

Total Received Amount

\$473.1M

MTD

\$58.1M

MOM

15.8%

Average Interest Rate

12.0%

MTD

12.4%

MOM

3.5%

Average DTI

13.3%

MTD

13.7%

MOM

2.7%

SUMMARY

OVERVIEW

DETAILS

State

All



Grade

All



Good VS Bad Loan

All



id	Purpose	Home Ownership	Grade	Sub Grade	Issue Date	Funded Amount	Interest Rate	Installment	Amount Received
989285	Debt consolidation	RENT	G	G1	11 October 2021	\$35,000	0.23	981.45	\$58,564
812976	Debt consolidation	MORTGAGE	G	G2	11 August 2021	\$35,000	0.22	976.24	\$58,480
972576	credit card	MORTGAGE	F	F5	11 October 2021	\$35,000	0.22	973.64	\$57,835
874599	Debt consolidation	MORTGAGE	G	G3	11 September 2021	\$35,000	0.23	983.66	\$56,849
768930	small business	MORTGAGE	F	F3	11 June 2021	\$35,000	0.21	946.68	\$56,663
674448	Debt consolidation	MORTGAGE	G	G2	11 February 2021	\$35,000	0.20	936.66	\$56,199
914211	Debt consolidation	MORTGAGE	F	F1	11 October 2021	\$35,000	0.21	944.71	\$55,907
772157	small business	RENT	G	G1	11 June 2021	\$35,000	0.22	968.86	\$55,769
1057770	Debt consolidation	MORTGAGE	E	E5	11 December 2021	\$35,000	0.20	933.14	\$55,139
833224	Debt consolidation	MORTGAGE	F	F2	11 August 2021	\$35,000	0.21	939.41	\$55,106
698163	home improvement	MORTGAGE	G	G2	11 March 2021	\$35,000	0.20	936.66	\$54,774
762870	Debt consolidation	OWN	E	E4	11 May 2021	\$35,000	0.19	913.52	\$54,746
768153	home improvement	MORTGAGE	F	F2	11 June 2021	\$35,000	0.21	939.41	\$54,715
1057239	Debt consolidation	RENT	E	E3	11 December 2021	\$35,000	0.19	916.03	\$54,427
1034299	credit card	MORTGAGE	E	E3	11 December 2021	\$35,000	0.19	916.03	\$54,287
1008529	Debt consolidation	MORTGAGE	E	E5	11 November 2021	\$35,000	0.20	933.14	\$54,182
733401	credit card	RENT	G	G4	11 April 2021	\$35,000	0.21	951.21	\$54,132
821705	Debt consolidation	MORTGAGE	F	F4	11 July 2021	\$35,000	0.19	913.52	\$54,112