

Arthritis

First Medical Condition

56K

Total Patients

25.54K

Avg Billing \$

1.42bn

Total Billing Amount

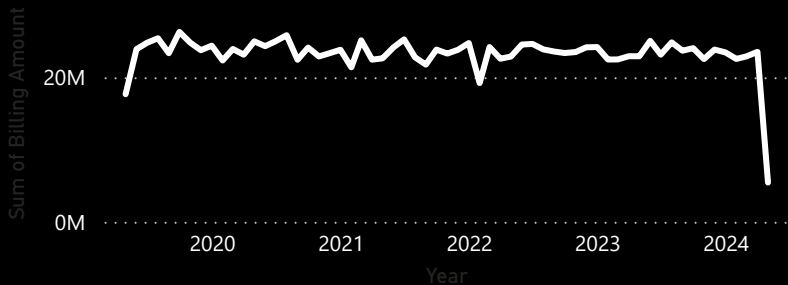
51.54

Avg Age

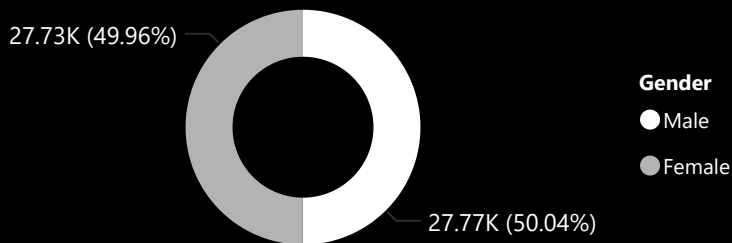
236.24M

Avg Billing per condition \$

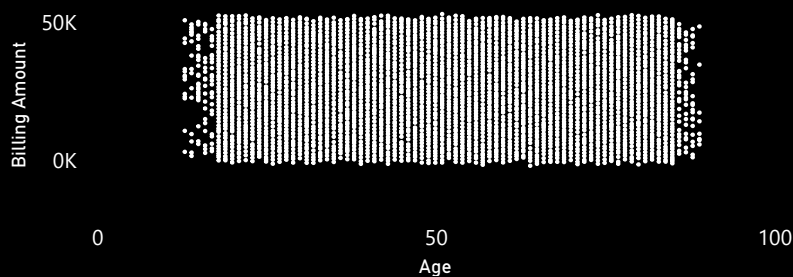
Billing Amount by Month




Gender Distribution



Age VS Billing Amount



Patients by Medical Condition

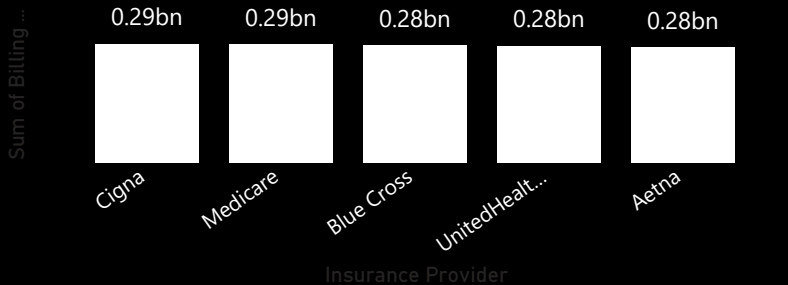


| Medical Condition | Aetna | Blue Cross | Cigna | Medicare |
|-------------------|--------------|--------------|--------------|----------|
| Arthritis | 46677443.70 | 47768244.54 | 48104529.47 | 467786 |
| Asthma | 44973713.40 | 46135160.91 | 48839168.72 | 472290 |
| Cancer | 45335683.15 | 45382424.37 | 47684932.81 | 472806 |
| Diabetes | 47091076.76 | 48025287.77 | 48557738.26 | 488527 |
| Hypertension | 48581298.57 | 46586591.75 | 45270889.34 | 476747 |
| Obesity | 46203887.37 | 49356584.87 | 48682086.66 | 479049 |
| Total | 278863102.95 | 283254294.21 | 287139345.27 | 2857207 |

Total Billing by Doctor - Top 10



Total Billing by Insurance Provider



Billing by Hospital - Top 10

| | | | | |
|-------------|-----------|-------------|-------------|-----------|
| Johnson PLC | Smith PLC | Smith Ltd | Inc Bro... | LLC Jo... |
| | | Johnson Inc | | |
| LLC Smith | Ltd Smith | Group Smith | Smith Group | |

Admission Type by Gender

