



PIZZA SALES REPORT

Jan/15-Dec/15

Order Date

1/1/2015



12/31/2015



pizza_category

All



Home



Best/Worst Sellers

BUSIEST DAYS & TIMES

DAYS

Orders are **highest** on weekends
Friday/Saturday

MONTHLY

There are **maximum** orders from
month of July and January

SALES PERFORMANCE

CATEGORY

Classic Category Contributes to
maximum sales & total Orders

SIZE

Large size pizza **contributes to**
maximum sales



21K

Total Orders



817.86K

Total Revenue



49.57K

Total Pizzas Sold



38.31

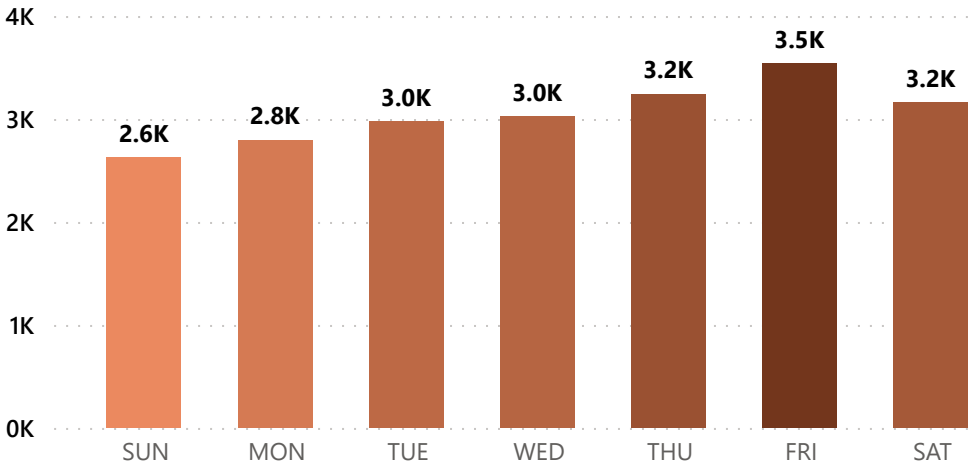
Average Order Value



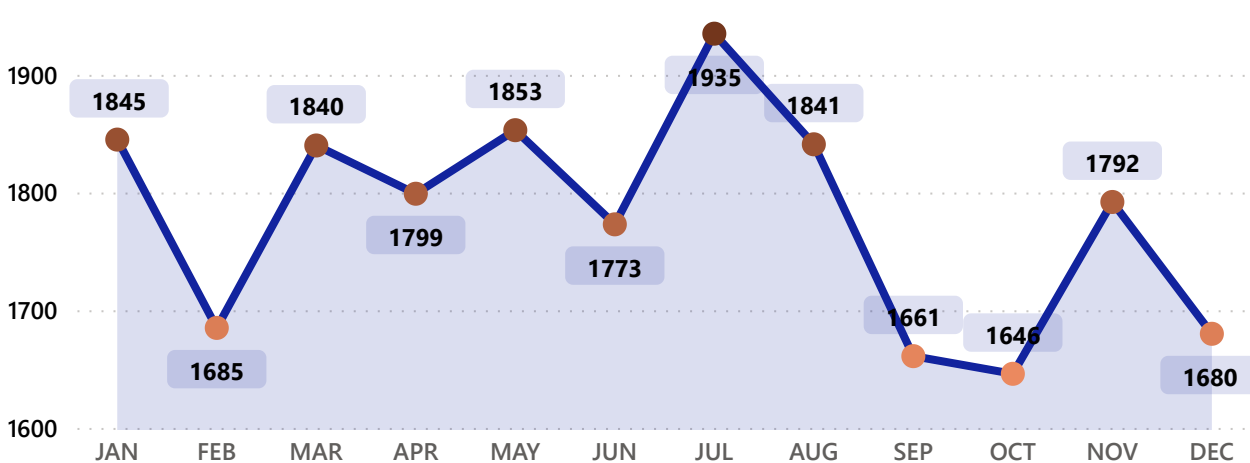
2.32

Average Pizzas Per Order

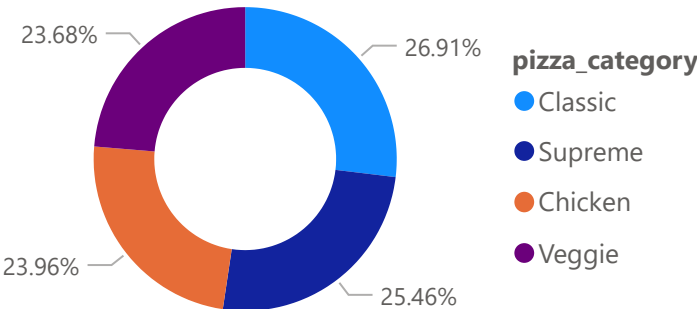
Daily Trend For Total Orders



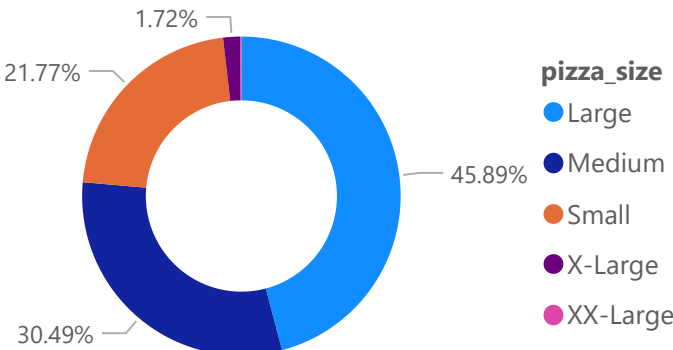
Monthly Trend for Total Orders



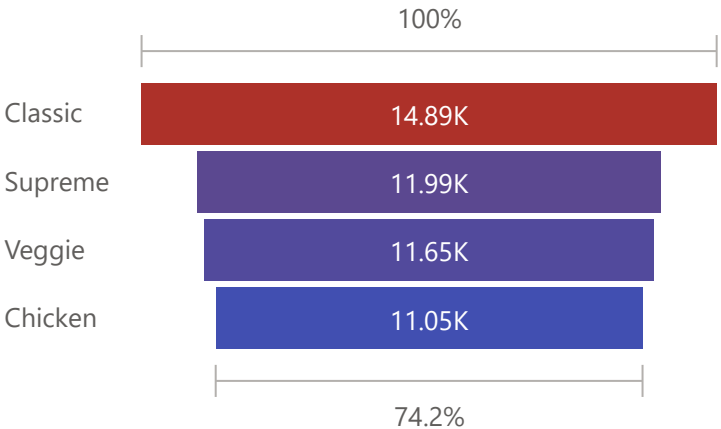
%of Sales by Pizza Category



% of sales by pizza size



Total Pizzas Sold by pizza category





PIZZA SALES REPORT

Jan/15-Dec/15

Order Date

1/1/2015



12/31/2015



pizza_category

All



Home



Best/Worst Sellers



BUSIEST DAYS & TIMES

DAYS

Orders are **highest** on weekends
Friday/Saturday

MONTHLY

There are **maximum** orders from
month of July and January

SALES PERFORMANCE

CATEGORY

Classic Category Contributes to
maximum sales & total Orders

SIZE

Large size pizza **contributes to**
maximum sales



21K

Total Orders



817.86K

Total Revenue



49.57K

Total Pizzas Sold



38.31

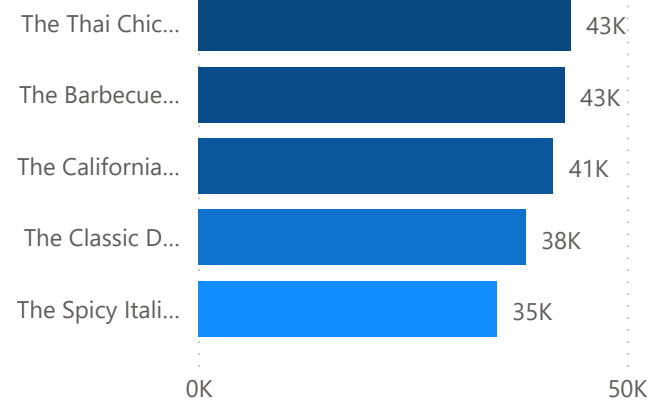
Average Order Value



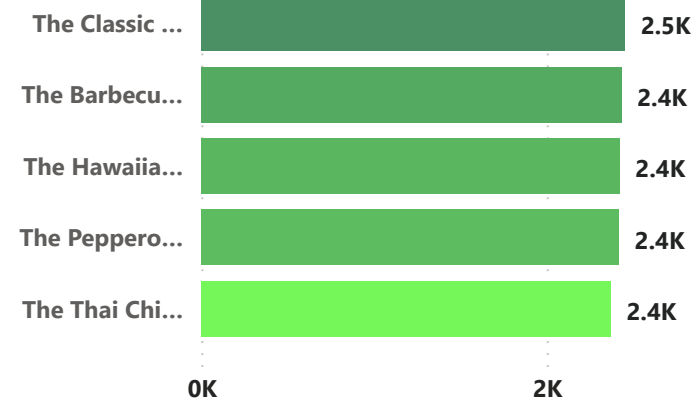
2.32

Average Pizzas Per Order

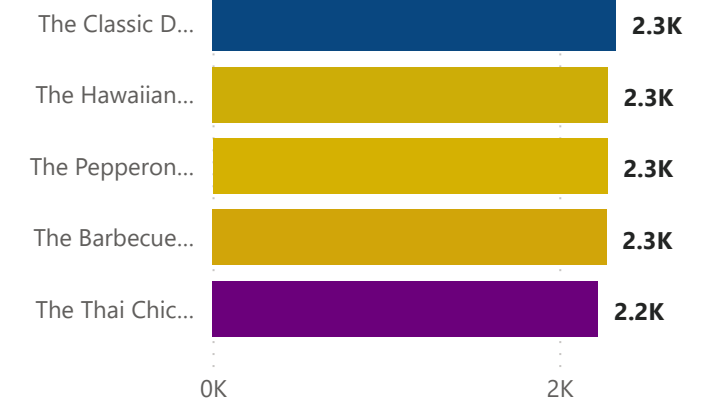
Top 5 Pizzas By Revenue



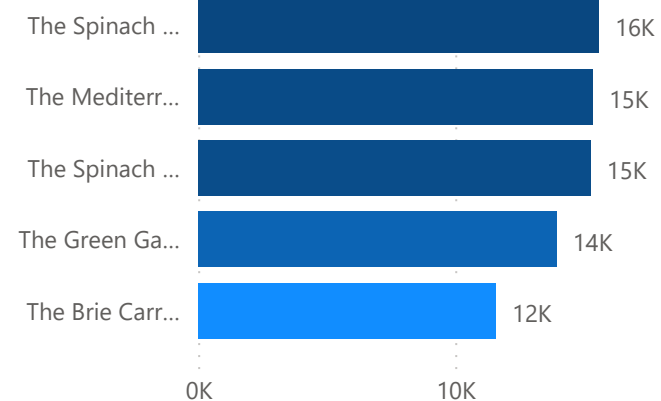
Top 5 Pizzas By Qunatity



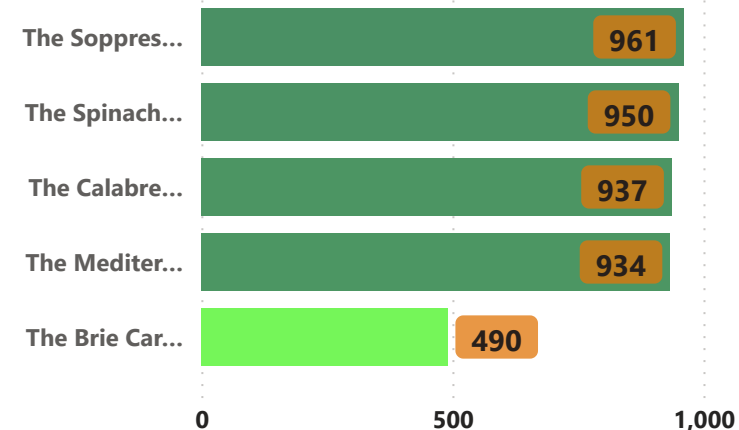
Top 5 Pizzas By Total Orders



Bottom5 Pizzas By Revenue



Bottom 5 Pizzas By Quantity



Bottom 5 Pizzas By Total Orders

