



# World Layoffs Dashboard



383.32K

Total Laid off

stage

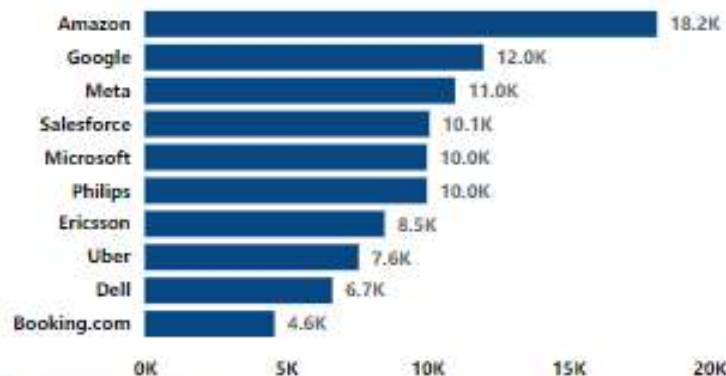
- ☐ Acquired
- ☐ Post-IPO
- ☐ Private Equity
- ☐ Seed
- ☐ Series A
- ☐ Series B
- ☐ Series C
- ☐ Series D

Years

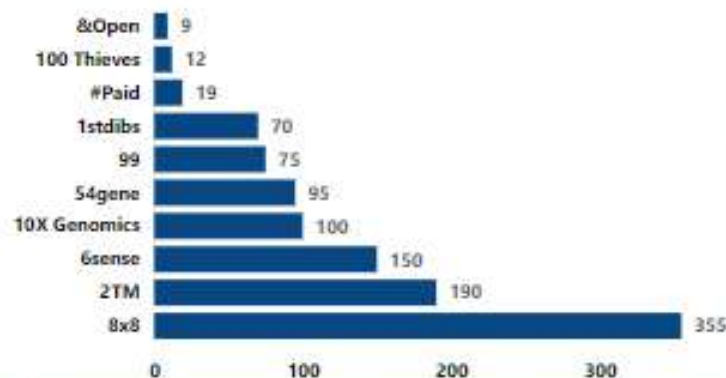
2020

2023

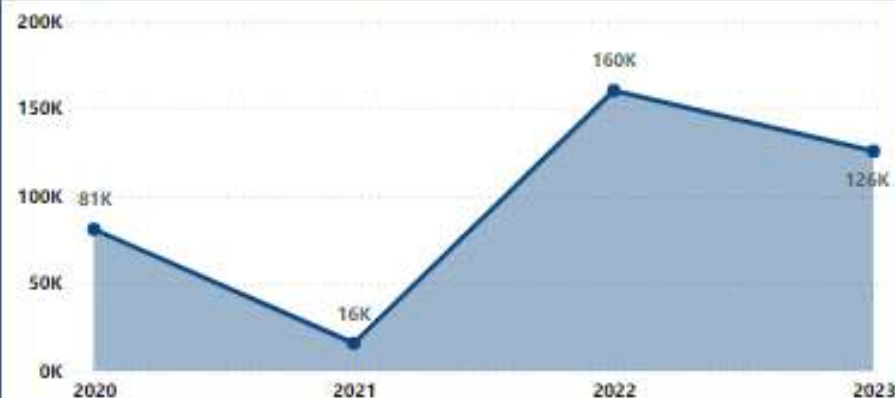
Top 10 Laid\_off by company



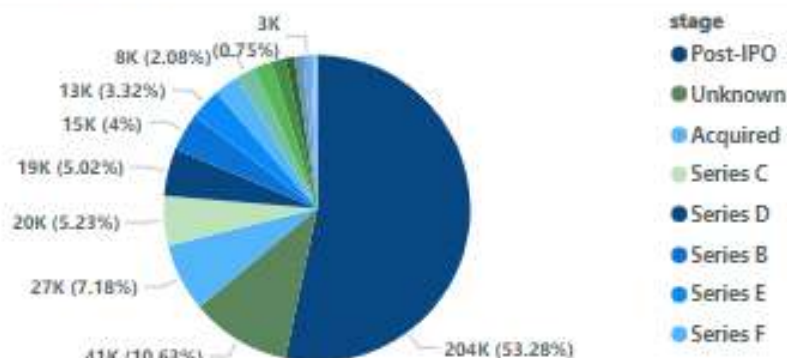
Least 10 Laid\_off by company



Total Laid\_off\_total by Years



Total\_laid\_off by stage





Month

All

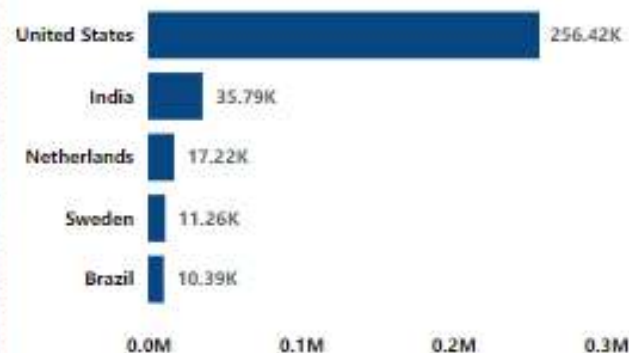
# World Layoffs Dashboard

Years

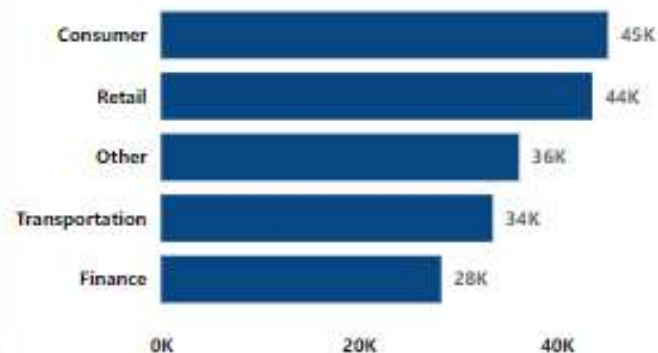
All



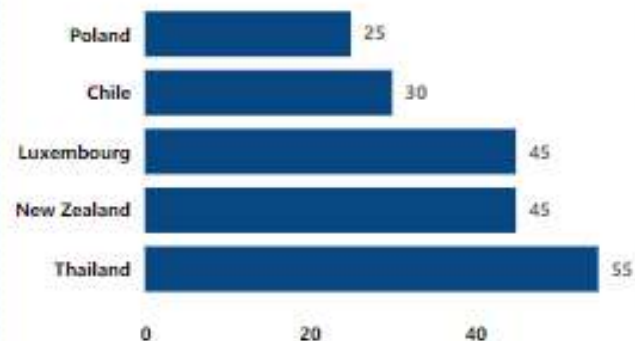
Top 5 laid\_off by country



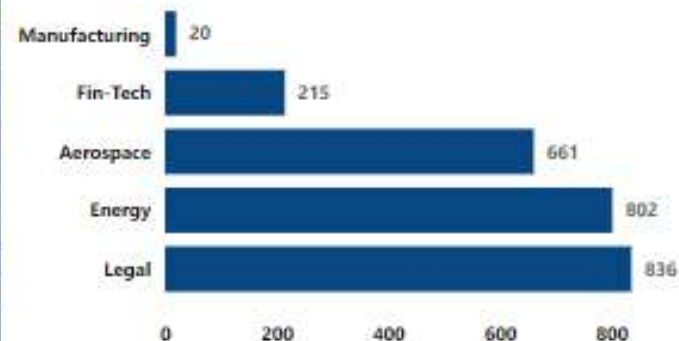
Top 5 Laid\_off by industry



Least 5 laid\_off by country



Least 5 Laid\_off by industry



Month	Sum of laid_off_total	Sum of rolling_Total
2020-03	9,628.00	9,628.00
2020-04	26,710.00	36,338.00
2020-05	25,804.00	62,142.00
2020-06	7,627.00	69,769.00
2020-07	7,112.00	76,881.00
2020-08	1,969.00	78,850.00
2020-09	609.00	79,459.00
2020-10	450.00	79,909.00
2020-11	237.00	80,146.00
2020-12	852.00	80,998.00
2021-01	6,813.00	87,811.00
2021-02	868.00	88,679.00
2021-03	47.00	88,726.00
2021-04	261.00	88,987.00
2021-06	2,434.00	91,421.00
2021-07	80.00	91,501.00
2021-08	1,867.00	93,368.00
2021-09	161.00	93,529.00
2021-10	22.00	93,551.00
Total	3,82,820.00	46,49,067.00

Years	Sum of Laid_off_total	Count of company
2022	1,60,322.00	900
2023	1,25,677.00	395
2020	80,998.00	502
2021	15,823.00	34
	500.00	1
Total	3,83,320.00	1832



# World Layoffs Dashboard



383.32K

Total Laid off

country

All

company

All

Date

11-03-2020

06-03-2023

Sum of total\_laid\_off by country and company



Microsoft Bing

© 2024 Twitter. © 2024 Microsoft Corporation. All rights reserved.