

Summary: Patient wait List



Case_Type

All

Specialty_Name

All

709K

Latest month wait list

640K

PY latest month waiting list

Calc Method

Average

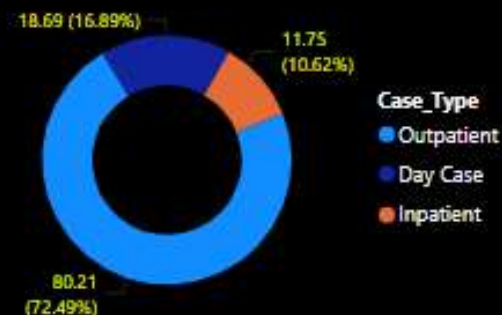
Median

Archive Date

31-01-2018

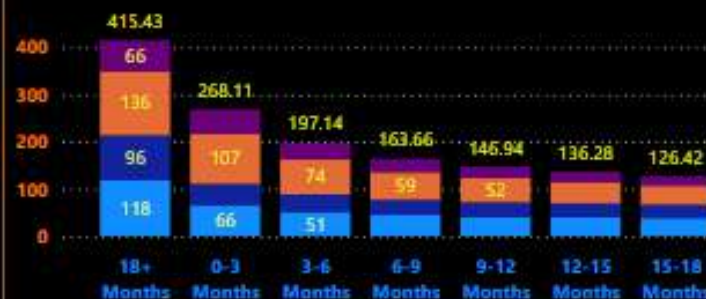
31-03-2021

Avg/Med Wait list by Case_Type



Avg/Med Wait list by Time_Bands and Age_Profile

Age_Profile ● 0-15 ● 16-64 ● 65+



Top 5 Waitlist by Specialty

Paediatric Dermatology

167.89

Avg/Med Wait list

Paediatric ENT

147.55

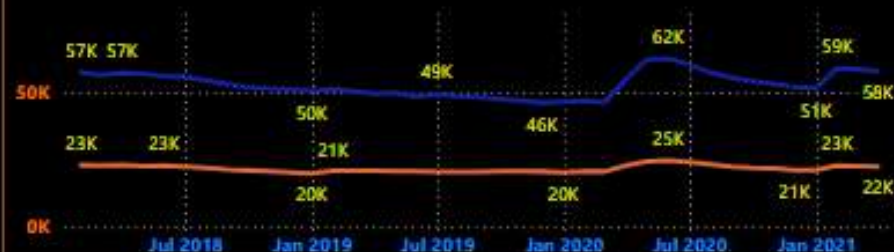
Avg/Med Wait list

Paed Orthopaedic

114.50

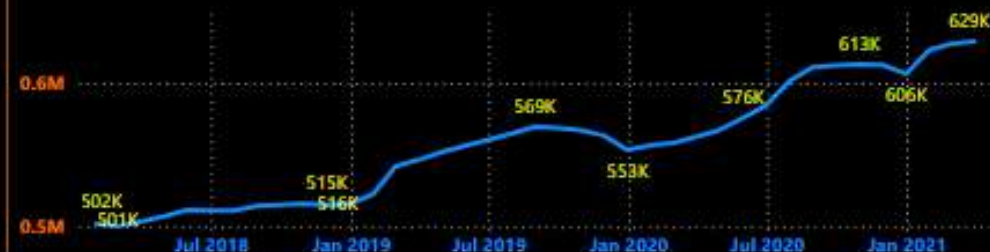
Sum of Total by Archive_Date and Case_Type

Case_Type ● Day Case ● Inpatient



Sum of Total by Archive_Date and Case_Type

Case_Type ● Outpatient



Detailed: Patient Wait list Report



Archive_Date

31-01-2018

31-03-2021

Case_Type

All

Specialty_Name

All

Age_Profile

All

Time_Bands

All

Archive_Date

31 January 2018

Anaesthetics

0-15

0-3 Months

12-15 Months

15-18 Months

3-6 Months

6-9 Months

9-12 Months

16-64

0-3 Months

12-15 Months

15-18 Months

18+ Months

3-6 Months

6-9 Months

9-12 Months

65+

0-3 Months

12-15 Months

15-18 Months

18+ Months

3-6 Months

6-9 Months

9-12 Months

Breast Surgery

0-15

0-3 Months

3-6 Months

9-12 Months

Total

Day Case

Inpatient

Outpatient

Total

57267

22937

502482

582686

204

1949

2153

18

18

5

5

1

1

1

1

3

3

3

3

5

5

157

1458

1615

57

442

499

74

74

73

73

419

419

195

246

150

193

105

111

47

473

520

14

144

158

16

16

23

23

151

151

64

79

46

63

29

30

52

11

2913

2976

27

27

21

21

5

5

1

1

2059882

845348

21735739

24640969

24640969

Sum of Total

Sum of Total by Specialty Group

