

## Investment Analysis Dashboard

27.80

Average Age

37

InvestmentAvenues

3

No InvestmentAvenues

gender

All

age

All

Avenue

All

Invest Monitor

All

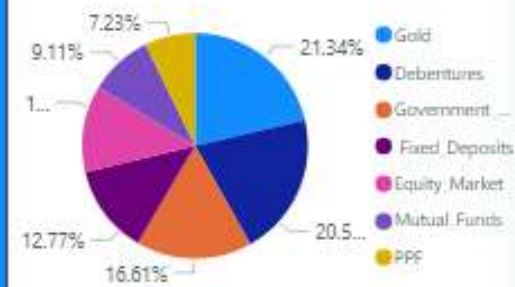
Duration

All

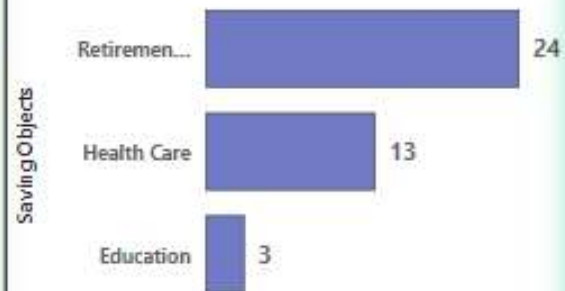
### Investments Preferences



### Percentage of investments with various individuals



### Savings Objectives Count by Individuals

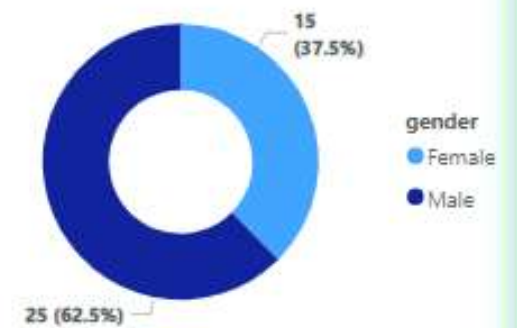


Count of Savings

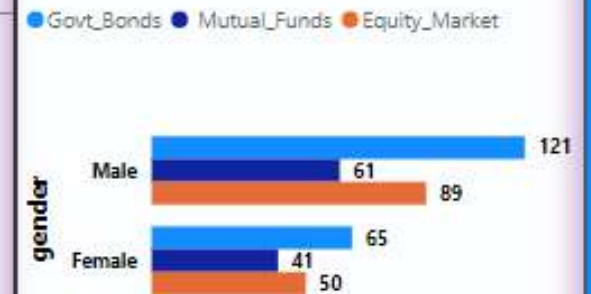
### No of male and Female investors in each investment category



### Gender Distribution



### Gender based Choices on various Investment



Investment Count

## Investment Analysis Dashboard

Avenue

All

Reason for inves...

All

savings objectives

All

Duration

All

Source

All

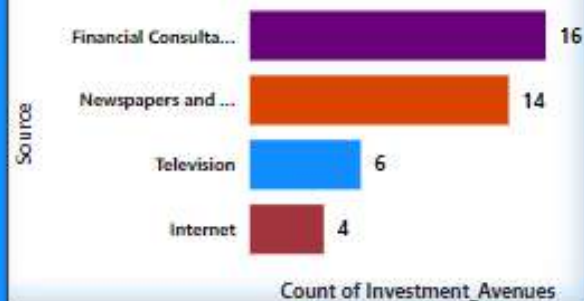
Invest Monitor

All

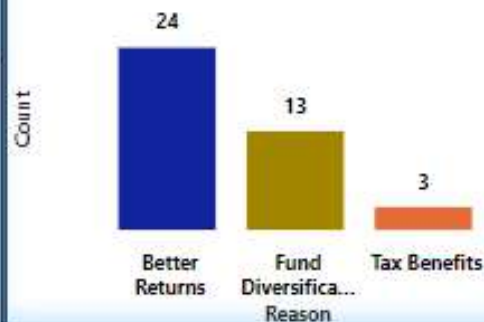
Purpose

All

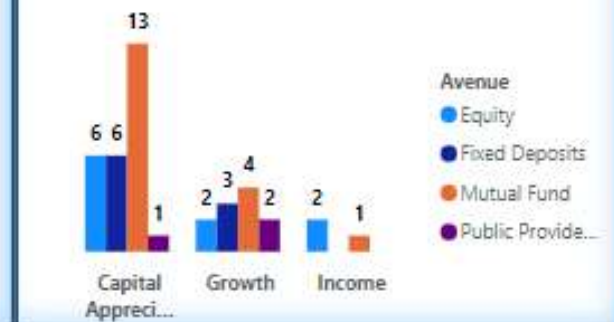
Investments Avenues by Source



Reason by investments



Investment\_Avenues by Objective



Source by Avenue



Investment\_Avenues by Duration



Investment Frequencies

