

Country

All

Product Name

All

City

All

Company Name

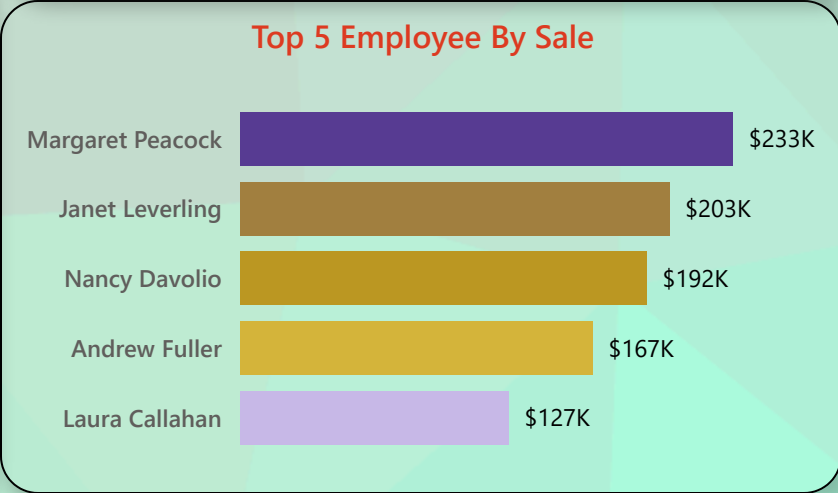
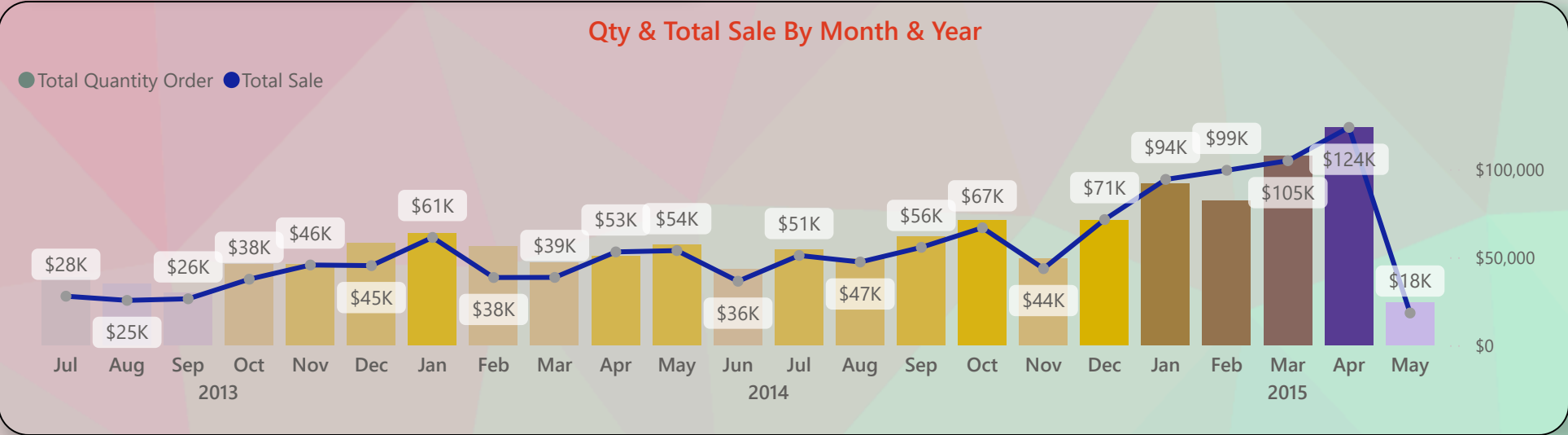
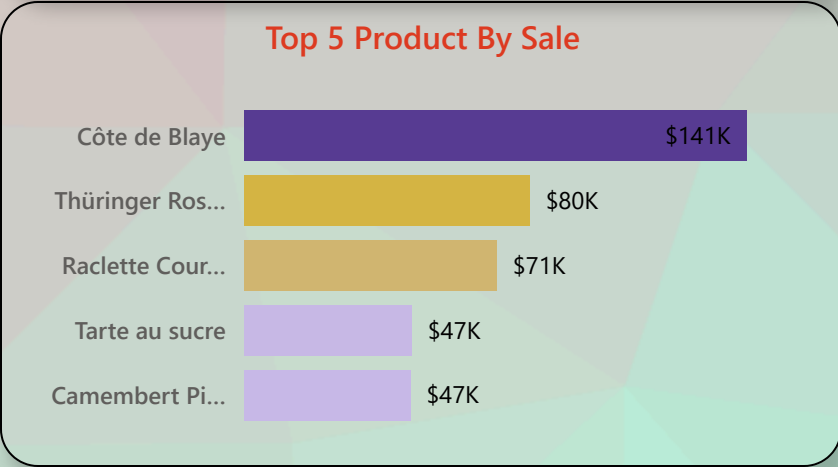
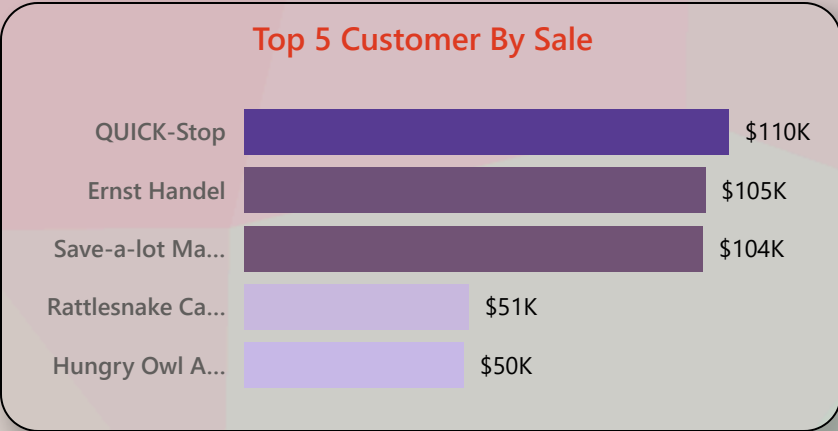
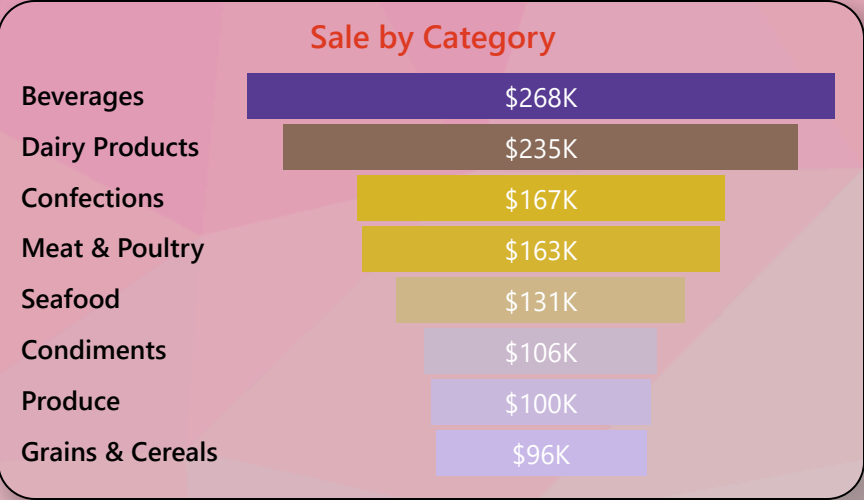
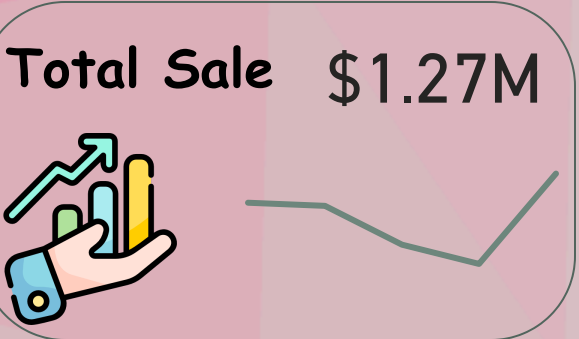
All

Sales Overview

Product Insight

Employee Insight

Shipping Insight





Year

All



Month

All



Product Category

All



Product Name

All



City

All



Back

Total Sale

\$1.27M

Total Qty Order

51317

Avg Discount

5.62%

Total Order

830

Avg Unit Price

\$26.22

Avg Sale

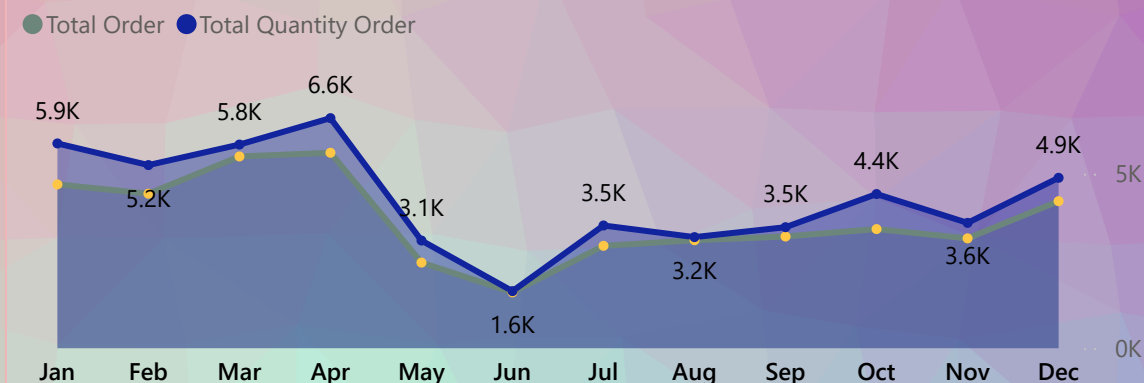
\$2.64K

Total Product

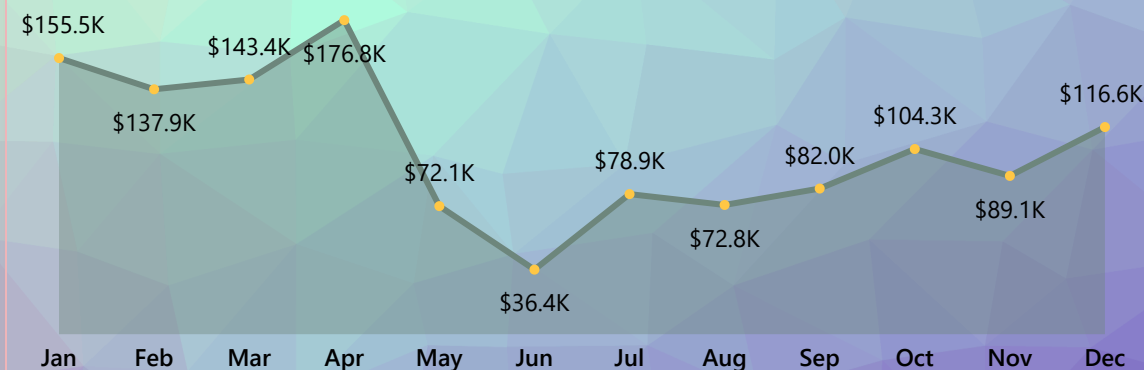
77

Country	Mon	Tue	Wed	Thu	Fri	Total
Argentina	\$2,739.40	\$2,107.30	\$1,420.50	\$429.20	\$1,422.70	\$8,119.10
Austria	\$25,988.88	\$23,868.79	\$32,993.16	\$26,798.04	\$18,354.97	\$128,003.84
Belgium	\$4,671.50	\$14,718.98	\$4,837.00	\$5,808.70	\$3,788.68	\$33,824.86
Brazil	\$18,055.11	\$24,776.74	\$22,686.49	\$9,975.74	\$31,431.70	\$106,925.78
Canada	\$11,819.10	\$3,373.95	\$1,357.40	\$17,189.74	\$16,456.10	\$50,196.29
Denmark	\$6,745.59	\$4,889.40	\$5,910.69	\$14,419.35	\$696.00	\$32,661.02
Finland	\$6,407.70	\$2,468.80	\$1,758.88	\$3,477.25	\$4,697.42	\$18,810.05
France	\$12,567.42	\$13,575.85	\$15,848.17	\$12,395.64	\$26,971.24	\$81,358.32
Germany	\$57,031.58	\$51,116.44	\$45,434.75	\$31,135.21	\$45,566.66	\$230,284.63
Ireland	\$4,887.88	\$9,790.14	\$2,887.38	\$30,366.01	\$2,048.50	\$49,979.91
Italy	\$4,250.93	\$972.70	\$3,478.68	\$3,703.70	\$3,364.15	\$15,770.16
Mexico	\$2,546.67	\$3,964.91	\$2,857.60	\$8,611.60	\$5,601.30	\$23,582.08
Norway		\$200.00	\$4,242.80	\$670.00	\$622.35	\$5,735.15
Poland		\$399.85	\$587.50	\$1,050.60	\$1,494.00	\$3,531.95
Portugal	\$2,836.71	\$1,745.58	\$5,884.71	\$57.80	\$947.57	\$11,472.36
Spain	\$4,834.44	\$3,059.05	\$2,504.10	\$4,688.36	\$2,897.25	\$17,983.20
Sweden	\$12,200.55	\$10,354.13	\$16,908.71	\$6,469.30	\$8,562.45	\$54,495.14
Switzerland	\$6,502.04	\$1,117.60	\$6,406.60	\$3,733.92	\$13,932.50	\$31,692.66
UK	\$10,210.65	\$17,322.90	\$10,786.61	\$11,293.79	\$9,357.36	\$58,971.31
USA	\$55,403.11	\$50,406.55	\$41,605.64	\$38,430.10	\$59,739.22	\$245,584.61
Total	\$258,665.95	\$257,549.77	\$243,686.03	\$236,813.68	\$269,077.62	\$1,265,793.04

Order & Quantity Order by Month



Total Sale by Month



Total Qty

51317

Total Order

830

Avg Discount

5.62%

Total Product

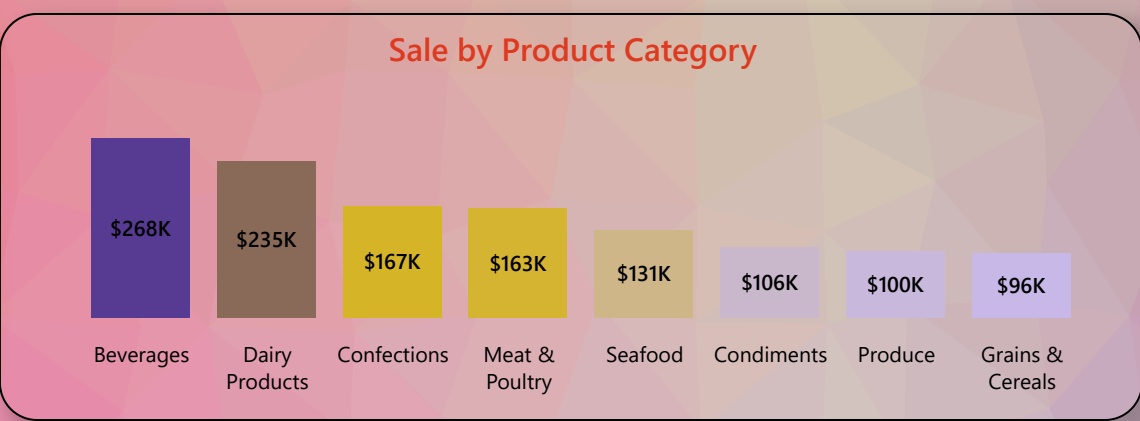
77

Continued Prod

69

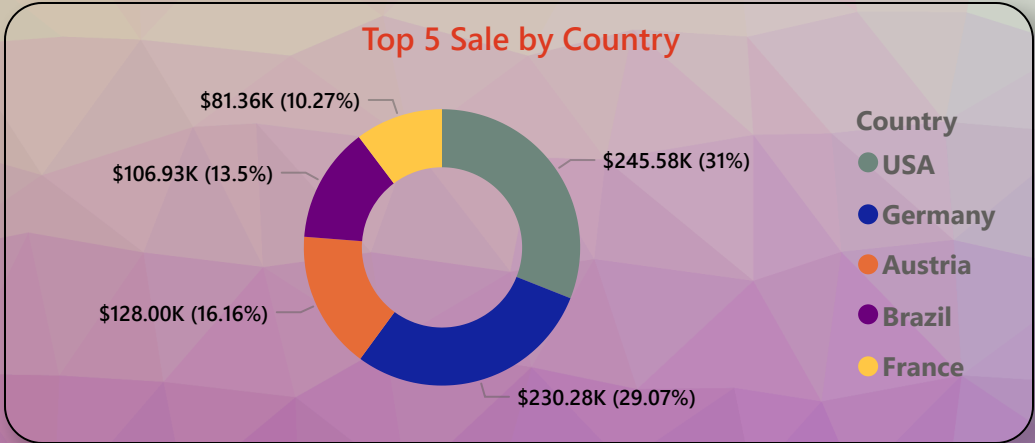
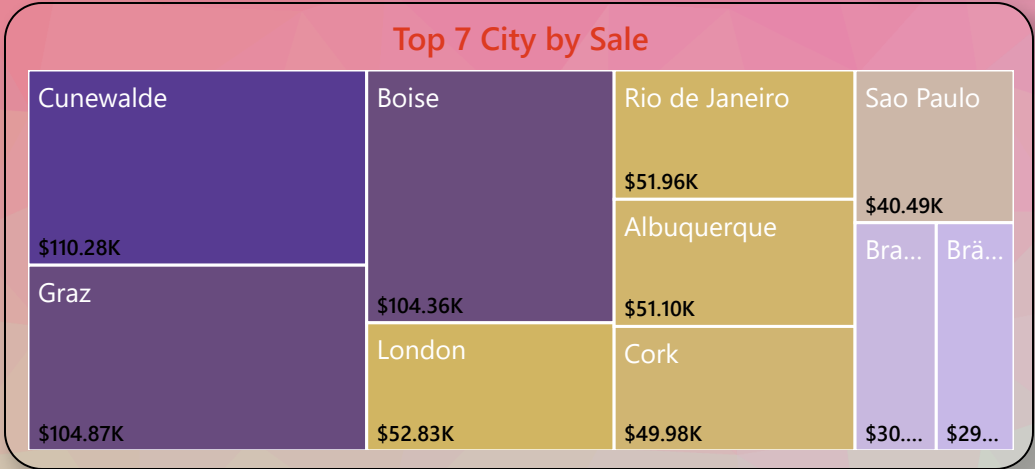
Discontinued Prod

8



⬅ Back

At \$267,868.18, **Beverages** had the highest Total Sale and was 179.77% higher than **Grains & Cereals**, which had the lowest Total Sale at \$95,744.59. **Beverages** accounted for 21.16% of Total Sale.



Product Name	% Sale	Qty Order	Avg Unit Price	Total Sale	Sale by Month
Côte de Blaye	11.17%	623	\$245.93	\$141,396.74	
Thüringer Rostbratwurst	6.35%	746	\$116.04	\$80,368.67	
Raclette Courdavault	5.62%	1496	\$51.13	\$71,155.70	
Tarte au sucre	3.73%	1083	\$46.41	\$47,234.97	
Camembert Pierrot	3.70%	1577	\$32.13	\$46,825.48	
Gnocchi di nonna Alice	3.36%	1263	\$35.42	\$42,593.06	
Manjimup Dried Apples	3.30%	886	\$50.55	\$41,819.65	
Alice Mutton	2.58%	978	\$36.47	\$32,698.38	
Carnarvon Tigers	2.30%	539	\$59.72	\$29,171.88	
Rössle Sauerkraut	2.03%	640	\$41.98	\$25,696.64	
Mozzarella di Giovanni	1.97%	806	\$32.04	\$24,900.13	
Ipoh Coffee	1.86%	580	\$43.04	\$23,526.70	
Sir Rodney's Marmalade	1.78%	313	\$75.94	\$22,563.36	
Uncle Bob's Organic Dried Pears	1.74%	763	\$29.17	\$22,044.30	
Wimmers gute Semmelknödel	1.73%	740	\$31.03	\$21,957.97	
Gudbrandsdalsost	1.73%	714	\$33.45	\$21,942.36	
Ikura	1.65%	742	\$29.68	\$20,867.34	
Perth Pasties	1.63%	722	\$30.16	\$20,574.17	
Gumbär Gummibärchen	1.57%	753	\$28.86	\$19,849.14	
Flammkuchen	1.54%	1057	\$18.76	\$19,551.02	

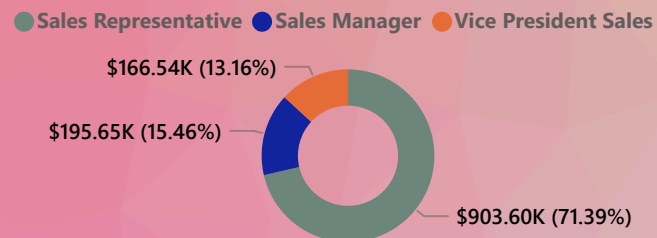
Total Sale
51317

Total Order
830

Avg Sale
\$2.64K

Avg Discount
5.62%

Total Sale by title



At \$232,890.85, Margaret Peacock had the highest Total Sale and was 83.58% higher than Laura Callahan, which had the lowest Total Sale at \$126,862.28. Margaret Peacock accounted for 25.28% of Total Sale.
Across all 5 employeeName, Total Sale ranged from \$126,862.28 to \$232,890.85.

← Back

Employee Name	Total Quantity Order	Total Order	Avg Unit Price	Avg Sale
Margaret Peacock	9798.0	156	\$26.64	\$1,652
Janet Leverling	7852.0	127	\$27.25	\$1,764
Nancy Davolio	7812.0	123	\$25.31	\$1,731
Laura Callahan	5913.0	104	\$24.00	\$1,321
Andrew Fuller	6055.0	96	\$28.69	\$1,850
Robert King	4654.0	72	\$26.80	\$1,832
Michael Suyama	3527.0	67	\$22.83	\$1,120
Anne Dodsworth	2670.0	43	\$31.59	\$1,886
Steven Buchanan	3036.0	42	\$23.48	\$1,720
Total	51317.0	830	\$26.22	\$2,637

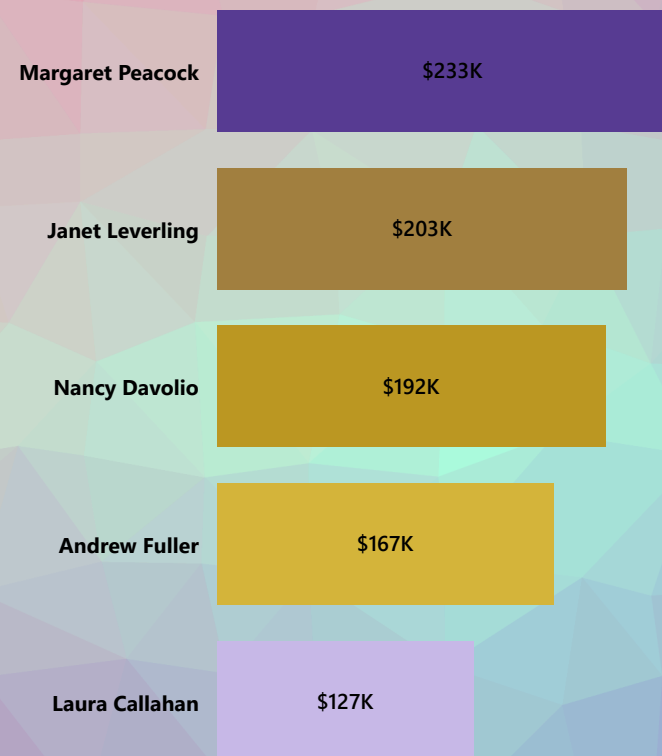
Most Sale

Margaret Peacock

Least Sale

Steven Buchanan

Total Sale by Employee



Month

All

Product Category

All

City

All

Year

All

Product Name

All

Total Sale
51317

Total Order
830

Avg Sale
\$2.64K

Avg Discount
5.62%

Total Sale
\$1.27M

Total Freight
\$64.94K

Avg Freight By Order
\$78.24

Avg Shipping Time
8.49

← Back

Month

All

Product Name

All

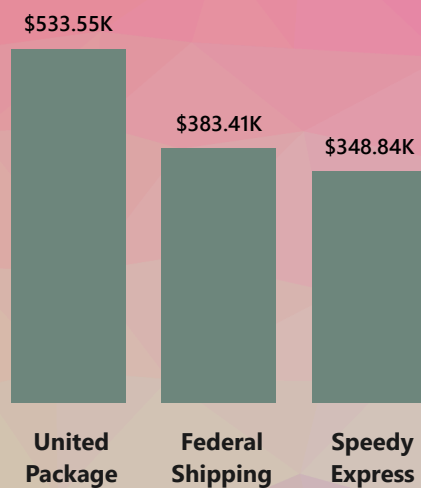
City

All

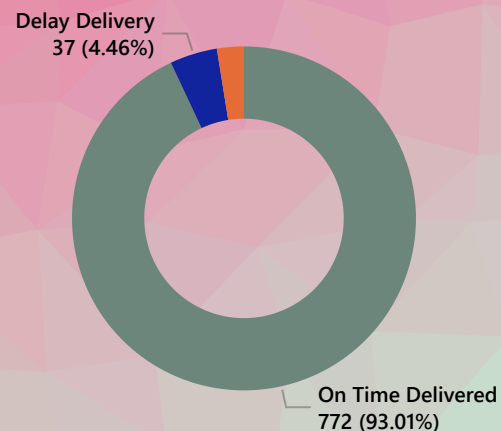
Year

All

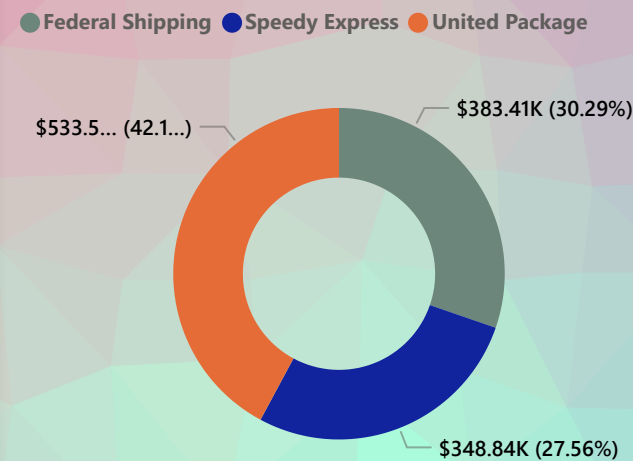
Sale by Shipping Compnay



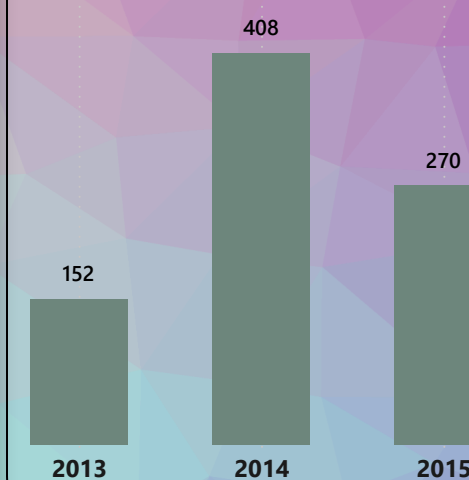
Order by Delivery



Total Sale by Shipping



Order by Year



companyName	Total Sale	Total Order	Total Freight	Avg Freight By Order	Avg Deliver Time	Total Quantity Order	Total Quantity Order by Day Name
Speedy Express	\$348,839.94	249	\$16,185.33	\$65.00	8.57	15919	
Federal Shipping	\$383,405.47	255	\$20,512.51	\$80.44	7.47	15453	
United Package	\$533,547.63	326	\$28,244.85	\$86.64	9.23	19945	
Total	\$1,265,793.04	830	\$64,942.69	\$78.24	8.49	51317	