



Bank Loan Report | Summary



Summary

Overview

Details

State

All

Grade

All

Purpose

All

Total Loan Applications

38.58K

MTD
4.31K

MoM
6.9%

Total Funded Amount

\$435.76M

MTD
\$53.98M

MoM
13.0%

Total Received Amount

\$473.07M

MTD
\$58.07M

MoM
15.8%

Avg Interest Rate

12.05%

MTD
12.4%

MoM
3.47%

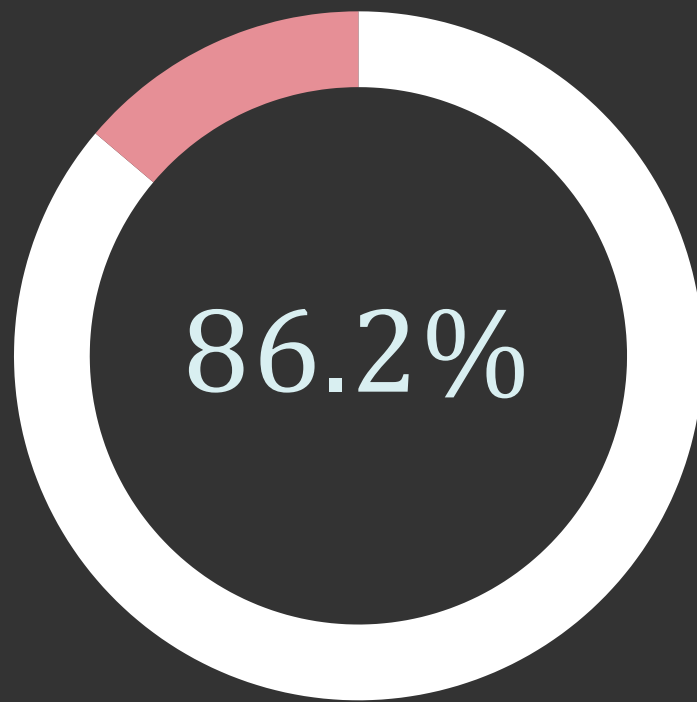
Total Loan Applications

13.33%

MTD
13.7%

MoM
2.73%

GOOD LOAN ISSUED



Good Loan Applications

33K

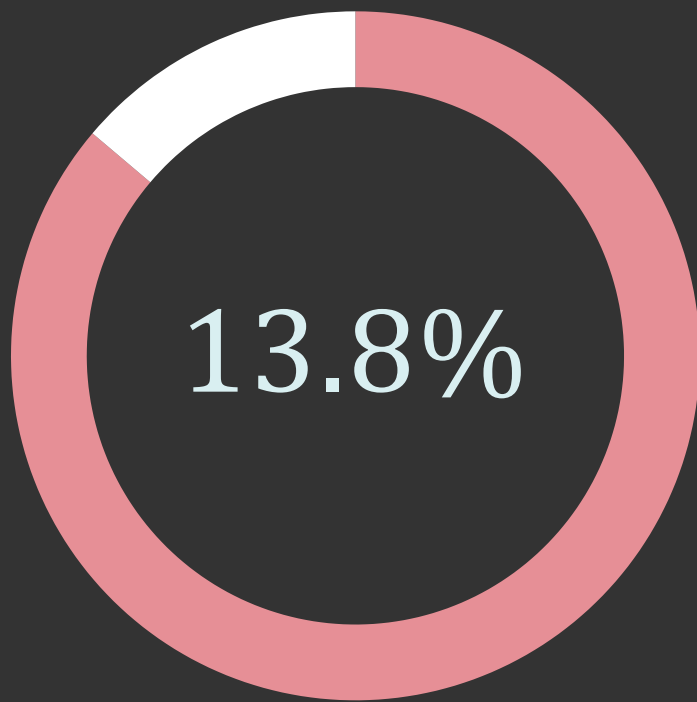
Good Loan Funded Amount

\$370.22M

Good Loan Received Amount

\$435.79M

BAD LOAN ISSUED



Bad Loan Applications

5K

Bad Loan Funded Amount

\$65.53M

Bad Loan Received Amount

\$37.28M

Loan Status

loan_status	Total Loan Applications	Total Funded Amount	Total Received Amount	MTD Funded Amount	MTD Received Amount	Average Interest Loan	Avg DTI
Charged Off	5333	\$65,532,225	\$37,284,763	\$8,732,775.00	\$5,324,211	13.88%	14.00%
Current	1098	\$18,866,500	\$24,199,914	\$3,946,625.00	\$4,934,318	15.10%	14.72%
Fully Paid	32145	\$351,358,350	\$411,586,256	\$41,302,025.00	\$47,815,851	11.64%	13.17%
Total	38576	\$435,757,075	\$473,070,933	\$53,981,425.00	\$58,074,380	12.05%	13.33%



Bank Loan Report | Overview



Summary

Overview

Details

Total Loan Applicati... ▾

State

All ▾

Grade

All ▾

Purpose

All ▾

Total Loan Applications

38.58K

MTD MoM
4.31K 6.9%

Total Funded Amount

\$435.76M

MTD MoM
\$53.98M 13.0%

Total Received Amount

\$473.07M

MTD MoM
\$58.07M 15.8%

Avg Interest Rate

12.05%

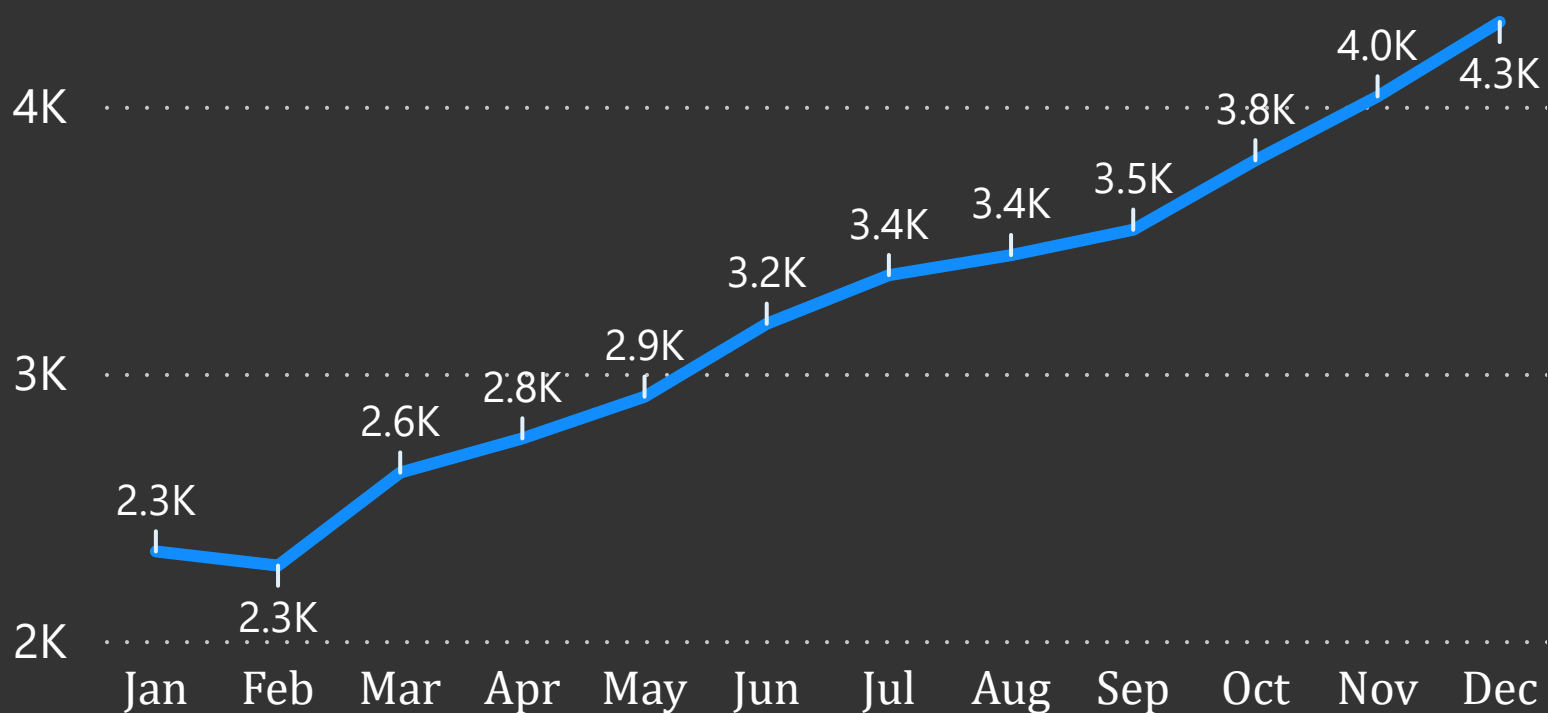
MTD MoM
12.4% 3.47%

Total Loan Applications

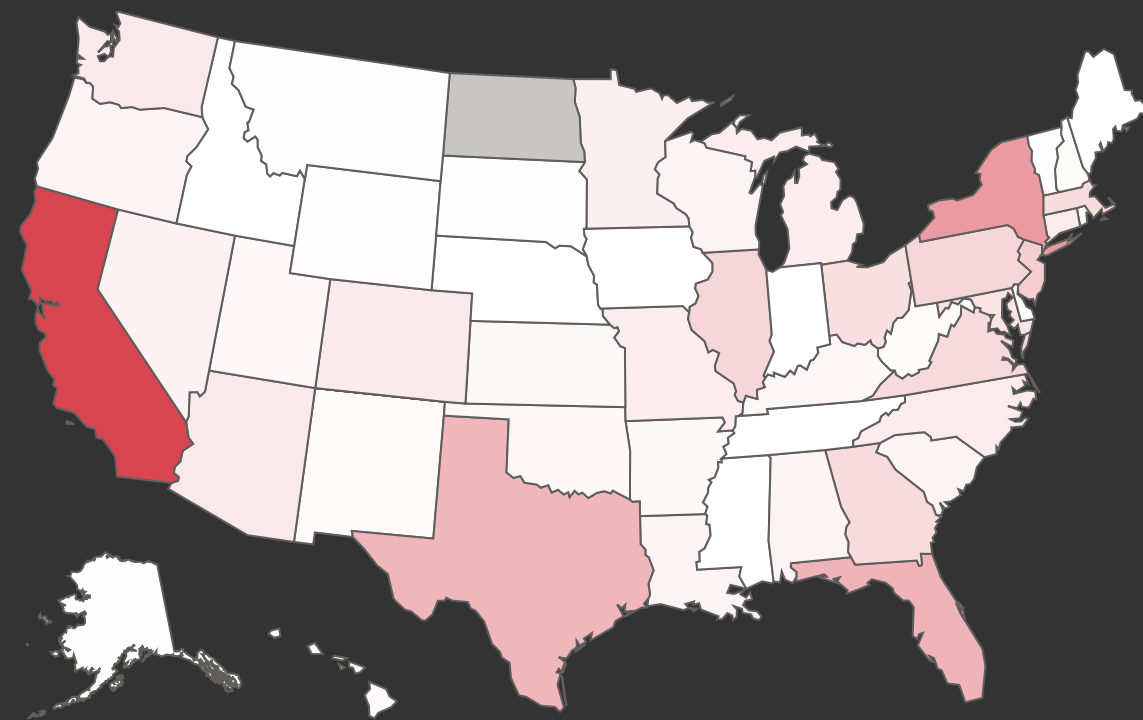
13.33%

MTD MoM
13.7% 2.73%

Total Loan Applications by Month

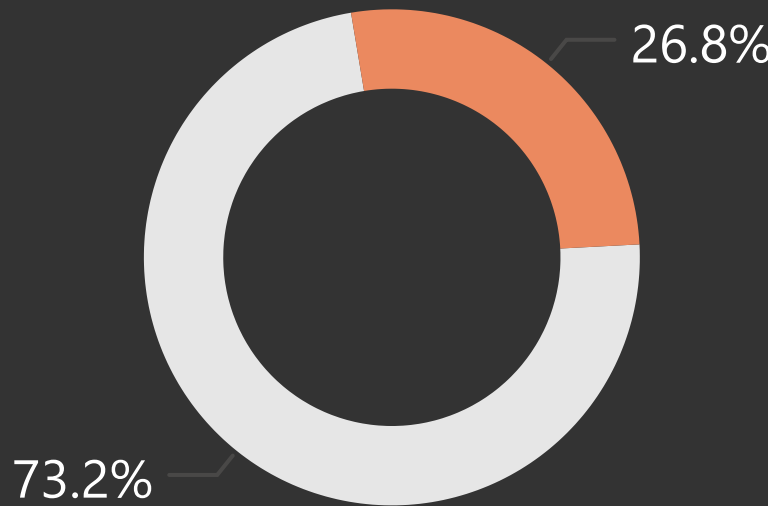


Total Loan Applications by State

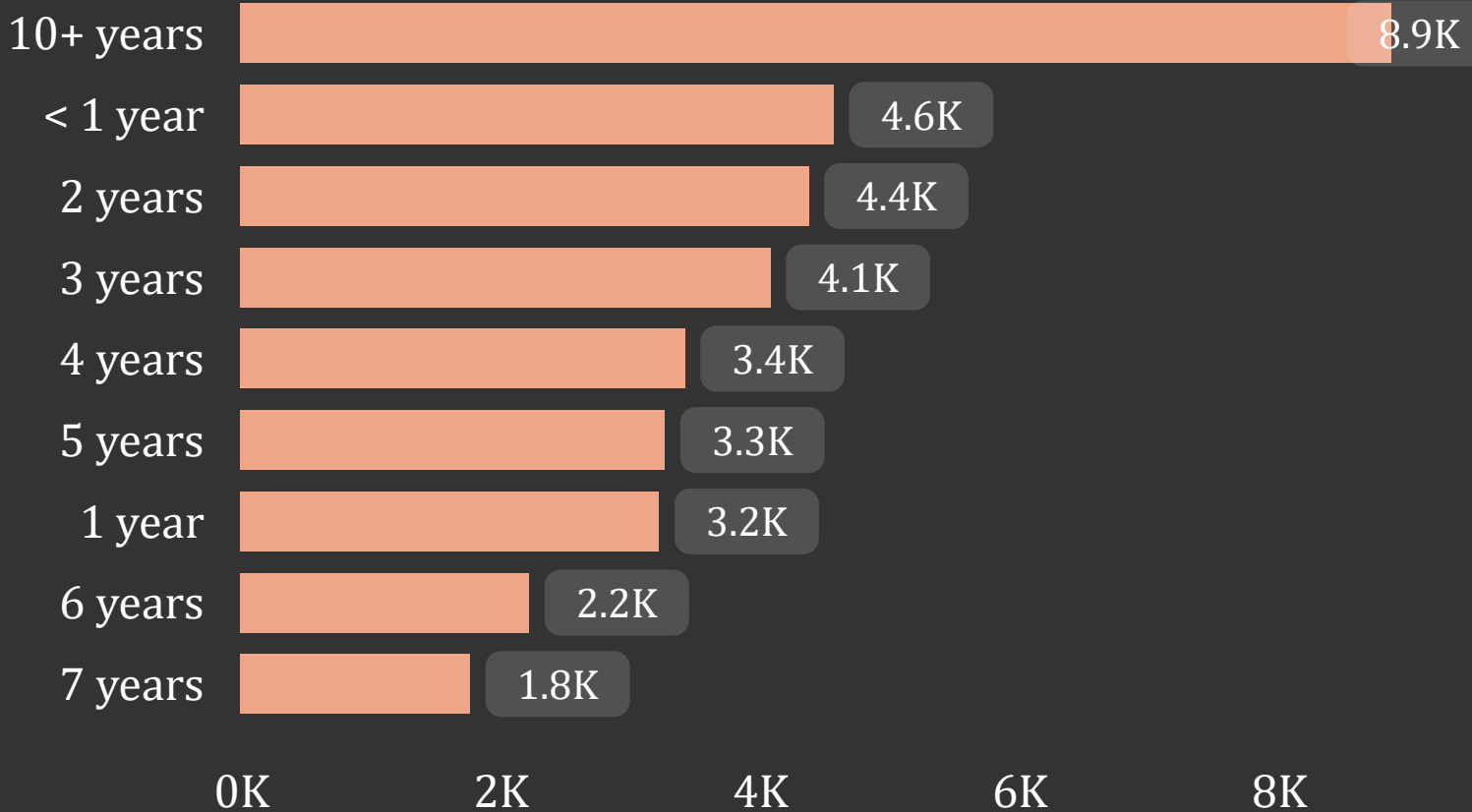


Total Loan Applications by Term

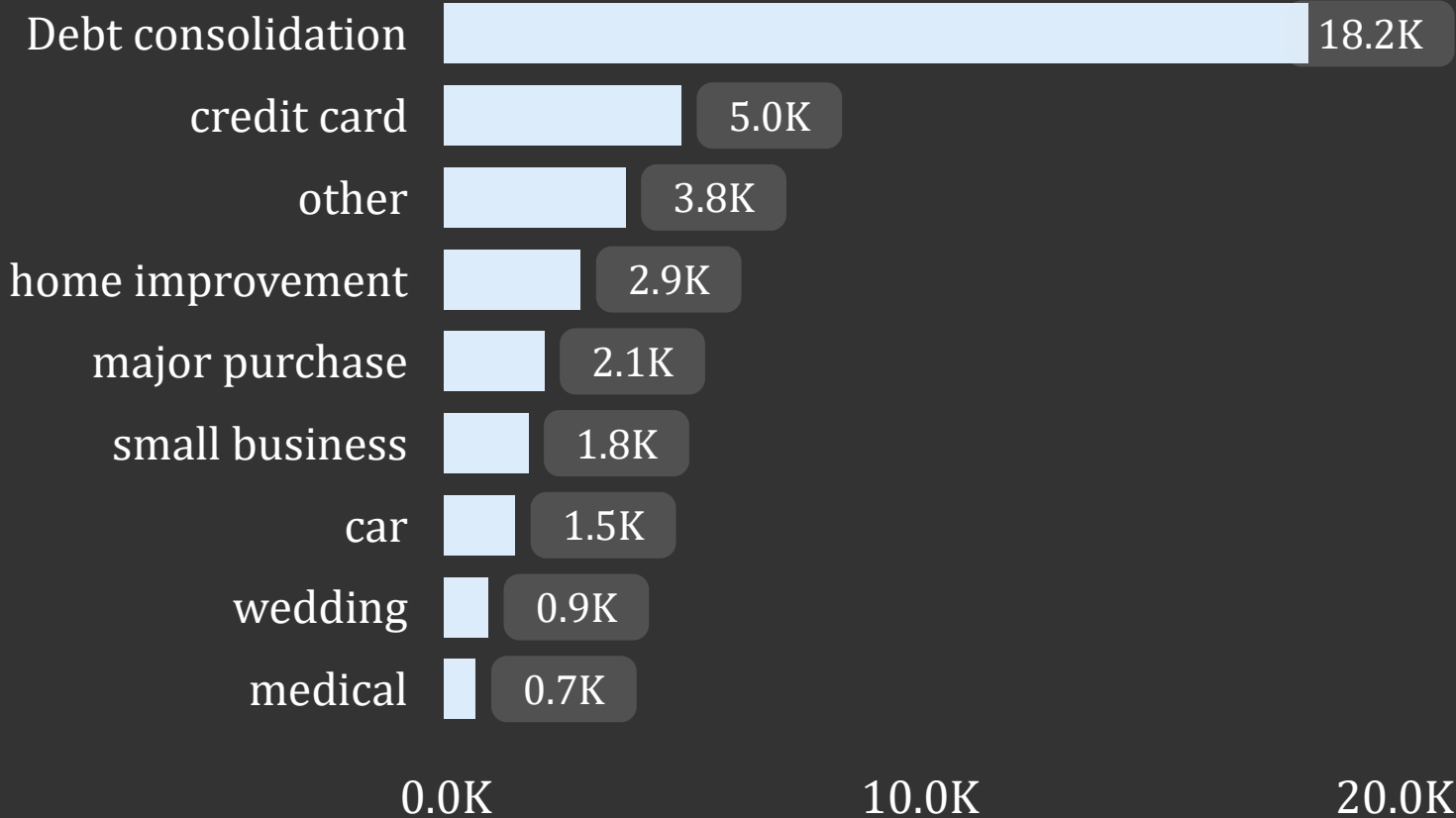
36 months 60 months



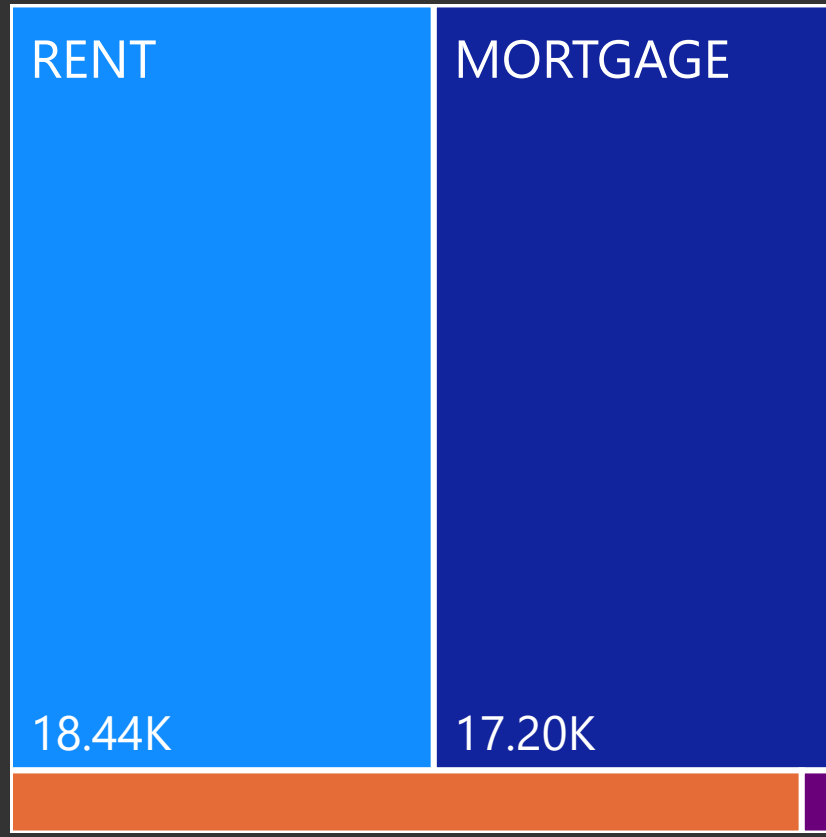
Total Loan Applications by Employee Length



Total Loan Applications by Purpose



Total Loan Applications by Home Ownership





Bank Loan Report | Details



Summary

Overview

Details

Total Loan Applicati... ▾

State
All ▾

Grade
All ▾

Purpose
All ▾

Total Loan Applications

38.58K

MTD
4.31K

MoM
6.9%

Total Funded Amount

\$435.76M

MTD
\$53.98M

MoM
13.0%

Total Received Amount

\$473.07M

MTD
\$58.07M

MoM
15.8%

Avg Interest Rate

12.05%

MTD
12.4%

MoM
3.47%

Total Loan Applications

13.33%

MTD
13.7%

MoM
2.73%

ID	Purpose	Home Ownership	Grade	Sub Grade	Issue Date	Funded Amount	Interest Rate	Installement	Received Amount
60990561	Debt consolidation	RENT	B	B5	Saturday, December 11, 2021	\$800,825	7.36	22,689.42	\$850,331
63190957	Debt consolidation	RENT	B	B3	Thursday, November 11, 2021	\$731,800	7.26	22,220.72	\$846,714
37923397	Debt consolidation	MORTGAGE	B	B4	Thursday, November 11, 2021	\$721,500	4.72	18,553.60	\$828,972
32876570	Debt consolidation	MORTGAGE	C	C2	Monday, October 11, 2021	\$591,175	4.85	15,166.33	\$742,208
33062285	Debt consolidation	MORTGAGE	B	B5	Saturday, September 11, 2021	\$671,850	4.63	16,662.00	\$735,252
34665881	Debt consolidation	MORTGAGE	B	B5	Monday, October 11, 2021	\$631,950	4.57	17,046.79	\$705,967
33340963	Debt consolidation	MORTGAGE	B	B3	Saturday, September 11, 2021	\$631,850	4.28	15,808.46	\$693,263
41321087	Debt consolidation	MORTGAGE	A	A4	Thursday, November 11, 2021	\$627,650	3.24	19,318.75	\$689,528
31517349	Debt consolidation	MORTGAGE	C	C2	Thursday, November 11, 2021	\$556,025	4.42	14,917.41	\$665,988
42723137	Debt consolidation	MORTGAGE	B	B3	Thursday, November 11, 2021	\$618,375	4.92	16,424.42	\$664,371
26590343	Debt consolidation	MORTGAGE	B	B4	Monday, October 11,	\$570,250	3.48	14,327.92	\$647,771