

Bank Loan Report | Summary



Summary

Overview

Verification Status

All

Purpose

All

Grade

All

Total Loan Applications

38.6K

MTD
4.31K

MoM
6.91%

Total Funded Amount

\$ 435.8M

MTD
\$ 53.98M

MoM
13.04%

Total Received Amount

\$ 473.1M

MTD
\$ 58.1M

MoM
15.84%

Avg Intrest Rate

12.05%

MTD
12.36%

MoM
3.47%

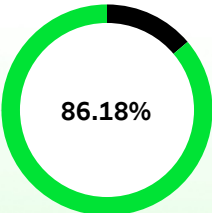
Avg DTI

13.33%

MTD
13.67%

MoM
2.73%

Good Loan Issued



86.18%

Bad Loan
Good Loan

Good Loan Application

33,243

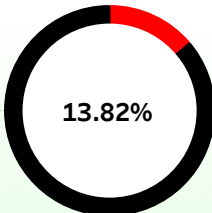
Good Loan Funded Amount

\$ 370.22M

Good Loan Received Amount

\$ 435.79M

Bad Loan Issued



13.82%

Bad Loan
Good Loan

Bad Loan Application

5,333

Bad Loan Funded Amount

\$ 65.53M

Bad Loan Received Amount

\$ 37.28M

Loan Status

Loan Status	Total loan Applications	Total Received Amount	Total Funded Amount	MTD Funded Amount	MTD Received Amount	Avg DTI	Avg Intrest Rate
Charged Off	5.33K	\$ 37.28M	\$ 65.53M	\$ 8.73M	\$ 5.32M	14.00%	13.88%
Current	1.10K	\$ 24.20M	\$ 18.87M	\$ 3.95M	\$ 4.93M	14.72%	15.10%
Fully Paid	32.15K	\$ 411.59M	\$ 351.36M	\$ 41.30M	\$ 47.82M	13.17%	11.64%
Grand Total	38.58K	\$ 473.07M	\$ 435.76M	\$ 53.98M	\$ 58.07M	13.33%	12.05%

Bank Loan Report | Overview



Summary

Overview

Select Measures
Total Funded Amount

Verification Status
All

Purpose
All

Grade
All

Total Loan Applications

38.6K

MTD
4.31K

MoM
6.91%

Total Funded Amount

\$ 435.8M

MTD
\$ 53.98M

MoM
13.04%

Total Received Amount

\$ 473.1M

MTD
\$ 58.1M

MoM
15.84%

Avg Intrest Rate

12.05%

MTD
12.36%

MoM
3.47%

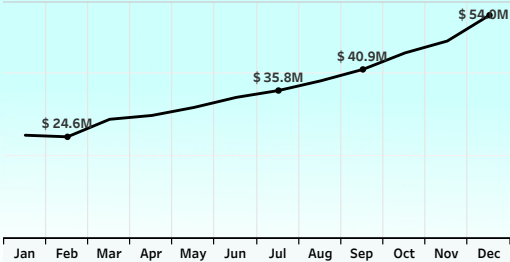
Avg DTI

13.33%

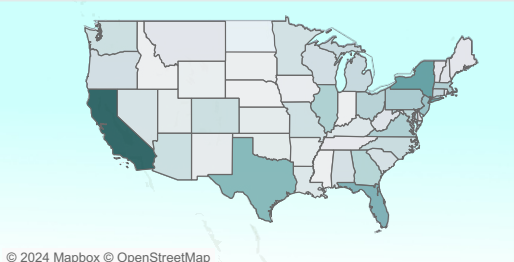
MTD
13.67%

MoM
2.73%

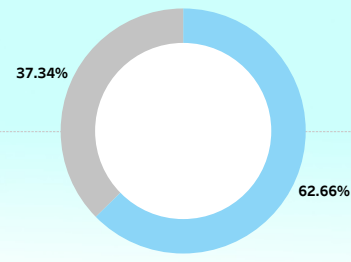
Total Funded Amount By Month




Total Funded Amount By State



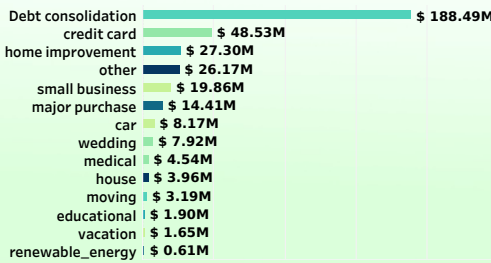
Total Funded Amount By Term



Total Funded Amount By Employee Length



Total Funded Amount Employee Length



Total Funded Amount By Home Ownership

