



Total Sales
769M



Quantity
19K



Transactions
4K



Average
40K



Mobile Model

All

Payment Method

All

Day Name

All

Brand

All

January

February

March

April

May

June

July

August

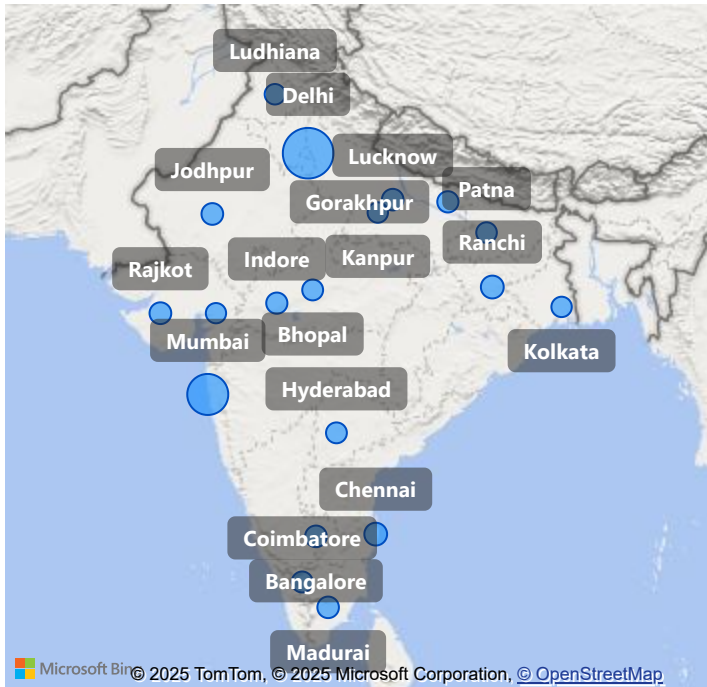
September

October

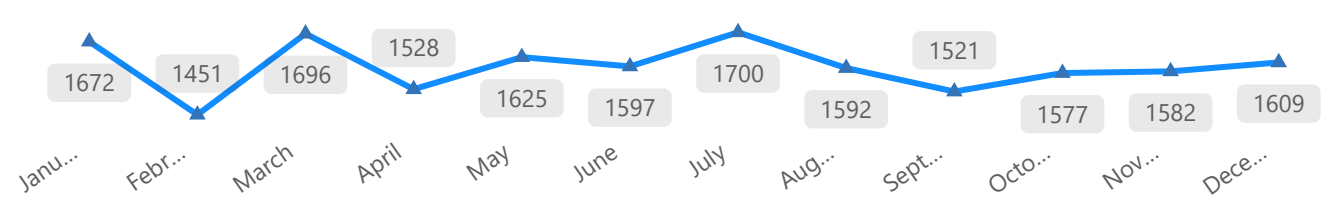
November

December

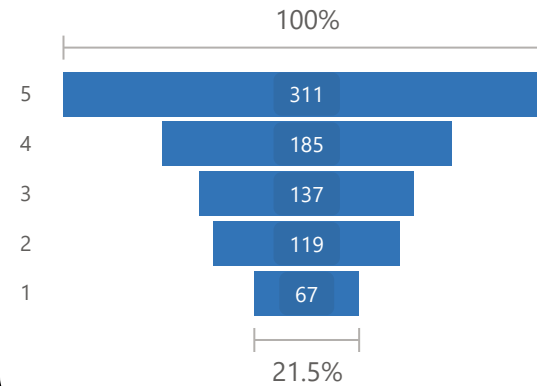
Total Sales by City



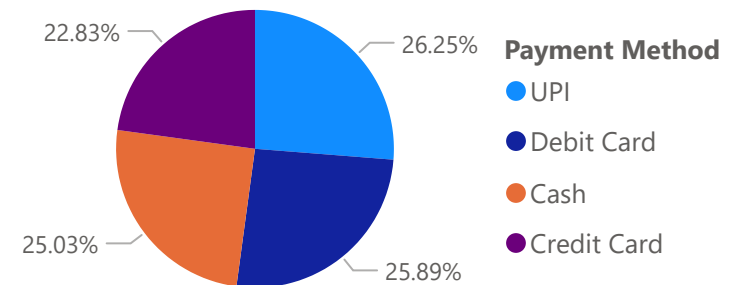
Quantity by Month



Customer Ratings



Transactions by Payment Method



Brand	Total Sales	Quantity	Transactions
Apple	161,615,729.97	3932	783
OnePlus	153,719,438.84	3830	768
Samsung	160,038,054.50	3923	775
Vivo	150,078,427.83	3801	766
Xiaomi	143,753,336.83	3664	743

Total Sales by Mobile Model

