

HR ANALYTICS DASHBOARD

Education
All

Employee Count

1,470

Attrition Count

237

Active Employees

1,233

Attrition rate

16.12%

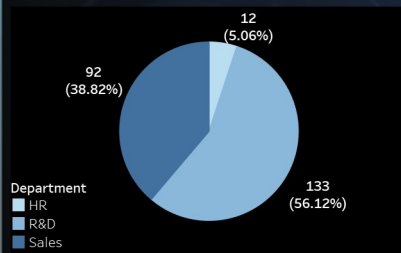
Avg. Age

37

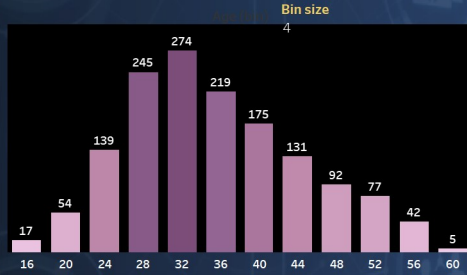
Attrition by Gender



Department wise Attrition



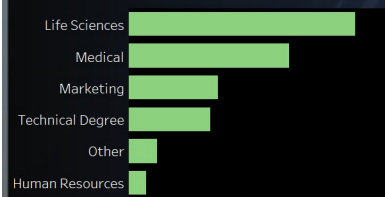
No of Employee by Age Group



Job Satisfaction Rating

Job Role	1	2	3	4	Grand To..
Healthcare Repre..	17	20	54	40	131
Human Resources	4	13	19	16	52
Laboratory Techni..	53	69	74	63	259
Manager	11	39	27	25	102
Manufacturing Di..	28	35	49	33	145
Research Director	12	20	31	17	80
Research Scientist	46	63	90	93	292
Sales Executive	85	102	66	73	326
Sales Representat..	24	13	21	25	83
Grand Total	280	374	431	385	1,470

Education field wise Attrition



Attrition rate by Gender for different Age Group

