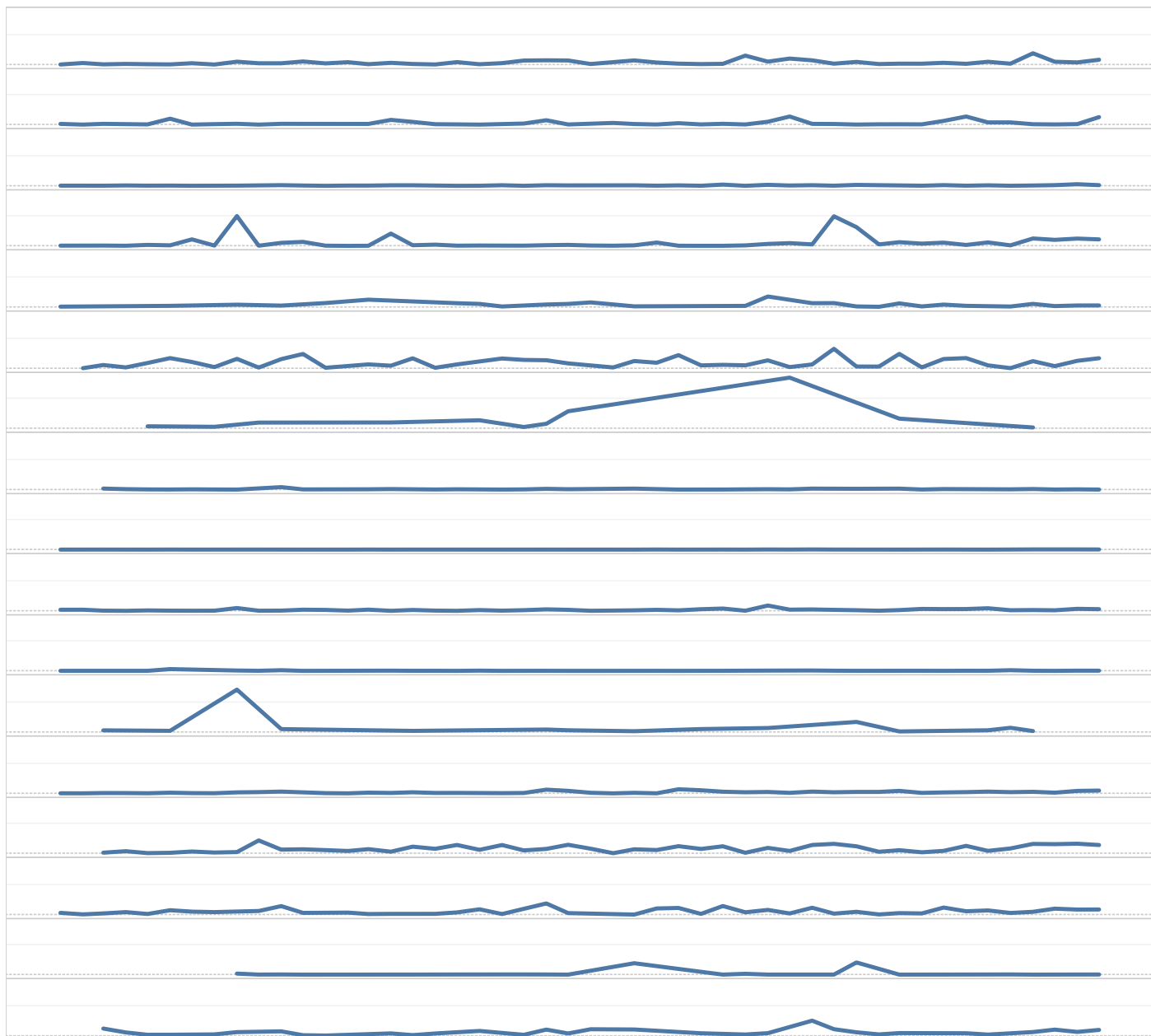


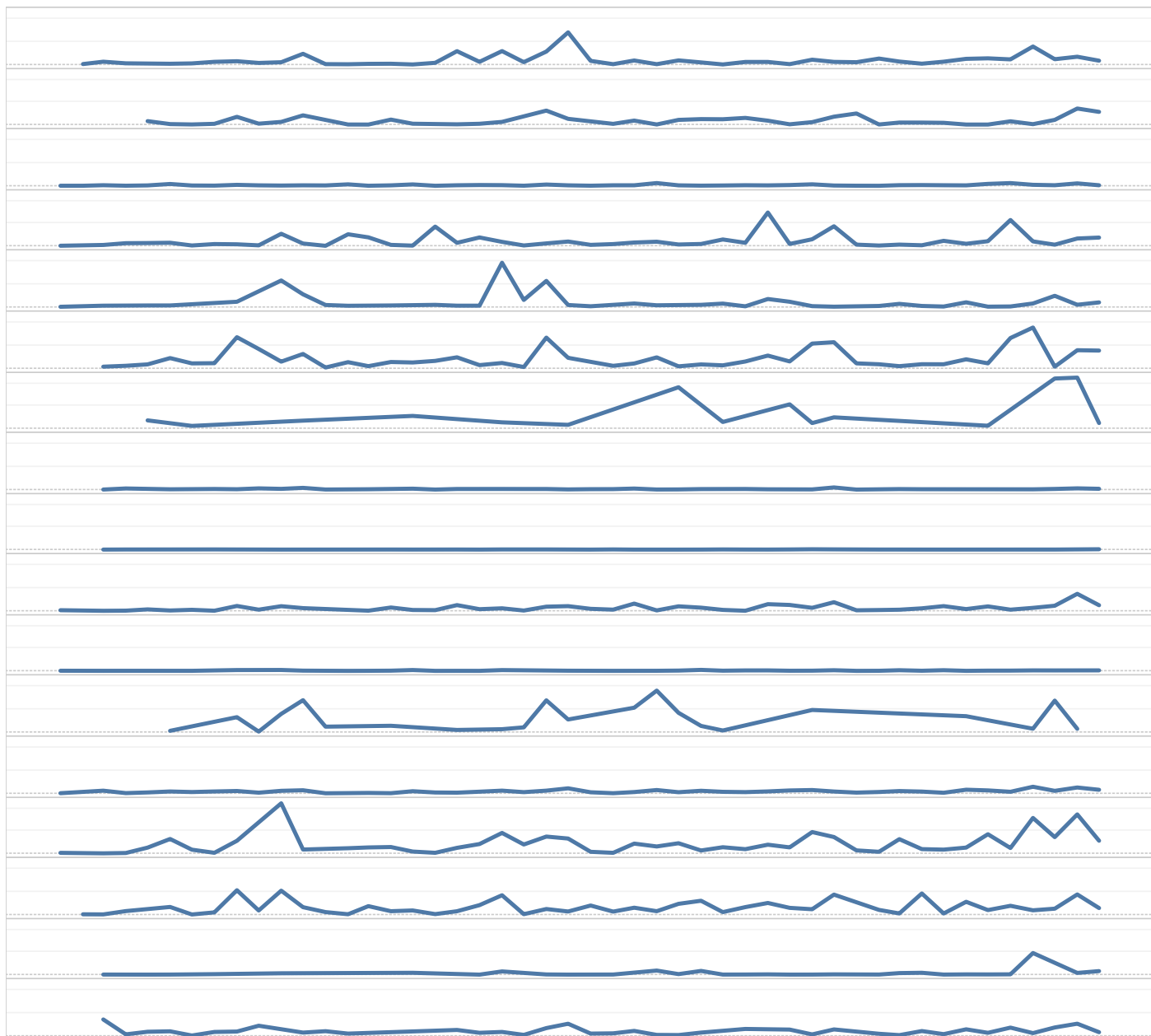
Avg_sales_per_order	216
Count of Orders	2,323
Number_of_customers	629
Number_of_orders	1,175
Number_of_prod_sales	1,310
Total Sales	501,240

Avg_sales_per_order	238	First_order_date
Count of Orders	2,848	■ 1/5/2014
Number_of_customers	674	
Number_of_orders	1,401	
Number_of_prod_sales	1,422	
Total Sales	678,781	

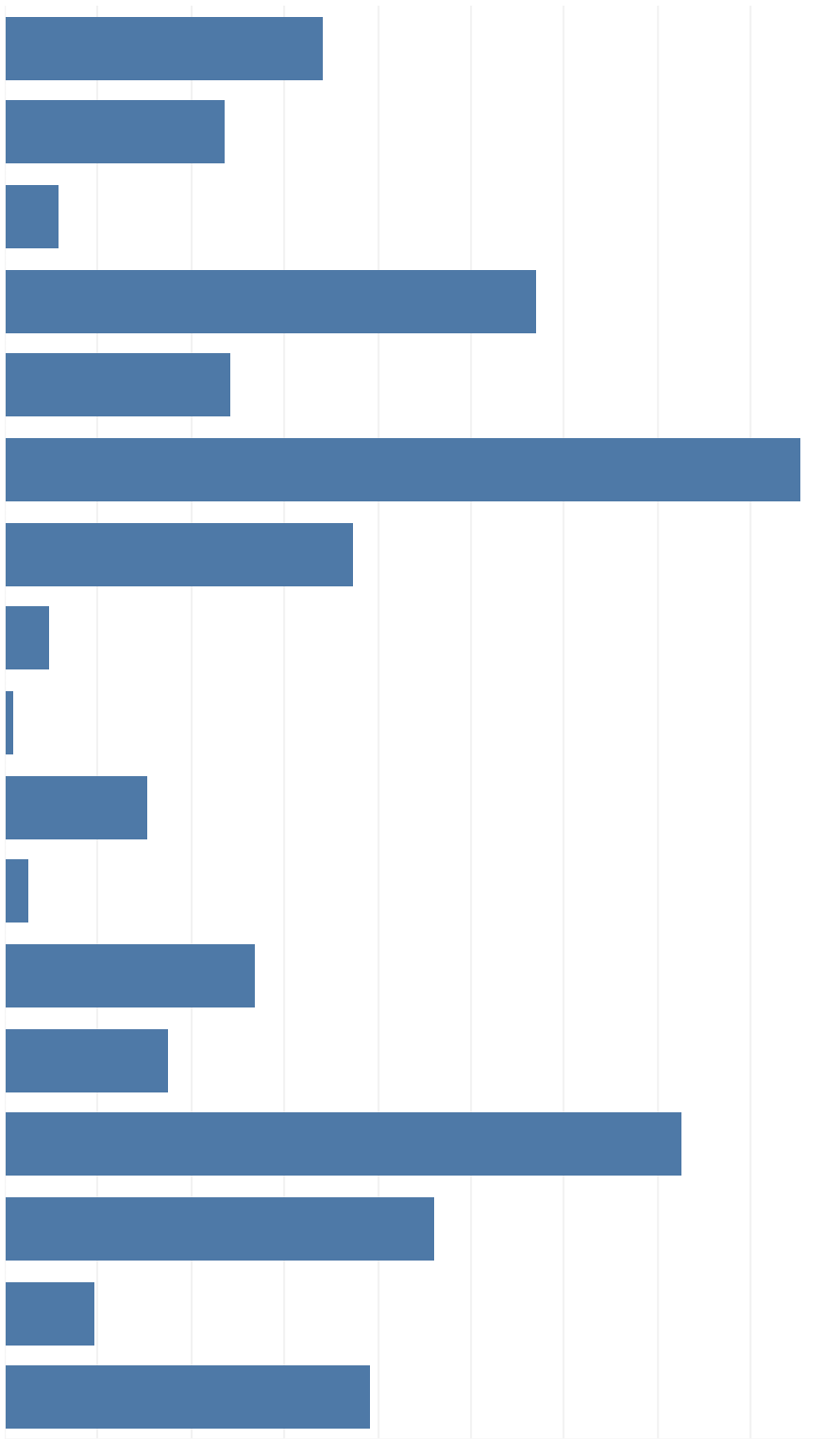
Sub-Category	Total Sales	Min_Sales	Max_Sales
Accessories	33,956	2	1,929
Appliances	23,582	0	2,405
Art	5,765	1	210
Binders	56,923	1	9,893
Bookcases	24,157	68	2,396
Chairs	85,231	27	3,505
Copiers	37,260	320	17,500
Envelopes	4,637	2	605
Fasteners	778	2	58
Furnishings	15,254	2	1,336
Labels	2,451	2	492
Machines	26,797	84	8,160
Paper	17,492	4	629
Phones	72,403	6	2,736
Storage	45,930	9	1,555
Supplies	9,467	2	4,164
Tables	39,155	67	2,679

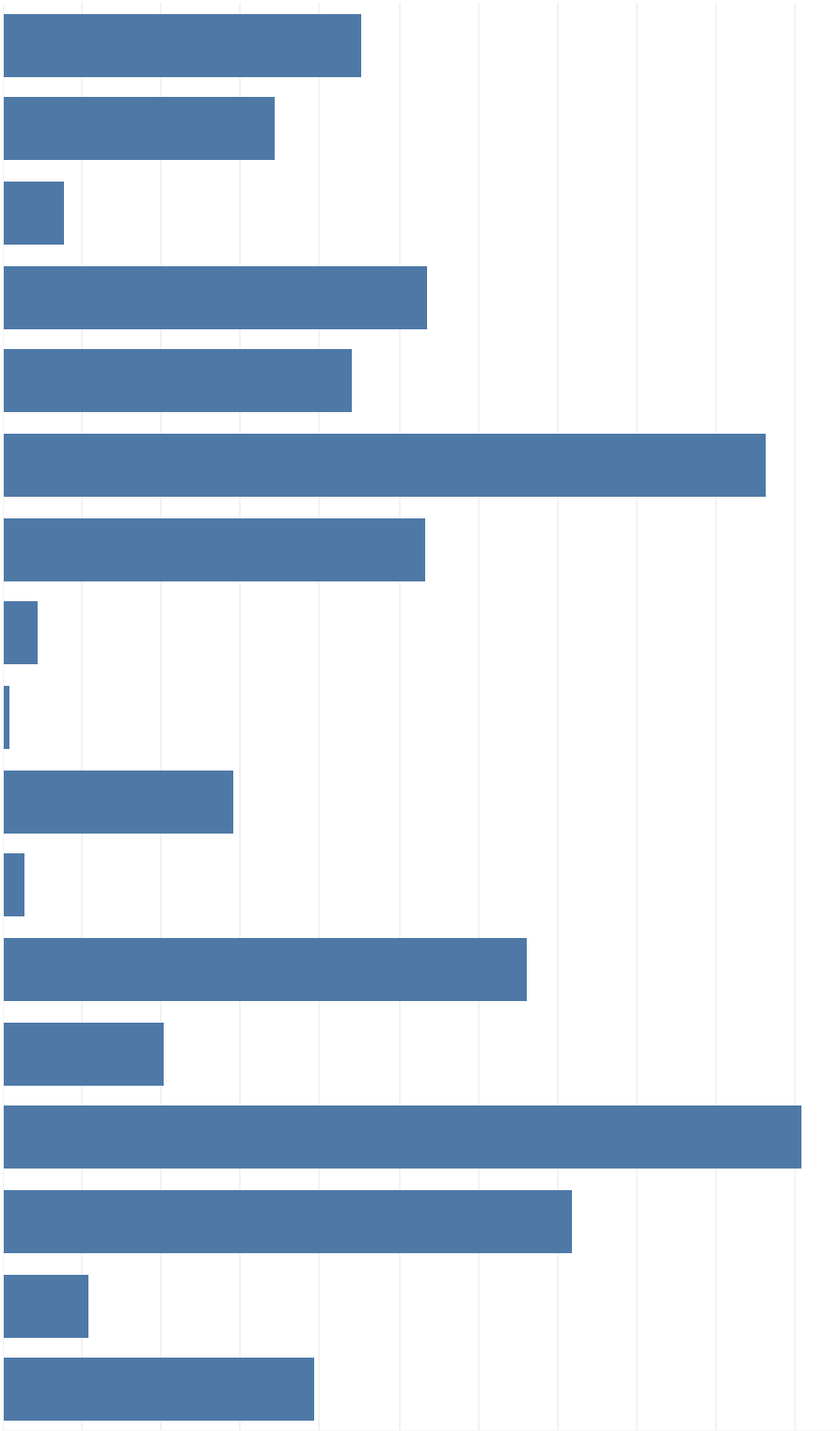
Sub-Category	Total Sales	Min_Sales	Max_Sales
Accessories	167,380	1	3,347
Appliances	107,532	0	2,625
Art	27,119	1	1,113
Binders	203,413	1	9,893
Bookcases	114,880	35	4,405
Chairs	328,449	27	4,416
Copiers	149,528	300	17,500
Envelopes	16,476	2	605
Fasteners	3,024	1	93
Furnishings	91,705	2	1,336
Labels	12,486	2	786
Machines	189,239	12	22,638
Paper	78,479	3	734
Phones	330,007	3	4,549
Storage	223,844	4	2,934
Supplies	46,674	2	8,188
Tables	206,966	24	4,298











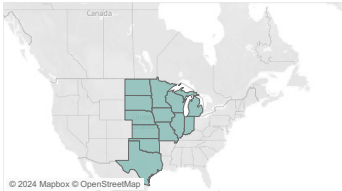
Sales Comparison by region

Primary Region

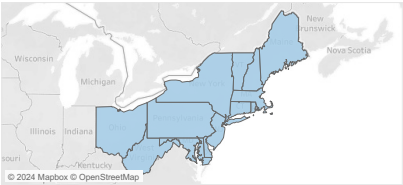
Secondary Region

Central

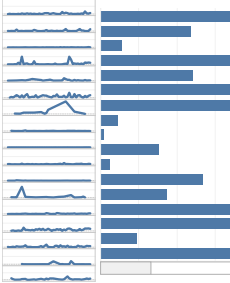
First Order Date	01/03/2014
Avg_sales_per_order	215
Count of Orders	2,323
Number_of_customers	629
Number_of_orders	1,175
Number_of_prod_sales	1,310
Total Sales	501,240



First Order Date	01/05/2014
Avg_sales_per_order	238
Count of Orders	2,848
Number_of_customers	674
Number_of_orders	1,401
Number_of_prod_sales	1,422
Total Sales	678,781



Sub-Category	Total Sales	Min_Sales	Max_Sales
Accessories	33,956	2	1,929
Appliances	23,582	0	2,405
Art	5,765	1	210
Binders	56,923	1	9,893
Bookcases	24,157	68	2,396
Chairs	85,231	27	3,505
Copiers	37,260	320	17,500
Envelopes	4,637	2	605
Fasteners	778	2	58
Furnishings	15,254	2	1,336
Labels	2,451	2	492
Machines	26,797	84	8,160
Paper	17,492	4	629
Phones	72,403	6	2,736
Storage	45,930	9	1,555
Supplies	9,467	2	4,164
Tables	39,155	67	2,679



Sub-Category	Total Sales	Min_Sales	Max_Sales
Accessories	167,380	1	3,347
Appliances	107,532	0	2,625
Art	27,119	1	1,113
Binders	203,413	1	9,893
Bookcases	114,880	35	4,405
Chairs	328,449	27	4,416
Copiers	149,528	300	17,500
Envelopes	16,476	2	605
Fasteners	3,024	1	93
Furnishings	91,705	2	1,336
Labels	12,486	2	786
Machines	189,239	12	22,638
Paper	78,479	3	734
Phones	330,007	3	4,549
Storage	223,844	4	2,934
Supplies	46,674	2	8,188
Tables	206,966	24	4,298

