

# Credit Card Transaction Report

Q4

Q3

Q2

Q1

week\_start\_date

All

revenue

57M

Total intrest

8.0M

Trans Amount

46M

cont

667K

(Blank)

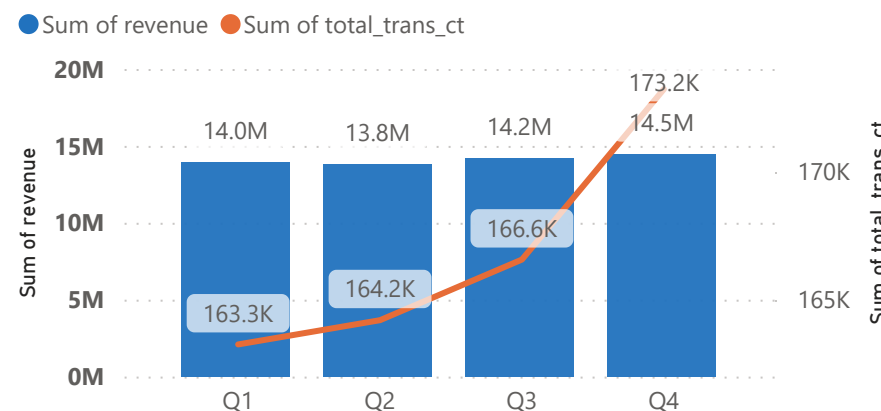
Med

Low

High

card_category	Sum of revenue	Sum of total_trans_amt	Sum of intrest_earned
Blue	47188612	37840749	6,614,172.62
Silver	5659109	4647596	821,922.98
Gold	2533682	2091362	384,755.16
Platinum	1135608	953314	161,629.05
<b>Total</b>	<b>56517011</b>	<b>45533021</b>	<b>7,982,479.81</b>

QTR revenue and Sum of total\_trans\_ct by qtr



Gold

Silver

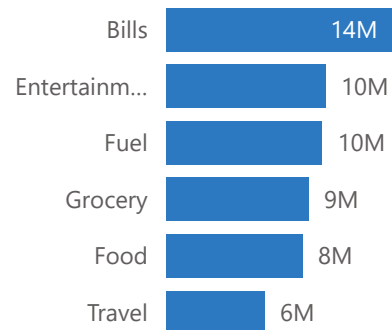
Blue

Platin...

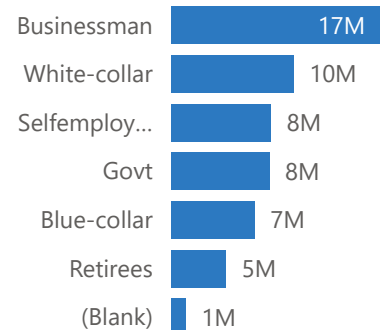
F

M

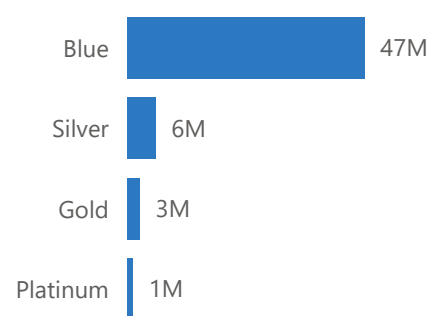
revenue by exp\_type



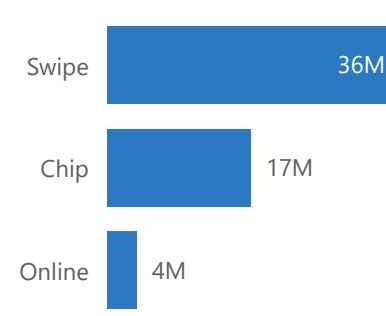
revenue by Customer Job



revenue by Card category



revenue by Use Chips



revenue by education level

