

# Credit Card Transaction Report

Revenue

\$55M

Total Amount

45M

Total Interest

7.84M

Count

10K

Q4

Q3

Q2

Q1

F

M

Week\_Start\_Date

All

Silver

Blue

Gold

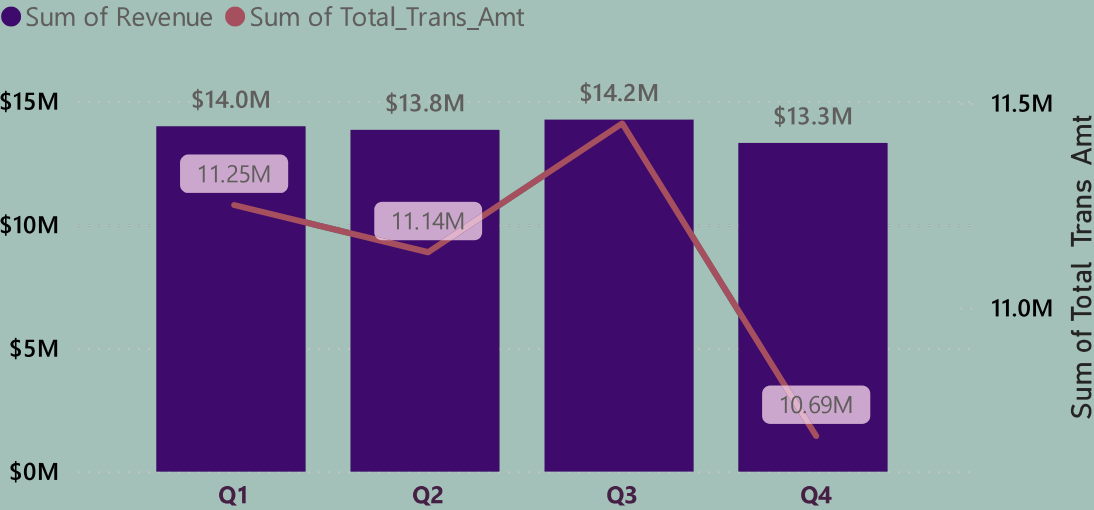
Platinum

high

Low

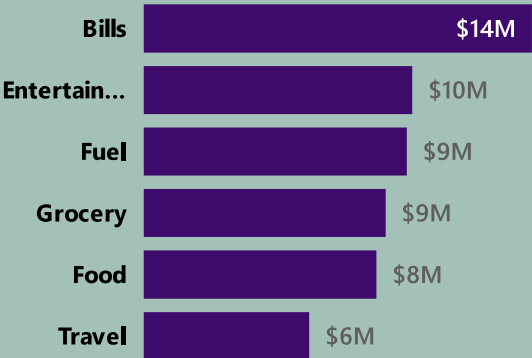
medium

QTR Revenue and Total trans count

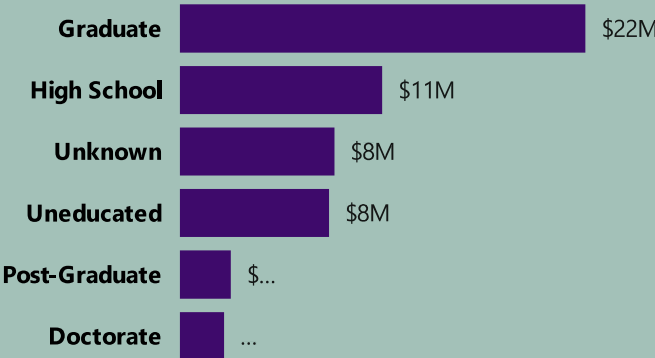


Card_Categor	Sum of Revenue	Sum of Interest_Earned	Sum of Total_Trans_Amt
Blue	\$46,139,398	6,495,887.74	36957875
Silver	\$5,586,332	812,081.28	4586746
Gold	\$2,454,072	373,784.16	2024078
Platinum	\$1,135,608	161,629.05	953314
Total	\$55,315,410	7,843,382.23	44522013


Revenue by Exp Type



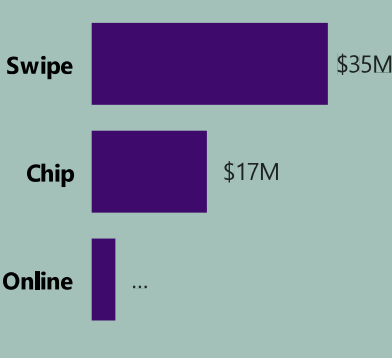
Revenue by Education



Revenue Card Type



Revenue by Chip



# Credit Card Customer Report

Revenue  
\$55M

Total Income  
576M

Total Interest  
7.84M

CSS  
3.19

M

\$30M

F

\$25M

Silver

Blue

Gold

Platinum

Customer_Job	Sum of Income	Sum of Revenue	Sum of Interest_Earned
Businessman	186959919	\$17,387,832	2,539,390.31
White-collar	103930055	\$10,114,656	1,441,073.93
Selfemployed	75313288	\$8,261,758	1,119,741.81
Govt	88773989	\$8,111,701	1,160,016.37
Total	575914439	\$55,315,410	7,843,382.23

Personal Loan holders

10.11K

state\_cd

All

Week\_Start\_Date

All

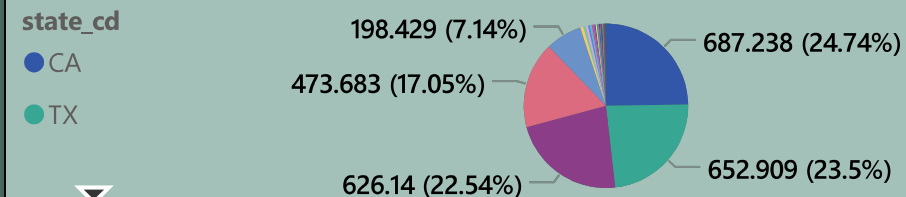
Q4

Q3

Q2

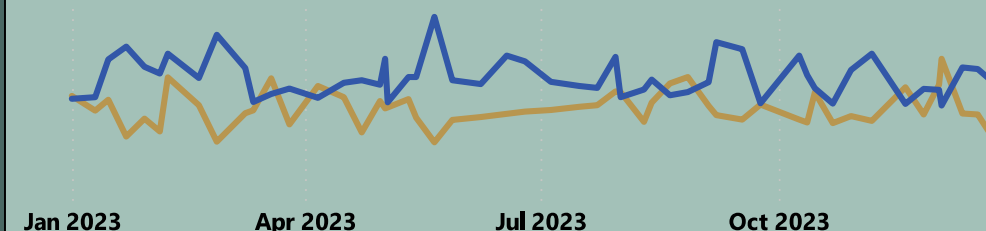
Q1

Avg\_Utilization\_Ratio by state\_cd



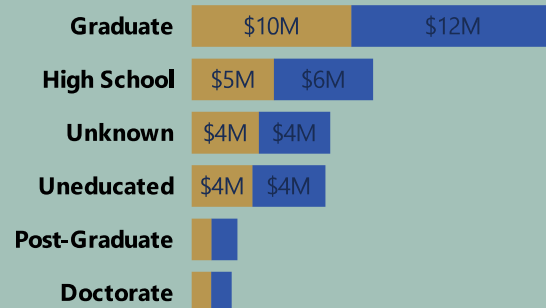
Revenue by Week

Gender ● F ● M



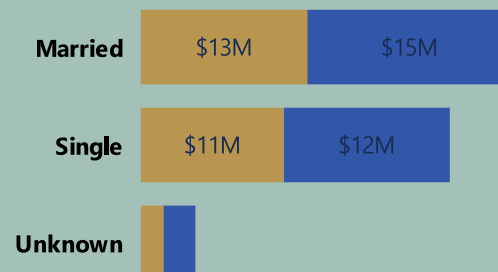
Revenue by Education

Gender ● F ● M



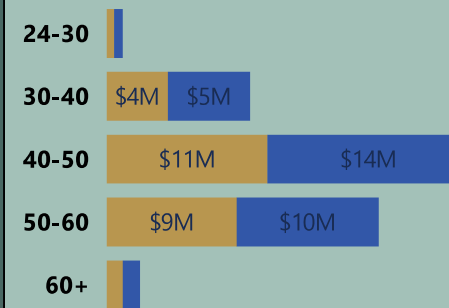
Revenue by Marital Status

Gender ● F ● M



Revenue by Age group

Gender ● F ● M



Revenue by Dependent

Gender ● F ● M

