



Tata Open
3.28M

Tata Close
3.28M

Tata High
3.32M

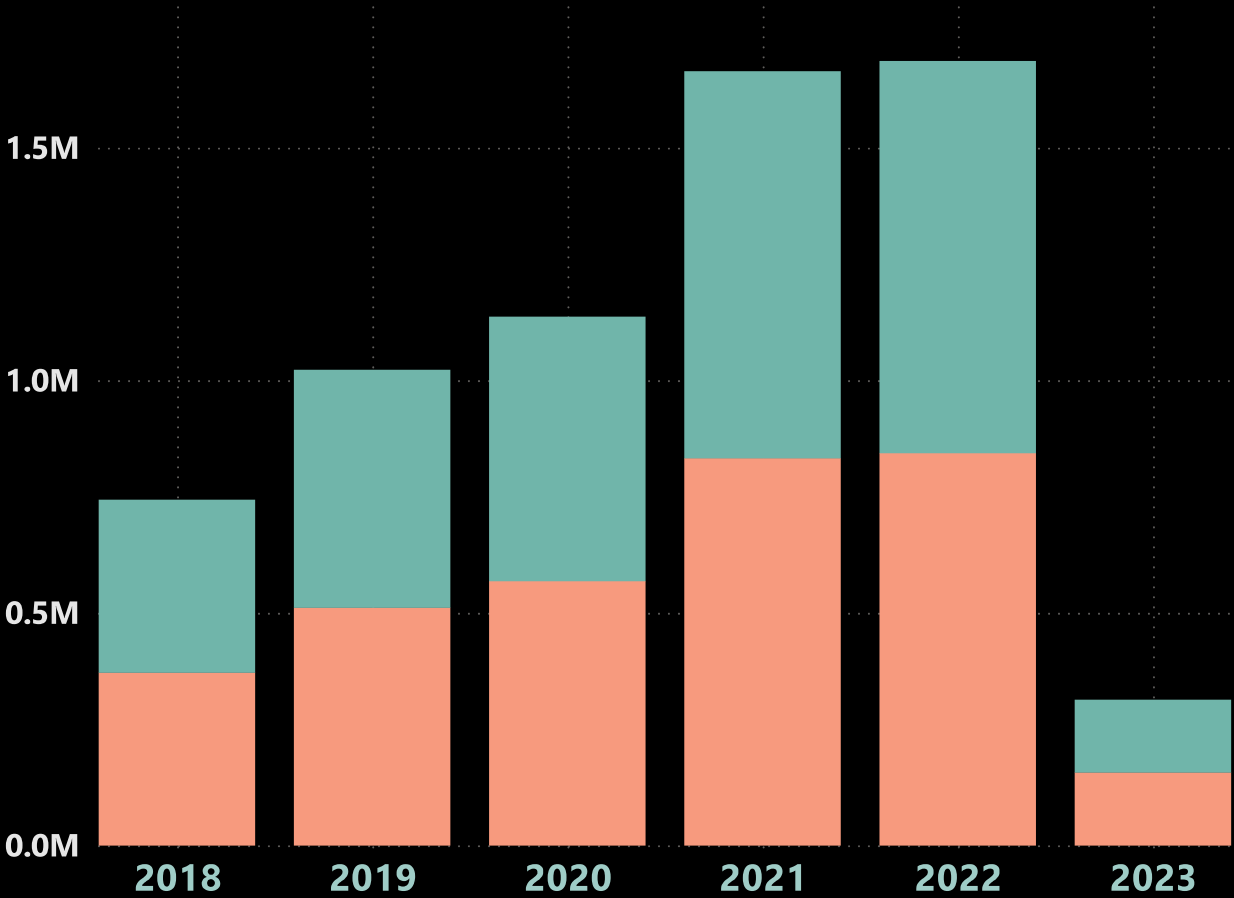
Tata Low
3.25M

YEAR

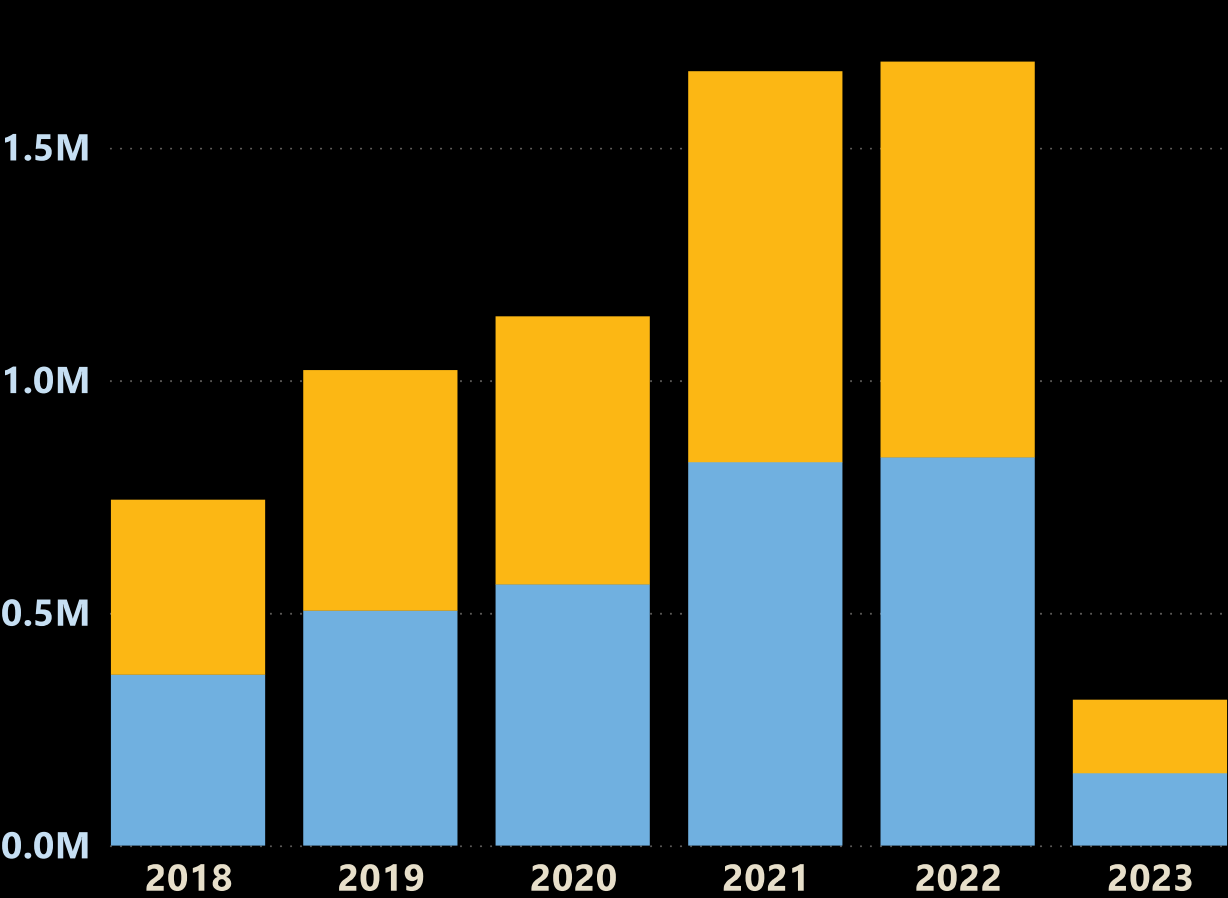
2018

2023

Sum of Tata Open Sum of Tata Close

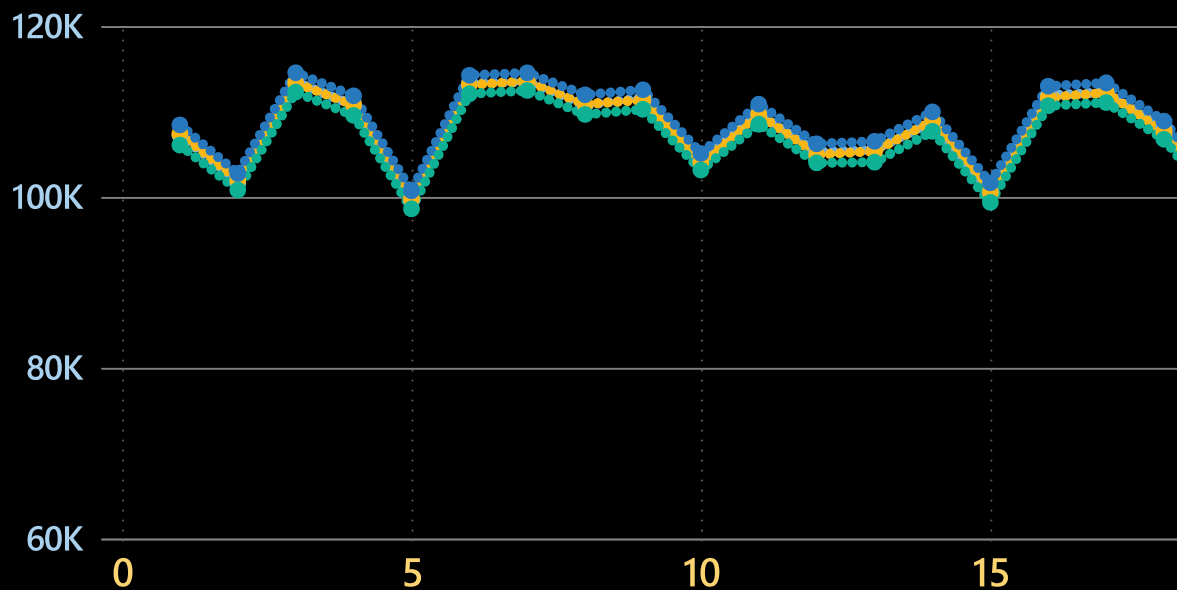


Sum of Tata Low Sum of Tata High



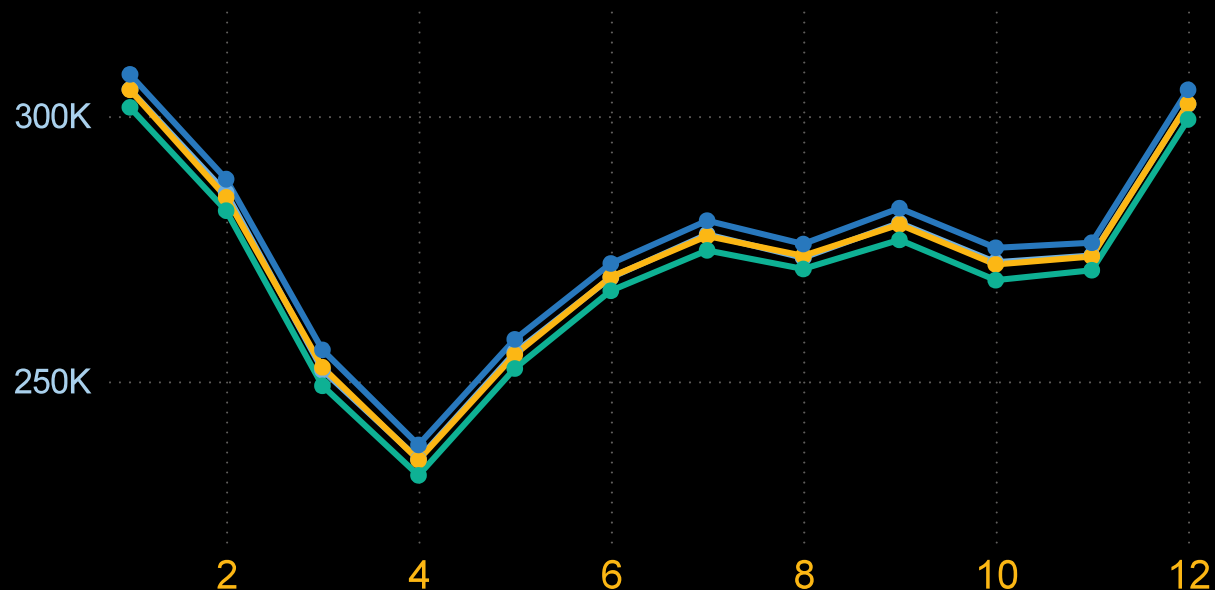
TCS Stock Day

● Sum of Tata Open ● Sum of Tata Close ● Sum of Tata High ● Sum of Tata Low



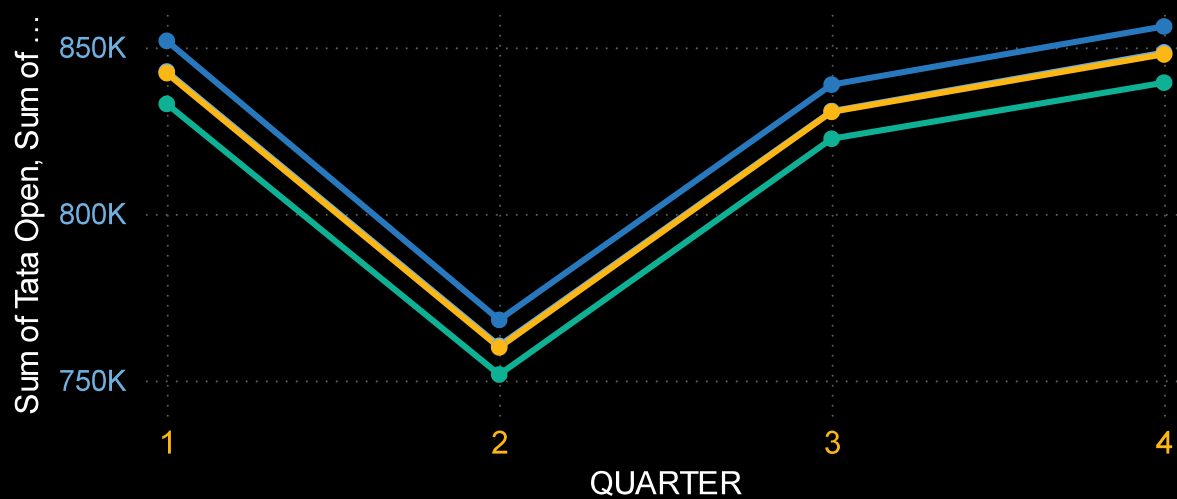
TCS Stock Month

● Sum of Tata Open ● Sum of Tata Close ● Sum of Tata High ● Sum of Tata Low



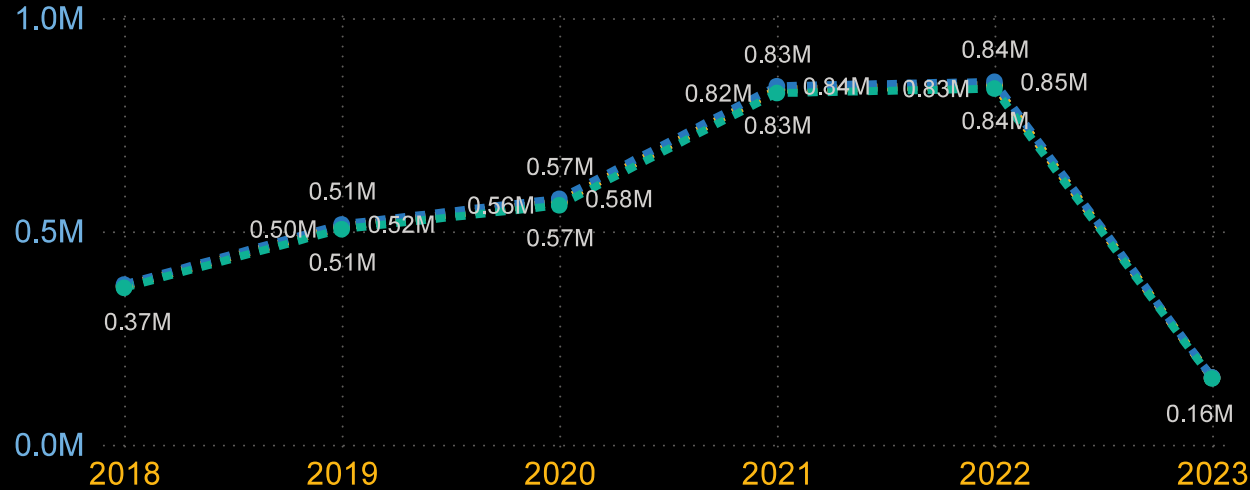
TCS Stock Quarter

● Sum of Tata Open ● Sum of Tata Close ● Sum of Tata High ● Sum of Tata Low



TCS Stock Year

● Sum of Tata Open ● Sum of Tata Close ● Sum of Tata High ● Sum of Tata Low



Year	Quarter	Month	Day	Sum of Tata Open	Sum of Tata High	Sum of Tata Low	Sum of Tata Close
2018	Qtr 1	March	9	1,502.50	1,531.60	1,488.60	1,517.05
2018	Qtr 1	March	12	1,521.50	1,541.95	1,517.75	1,526.07
2018	Qtr 1	March	13	1,462.45	1,469.85	1,436.00	1,443.40
2018	Qtr 1	March	14	1,446.47	1,461.53	1,437.53	1,443.45
2018	Qtr 1	March	15	1,447.50	1,451.28	1,427.80	1,434.85
2018	Qtr 1	March	16	1,434.40	1,436.00	1,402.50	1,412.85
2018	Qtr 1	March	19	1,414.50	1,424.00	1,410.00	1,415.50
2018	Qtr 1	March	20	1,410.00	1,436.60	1,409.50	1,432.43
2018	Qtr 1	March	21	1,436.25	1,442.15	1,425.00	1,428.38
2018	Qtr 1	March	22	1,429.97	1,437.97	1,411.28	1,415.68
2018	Qtr 1	March	23	1,401.00	1,417.05	1,399.03	1,409.07
2018	Qtr 1	March	26	1,409.50	1,413.70	1,390.78	1,408.50
2018	Qtr 1	March	27	1,412.50	1,431.50	1,411.53	1,423.85
2018	Qtr 1	March	28	1,417.95	1,437.50	1,412.50	1,424.57
2018	Qtr 2	April	2	1,420.00	1,457.00	1,420.00	1,454.82
2018	Qtr 2	April	3	1,446.05	1,464.95	1,446.05	1,455.63
2018	Qtr 2	April	4	1,464.72	1,467.00	1,446.00	1,455.45
2018	Qtr 2	April	5	1,463.28	1,481.88	1,460.18	1,478.97
2018	Qtr 2	April	6	1,477.00	1,480.00	1,463.28	1,475.15
2018	Qtr 2	April	9	1,469.85	1,481.75	1,457.50	1,461.95
2018	Qtr 2	April	10	1,462.85	1,478.63	1,462.85	1,468.80
2018	Qtr 2	April	11	1,475.30	1,512.50	1,472.80	1,507.07
2018	Qtr 2	April	12	1,505.00	1,575.00	1,503.97	1,569.63
2018	Qtr 2	April	13	1,575.00	1,620.40	1,566.05	1,576.65
2018	Qtr 2	April	16	1,558.00	1,599.97	1,555.38	1,593.82
Total				3,282,408.75	3,315,146.94	3,246,703.48	3,280,687.32