

E-commerce Sale Dashboard

Sum of Amount

438K

Sum of
Quantity

5615

Sum of Profit

37K

AOV

121K

Qtr 1

Qtr 2

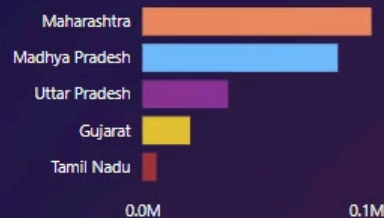
Qtr 3

Qtr 4

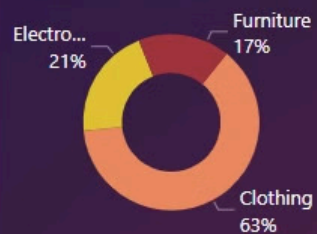
State

All

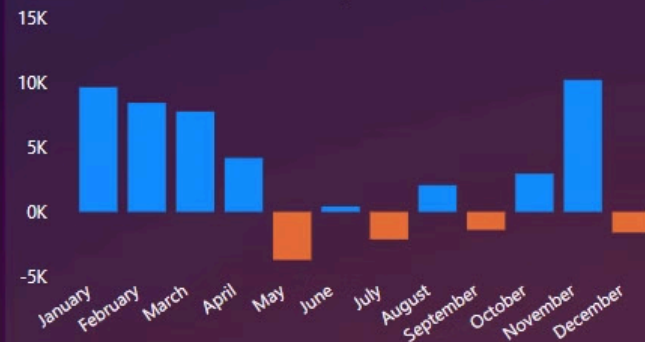
Top 5 State



Quantity by Category



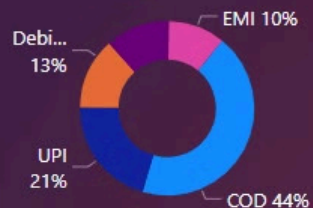
Profit by Month



Sum of Amount by CustomerName



Quantity by PaymentMode



Profit by Sub-Category

