

# MovieTech

## Grip-Equipment

... you can rely on!



## Products & Accessories

Version: 11/2020



**Dollies | Cranes | Slider | Tracks | Accessories**

## ABOUT US

For more than 25 years, the name MovieTech stands for professional film equipment.

Our aim is to find optimal solutions to move the camera and facilitate the work on the film set by providing highly functional and reliable products.

To keep this promise, our products are carefully developed and manufactured in our factory in Munich. In order to meet the needs and desires of our customers and to cope with the changing conditions of the market, we cooperate constantly with end users, rental companies and universities.

We offer a wide range of accessories that can be combined with each other and used with a large variety of products. Due to this we are able to achieve a wide variety of applications and combinations.

By providing reliable maintenance and rapid repair services we further help you to prevent interruptions and keep downtimes short. Thanks to a large network of dealers, distributors and rentals, our products can be purchased or rented worldwide. You will find MovieTech equipment on film sets almost anywhere in the world.

The product range of the MovieTech brand includes camera cranes, dollies, remote heads and track systems.

Additionally, we offer lightweight equipment for broadcast and video under the brand ABC Products.

Please visit our ABC Products's website for more information.

MTS Media Technical System s.r.o. is also part of the MovieTech family, offering premium solutions and services in the field of studio and stage technology.

MovieTech is therefore active in the manufacturing of products for the whole media market ranging from film and broadcast to video and studio equipment.

MovieTech AG  
Martin-Kollar-Str. 9  
81829 München  
Germany

Tel.: +49(0)89-43 68 91 3  
Fax: +49(0)89-43 68 91 55



Visit our Websites:

**[www.movietech.de](http://www.movietech.de)**

**[www.abc-products.de](http://www.abc-products.de)**

**[www.mts-germany.com](http://www.mts-germany.com)**

**PRICE LIST CONTENT**

2	ABOUT US
4 - 6	MAGNUM DOLLY
7 - 8	ALPHA DOLLY
9 - 10	4 x 4 DOLLY
11	SPRINTER DOLLY
12 - 13	SCOOTER DOLLY
14 - 15	GRIP KIT
16	MOVIE JIB
17	MINI JIB
18	DUO JIB
19	JIB 100
20 - 27	KIRIN CRANE - Remote, Platform, Jib, CRANE DOLLIES
28 - 29	CRANE 120 AND CRANE DOLLIES
30 - 31	REMOTE HEAD P10, PELÉ AND ALEX
32 - 33	MASTER TRACK AND MOVIE TRACK
34 - 35	4 WAY LEVELLERS AND 3 WAY LEVELLERS
36 - 39	GENERAL ACCESSORIES
40 - 41	TRANSPORT CASES AND ROSTRUMS

# THE LEGENDARY MAGNUM DOLLY

MAGNUM DOLLY

## MAGNUM DOLLY

### YOUR TRUSTED COMPANION ON EVERY SET!

The Magnum Dolly is a trusted workhorse.

The quality of the Magnum is the result of decades of technical experience and constant improvement in every detail of its construction. The Dolly has reached an unrivalled level of precision and reliability.

We know how important it is that your equipment does not fail on the set even in the most adverse shooting conditions.

### MADE IN GERMANY

We proudly manufacture our camera support equipment for movie makers around the world in our factory in Munich, Germany. Our motto is "Grip Equipment you can rely on" and in order to meet the highest standards demanded by our customers we do this with great passion and care.

#### Technical features:

- lift capacity: 250kg (551 lb)
- column height min/max: 80cm / 148cm
- weight: 140kg
- Number of lifts on full batteries: > 500 lifts































\*\*The photo does not correspond to the standard delivery package.

### 2000-OSET Magnum Dolly System


2000-0	1 x Magnum Dolly Column
1000-300	1 x Magnum Base Dolly incl. steering rod (standard)
2003-0	2 x 24 V Battery
2058-0	2 x Dolly Seat Round
2008-0000A	1 x Hand Control
2052-0	1 x Seat Adaptor
1200-250	1 x Combi-Wheels (Studio-/track wheels)
1040-0	1 x Hand control holder
1010-0	1 x Steering rod standard





					
1000-300 Leggero Base Dolly incl. steering rod	2000-0 Magnum Dolly Column	1036-01 Platform System Set (4 pcs.) Set consists of 4pcs	1036-4000 Platform (1 pc.)	1037-0 / 1037-0Set Platform extension  Set consists of 4pcs	1045-0 Low Platform
					
2118-100 Ring platform incl. cover	2090-0 U-Bangi with Euro-Clamp	2120-0 * DuoJib	2100-0 * Mini Jib	2114-01 * MovieJib	8410-0 Crane Column (3 pcs.) (for connection to 1002-0 - not included)
					
1002-0 Base plate with Euro Adapter	1003Set Base plate with Euro turnstile mount	2058-0 round seat	1028-0 Assistant seat and platform mount	2025-0Set Set of carrying bars	2075 Dolly Tool Kit in Hard Case
					
2004-0SET 24V charging station	2002-0 Magnum charger unit 24 / 48 V	2003-0 24V Battery w. charge level indicator	2008-5000A Hand control tester	2015-0 Battery tester	2020-0 Shorting bridge f. 24V operation
					
2019-0 Mains power Supply Box 230V - on request -	2019-01 Mains power Supply Box 115 - on request -	2008-0000A Magnum wired hand control	2089-01 Magnum wireless hand control - on request -		

\* Please go to product page



1013-00 Telescopic steering rod    1010-0 Steering rod standard    1012-0 Steering rod short    1020-0 Leggero steer-out extension



1040-0 Hand control holder    1040-400 Hand control holder for telescopic steering rod    1040-500 Hand control holder short    1040-600 Hand control holder short f. telescopic steering rod



2099-0 Push Bar for Leggero Dolly    2013-0 Swivel arm adapter f. Hand control    1029-1 Multi Adapter f. steering rod    M2005 Dolly Cover, waterproof    M2180 parking Cover    2084-0 Counterbalance rod



2087-01 Set System low rig set incl. hard case    2080-0 Set Low Rig set    2080-1100 Low and side angle bracket, Mitchell    2080-1000 Low and side angle bracket, bowl    2080-1200 Angle bracket 4-way leveller, Mitchell



1212-0 Tool f. pneumatic wheels    1215-10Set Set of soft Studio wheels (8 pcs.), 40 shore    1216-10Set Set of standard studio wheels (8pcs.), 80 shore    1210-0Set Set of pneumatic wheels (8 pcs.)



2161 Transport case for Magnum/Alpha column    2160 Transport Case for Magnum/Alpha Dolly    2163 Transport case for 2 Batteries + Charger    2165 Transport case for platform Set    2171 Transport case for Ubangi    2167 Transport case for DuoJib complete

*Please go to the following pages for more accessories*

# ALPHA DOLLY

The Alpha Dolly is an electromechanical center column dolly, powered by standard camera battery packs. It's a lightweight, compact and flexible dolly system with a low starting position of the column (710mm/ 27.95 inch) and a new slender design.

It takes only three standard Li-Ion batteries (e.g. 14,4V/10-15A) to operate the dolly which results in quick and easy availability regarding the power supply.

The new seating position beside the column is equivalent to that of the familiar working method of the hydraulic scissor arm dollies.

Via seat arm adapters available in different lengths and a new telescopic seat arm, the seating position may be adjusted in height. Moreover, the camera operator may rotate with the column thanks to the integrated 360° rotation system.

## Technical features:

- lift capacity: 100kg (220 lb)
- column height min/max: 71cm / 139cm
- weight: 133kg
- Number of lifts on full batteries > 300 lifts

\*\*The photo does not correspond to the standard delivery package.

## 2300-0SET Alpha Dolly System

2300	1 x Alpha Dolly Column
2300- 5000	1 x Alpha Base Dolly
1010-0	1 x Steering rod (standard)
2300-8200	1 x Alpha Dolly hand control
2058-0	1 x Seat round
2056-0	1 x Seat arm vertical 30cm/12"



2300-5000  
Alpha Dolly Base



2300-0  
Alpha Dolly Column  
(without batteries)



1036-01  
Platform System Set  
Set consists of 4pcs



1036-400  
Platform  
(1 pc.)



1037-0  
Platform extension



1045-0  
Low Platform



2090-0  
U-Bangi  
with Euroclamp



2114-01  
\* MovieJib



2100-0  
\* Mini Jib



8240-0  
\* Jib 100  
(tripod not included)



2075  
Magnum Tool Kit in Hard  
Case



8410-0  
Crane Column (3 pcs.)  
(for connection to  
1002-0 - not included)



1002-0  
Base plate with Euro  
Adapter



1003Set  
Base plate with Euro  
turnstile mount



2058-0  
round seat



2300-8500  
Telescopic Seat
































1028-0  
Assistant seat and  
platform mount



2025-0Set  
Set of carrying bars

\* Please go to product page

No image available	No image available				
M5232 V mount battery 14,4V for Alpha Dolly	M2602 V -mount charging station 4+4	2008-5000A Hand control tester with Alpha adapter	2300-8000 Alpha dolly wired hand control		
					
1013-00 Telescopic steering rod	1010-0 Steering rod standard	1012-0 Steering rod short	1020-0 Leggero steer-out extension	1040-0 Hand control holder	1040-400 Hand control holder for telescopic steering rod
					
1040-500 Hand control holder short	1040-600 Hand control holder short f. telescopic steering rod	1029-1 Multi Adapter f. steering rod	M2005 Dolly Cover, waterproof	M2180 parking Cover	2084-0 Counterbalance rod
					
2087-01 Set System low rig set incl. hard case	2080-0 Set Low Rig set	2080-1100 Low and side angle bracket, Mitchell	2080-1000 Low and side angle bracket, bowl	2080-1200 Angle bracket 4-way leveller, Mitchell	
					
2099-0 Push Bar for Leggero Dolly	2013-0 Swivel arm adapter f. Hand control	1212-0 Tool f. pneumatic wheels	1215-10Set Set of soft Studio wheels (8 pcs.), 40 shore	1216-10Set Set of standard studio wheels (8pcs.), 80 shore	1210-0Set Set of pneumatic wheels (8 pcs.)
					
2161 Transport case for Magnum/Alpha column	2160 Transport Case for Magnum/Alpha Dolly	2165 Transport case for plat- form Set	2171 Transport case for Ubangi		



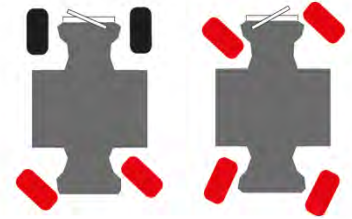
## 4X4 DOLLY

The brand new MovieTech 4x4 Dolly features many innovations which are uncommon in its class. By simply lifting the push bar, the operator can switch from 2- to 4-wheel-steering. A stable stainless steel steering gear ensures a long life and reliable switch control.

### Technical features:

- 2- and 4- wheel steering mode
- Size (L x W) standard platform: 137x76cm
- Size (L x W) additional platform: 137x109cm
- Weight w. standard platform: 43.6 kg
- Weight w. additional platform: 48.8 kg
- Max. payload: 300kg
- Track width: 62cm

### 2- and 4-wheel steering mode



\*\*The photo does not correspond to the standard delivery package.

4X4 DOLLY

2912-0

### 4 x 4 Dolly

- 1 x Base Dolly with Push bar (without pushbar extensions)
- 1 x Platform standard
- 1 x Set of pneumatic wheels
- 1 x Pushbar



2912-2100  
Additional Platform for.  
4x4 Dolly (1 pc.)



2912-3000 - 1pc  
2912-3000Set - 2pcs  
Extension for push bar



2912-0095  
Adapter f. steering rod w.  
1/4" & 3/8" threads



2912-3300  
shift handle



2912-1000  
Turnstile



2912-6110  
Steering angle fixation



2961-01SET  
4x Dolly trackwheel  
set (4pcs)



2950-500  
Skater track wheels incl.  
transport case



7531-0SET  
Levelling legs set  
(4 pcs.) + Hand crank



2912-8200Set  
Levelling leg extension  
set (4 pcs.)



2100-0  
\*Mini Jib  
(Jib only)



2114-01  
\* MovieJib  
(Jib only)



8240-0  
\* Jib 100  
(tripod not included)



2912-0099Set  
Tripod feet (3 pcs)



2300-8500  
Telescopic Seat



2058-0  
round seat



N100-6  
Euromount 80/120mm  
w. clamp bolt



N800-2  
System low rig adapter  
"big" f. SLRT 80mm)



N200-1000  
Clamp bolt 25 mm



NEW  
2140-0  
Cranked Riser "M"  
47,5 - 87 cm



NEW  
2141-0  
Cranked Riser "XL"  
65,5 - 140 cm



2087-01 Set  
System low rig set  
incl. hard case



8410-0  
Crane Column (3 pcs.)  
(for connection to 1002-  
0 - not included)



8410-0350  
Adapter Jimmy-Jib



8410-2200  
Euro Mount for  
Crane Column



*Please go to the fol-  
lowing pages for more  
accessories.*



## 4X4 DOLLY ON SET

# SPRINTER DOLLY



The dolly may be steered from both ends and in different modes thanks to an innovative steering system.

Steering rod and push-bar can be mounted by insertion either at the front- or at the back of the dolly. Thereby the grip never gets in the way of the camera.

**\*\*The photo does not correspond to the standard delivery package.**

## 2900-0


### LightDolly Sprinter

- 1 x Standard Platform
- 2 x running board
- 4 x pneumatic wheels
- 1 x Skater track wheel set in hard case
- 1 x Pushbar and steering rod
- 1 x Turnstile

## 2900-02

### LightDolly Sprinter "Big Wheel"

- 1 x "Big Wheel" Platform
- 4 x Pneumatic wheels
- 1 x Skater track wheel set in hard case
- 1 x Pushbar and steering rod
- 1 x Turnstile



**2907-0**  
Platform for Sprinter  
Dolly "Big Wheel"



**2906-0Set**  
Big pneumatic  
wheels (4 pcs.)



**2900-140Set**  
Additional platform for  
Sprinter (2 pcs.)



**2300-8500**  
Telescopic seat



**2058-0**  
round seat



**2961-01SET**  
Dolly Trackwheel  
set (4 pcs)



**2950-500**  
Skater track wheels incl.  
transport case



**2140-0**  
Cranked Riser "M"  
47,5 - 87 cm



**2141-0**  
Cranked Riser "XL"  
65,5 - 140 cm



magnetic  
end-stop

## SCOOTER DOLLY

The Scooter Dolly is a quick and easy to setup compact camera dolly for use on narrow gauge track. Thanks to the easily extendible track length, the Scooter Dolly is much more versatile than conventional slider systems.

Its exceptional smoothness and quiet operation as well as durability make it a unique product of its kind. The rails of the Scooter Dolly can be connected and therefore allow limitless travel.

### Technical features:

- Dimensions (dolly): 33,6 x 30,2 cm
- Weight of the dolly: 4,5kg
- Track width: 220 mm
- Track length: 90cm / 160cm / 230cm (tracks can be connected)



\*\*The photo does not correspond to the standard delivery package.

### 2207-0SET

#### Scooter Dolly Set

- 1 x Scooter Dolly (2207-0A)
- 2 x Track connector
- 2 x Ground plate
- 1 x Protection case with foaming mold

### 2207-0A

#### Scooter Dolly (dolly only)



2207-0A  
Scooter Dolly  
(Dolly only)



2207-90  
Camera base plate /  
euromount



2206-100  
Push bar



N200-5001  
Low boy adapter  
28 mm for light stand



2205-0Set  
Rocker Plate incl.  
adapter f. Scooter Dolly



2031-3Set  
Bowl insert 150 mm



2032-1Set  
Bowl insert 100 mm



2041-10Set  
Mitchell base plate



8530-2  
Clamp ring 80 mm



2250-6200SET1  
4 WAay leveler with  
Standard Mount



2041-40Set  
Euro Mount for  
Scooter Dolly



2207-50  
Euromount  
Track Connector



2207-20  
Ground levelling plate



2207-10  
Track end stop, 1pc  
- old version -



2207-1100  
Magnetic track end stop  
(1pc)



M5847  
Magic Arm with  
3/8" screw





2207-30  
Connector to tripod or  
base plate



2207-3500  
Track Connector  
(double)



2207-5500  
Track Connector with  
Mitchell base plate



2207-50  
Connector to  
Euromount



2207-4501  
Connector Bolt for track  
connector



2091-0  
Rotable Adapter with  
brake



2500-2Set  
Scooter Dolly  
track kit 0,90m



2501-1Set  
Scooter Dolly  
track kit 1,60m



2502-1Set  
Scooter Dolly  
track kit 2,30m



M5622  
Rubber protection cap  
for Master Track (plastic)



2594-0 / 2595-0  
Protection screw f.  
male/female Master T.



2207-8300  
Soft bag for  
Scooter Rails 0,90m



2207-8100  
Soft bag for  
Scooter Rails 1,60m



2207-8200  
Soft bag for  
Scooter Rails 2,30m



2207-8400  
Hard case for  
Scooter Dolly



Counter screw for bowl  
150mm  
2207-2100 - 3/8"  
2207-2110 - M10



Counter screw for bowl  
100mm  
2207-2120 - 3/8"  
2207-2130 - M10



Counter screw for  
Flatbase  
2207-2140 - 3/8"  
2207-2150 - M10



Counter screw for fluid  
heads with internal thread  
2207-2160 - 3/8"  
2207-2170 - M10



## SCOOTER DOLLY ON SET



## MT GRIP KIT

The MovieTech GRIP KIT is a modular kit that offers you a wide range of assembling possibilities. It is the variable tool kit for your daily needs on set.

You can mount your GRIP KIT with three or four legs, as a levelling star base, on studio wheels, with a platform or without, on tracks – whatever fits your needs.

A wide range of accessories such as levelling legs, seat arms and risers offer many functional features for all professional requirements.

\*\*The photo does not correspond to the standard delivery package.

2970-01SET

### Basic Three Leg Set


- 1 x Base
- 3 x Arm Normal Track
- 3 x Endpiece
- 3 x levelling legs M16 short
- 1 x Euro Mount hardcoated



2970-02SET

### Basic Track Wheel Set (track gauge 62cm)


- 1 x Base
- 4 x Arm Normal Track
- 4 x Endpiece
- 1 x Pushbar
- 4 x Skateboard wheels
- 3 x levelling legs M16 short
- 1 x Euro Mount hardcoated



2970-04ASET

### Basic Dolly Kit (track gauge 62cm)

- 1 x Base
- 4 x Arm Normal Track
- 4 x Endpiece
- 1 x Pushbar
- 4 x Skateboard wheels
- 3 x levelling legs M16 short
- 1 x Euro Mount hardcoated
- 1 x Platform Set (4 pcs.)
- 1 x Hard case or soft bag



2970-05ASET

### Advanced Dolly Kit (track gauge 62cm)

- 1 x Base
- 4 x Arm Normal Track
- 4 x Endpiece
- 1 x Pushbar
- 4 x Skateboard wheels
- 3 x levelling legs M16 short
- 1 x Euro Mount hardcoated
- 1 x Platform Set (4 pcs.)
- 1 x Seat arm
- 1 x Seat
- 1 x Riser adjustable, broadcast
- 1 x Ball Adapter light 100 mm, broadcast
- 1 x Hard case or soft bag





2970-1001/N100-1  
Base plate incl.  
Euromount



2970-1006  
Base plate for Mitchell  
Mount



2970-1009Set  
Base plate for several  
adapter (mitchell/ ball)



2970-1010  
Adapter f. MT Rocker  
Plate



2970-1200  
MT Rocker Plate incl.  
adapter f. MT Grip Kit



2970-700/2970-700 Set4  
Platform for MT Grip Kit 1 pc  
or Set of 4pcs



2053-0/2058-0  
Seat Arm 30cm and  
Seat



2912-1000  
Turnstile (mountable on  
standard base plate)



2970-5000  
Pushbar for MT Grip Kit



2970-1011  
Strap  
connector



2912-0099Set  
Tripod rests (3 pcs.)



N100-6  
Euromount 80/120 w.  
clamp bolt



2970-1002Set  
Arm standard track  
width, 1 pcs. incl. screws



2970-1004Set  
Arm narrow track width,  
1 pcs. incl. screws



2970-1005Set  
Connecting piece f. arm  
extension, incl. screws



2970-1003  
End piece, incl. bolts



2250-6200SET1  
4 Way leveller with  
Standard Mount



2970-2300SET3 /SET4  
Levelling legs "short"  
3 or 4 pcs



2970-2200SET3 /SET4  
Levelling Legs "long"  
3 or 4 pcs



2970-2860SET3 / SET4  
Spikes, pointed screw  
Price / spike 4 pcs



M1066  
Hand crank for  
levelling legs 1pc



2970-4000SET3 /SET4  
Studio wheels 3/4pcs



2970-3000SET4  
Skater track wheels  
4 pcs



8511-01 Set  
ABC Light Track 6.40 m  
incl. soft-bag



8521-300  
ABC Light Track Curve  
(1/16 circle)



2500-0/2501-0/2502-0  
MovieTech Master Track  
Alu 0.90 / 1,60 / 2,30 m



/2540-0  
Master Track/curve  
1/8 circle



M3397  
Hard-case for  
MT Grip Kit

## MOVIE JIB



The MovieJib – is lightweight and incredibly flexible. Using the MovieJib you will achieve “floating” shots while panning. The jib may be mounted via an M12 threaded bolt. An adjustable euro mount enables to mount ball adapters or a lightweight remote head.

### Technical features:

- Minimum length:	165 cm / 5,5 “
- Maximum length:	215 cm / 7,1”
- Max. height with tripod (127 cm):	280 cm / 9,2”
- Max. load min. extended:	40 kg / 88 lb
- Max. load max. extended:	30 kg / 66 lb
- Max payload:	72 kg / 158,4 lb
- selfweight (jib)	41 kg / 90,2 lb

\*\*The photo does not correspond to the standard delivery package.

### 2114-0SET

#### MovieJIB

- 1 x MovieJib (telescopic jib arm)
- 1 x Parallelogram rod with trim weight
- 1 x Bullstand 120 - Jib Tripod
- 1 x Counterweight rod / length 725 mm / diameter 30 mm
- 1 x Softbag

### 2114-01

#### MovieJIB (without tripod)



2041-10  
Mitchell base plate



2031-3  
Bowl Insert  
150 mm



2032-1  
Bowl Insert  
100 mm



2041-30 SET  
Adapter Euroclamp



2041-40 SET  
Adapter Euromount



8315-30  
Display Support



2112 / 2111 / 2110  
Counterweight  
5kg / 10kg / 16 kg



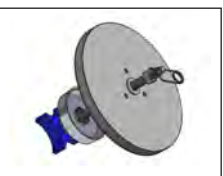
2114-3000  
MovieJib Head with  
Mitchell mount



2114-3100  
MovieJib Head with  
Euroclamp



2114-60  
Adapter to Euromount



2114-1000  
Adapter to Bowl 150mm



2114-1100  
Adapter to flatbase



M 2146 / M2139 / M2138  
Counterweight  
1,25kg / 2,5kg / 5kg



832180  
Softcase MovieJib



2192  
Case for Movie Jib



7510-0Set  
Standard Base Dolly  
CD5 Pneumatic Wheels



7530-0Set  
Wide Base Dolly CD6  
Pneumatic Wheels



8321-03  
Bullstand tripod





## MINI JIB

The MovieTech Mini Jib arm is very versatile and robust, enabling smooth camera shoots for all kinds of camera sizes. The weight balancing is smoothly accomplished via a telescopically cranked back end. The length of the front arm is 83 cm/ 33 inch (from the pivot to the head). The Jib arm is equipped with a horizontal and vertical handbrake. The horizontal pan radius is 360°. Optional attachments and adapters allow further height, extension and side positions available.

### Technical features:

- length front arm:	83 cm / 2,9 "
- Maximum height on Magnum Dolly	235 cm / 7,9"
- Max payload:	80 kg / 176 lb
- may counterweight:	4 x 16
- selfweight (jib)	23 kg / 50,6 lb

\*\*The photo does not correspond to the standard delivery package.

2100-0

Mini Jib

- 1 x Crane support with integrated brake
- 1 x Main segment
- 1 x Back end segment (telescopic) with hand crank
- 1 x Parallelogram rod with integrated vertical brake
- 1 x Euro mount at the jib end (may be installed up - or downwards)
- 1 x Counterweight rod
- 2 x handles



2117-0  
System low rig adapter  
f. MiniJib



2103-0  
Low rig adapter f. MiniJib



2101-0  
Off-Set rig for MiniJib



2104-0  
Mini low rig



2105-0  
Adapter Mini low rig "S"



2116-0  
Adapter Mini low rig "M"

S



2112 / 2111 / 2110  
Counterweight  
5kg / 10kg / 16 kg



2115-0  
Adapter Mini low rig "L"



2102-0  
Euro Adapter Mount f.  
MiniJib



2106-0  
MiniJib connector rod to  
Magnum column



2169  
Transport case for  
MiniJib

DUO JIB



The DuoJib is specially designed to be operated on a MAGNUM Dolly. It allows for smooth and steady movements thanks to the gliding 360° rotation of the Magnum and the precise mechanics of the column. The Duo Jib is very quickly and easily assembled and dismantled. Mounted on a Magnum Dolly, the Jib will automatically lift and lower by activating the column movement.

Technical features:	
- Max payload standard mode:	250 kg
- Max. payload high rig mode:	200 kg
- Max. payload low rig mode:	200 kg
- Max. platform height (euro adapter):	272 cm

\*\*The photo does not correspond to the standard delivery package.

2120-0

- DuoJib
- 1 x Platform with Turnstile
  - 1 x High and low
  - 3 x Counterweight rod
  - 1 x Parallelogram rod
  - 1 x Crane support
  - 1 x End segment
  - 1 x Connection rod
  - 1 x Duo Jib



2110  
Counterweight 16 kg



2111  
Counterweight 10 kg



2112  
Counterweight 5 kg



2167  
Case for DuoJib

# JIB 100



The Jib arm is a very versatile and easily transportable piece of equipment that can be used for all kinds of camera types.

The Jib 100 can be reduced to very small packing dimensions and assembled within minutes which makes it the perfect equipment for use on the go.

## Technical features


- Selfweight:	19 kg
- Boom length:	162 cm
- Total Jib length:	240 cm
- Max. camera payload:	20 kg
- Max. counterweight	40 kg

\*\*The photo does not correspond to the standard delivery package.

8240-0

Jib100

- 1 x Jib with crane support and euromount clamp
- 1 x Counterweight bar (30 mm outside diameter) with Quickpin-handles
- 1 x Soft bag



2041-10  
Mitchell base plate



2031-3  
Bowl Insert  
150 mm



2032-1  
Bowl Insert  
100 mm



2041-30 SET  
Adapter Euroclamp



2041-40 SET  
Adapter Euromount



8321-01  
Tripod 132 X  
modified w. leveling legs



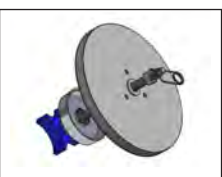
8315-30  
Display Support



2192  
Transport Case for Movie  
Jib / Jib 100



2114-60  
Adapter to Euromount



2114-1000  
Adapter to Bowl 150mm



2114-1100  
Adapter to flatbase



2112  
Counterweight 5 kg



2111  
Counterweight 10 kg



2110  
Counterweight 16 kg



M2146  
Counterweight 1,25 kg




M2139  
Counterweight 2,5 kg



M2138  
Counterweight 5 kg

**NEW!**

**KIRIN CRANE SYSTEM**



Starting from 5m Jib up to 14m the Kirin Crane is an ultra versatile camera crane system, offering a variety of set-up versions for Remotehead-, Platform-, or Jib-operation.

**STRONG. ROBUST. SAFE.**

These features make the Kirin Crane the perfect tool on the set, both with Remote Head and with a manned platform!

Due to its modular concept from the jib to the platform crane to the outstanding camera crane with 14m range, it is extremely versatile!

The feedback, ideas and wishes of many users all over the world have been implemented with this new crane concept. The crane can be assembled in the shortest possible time thanks to the modular lightweight construction and the new locking mechanism.

HART-COAT® surface !

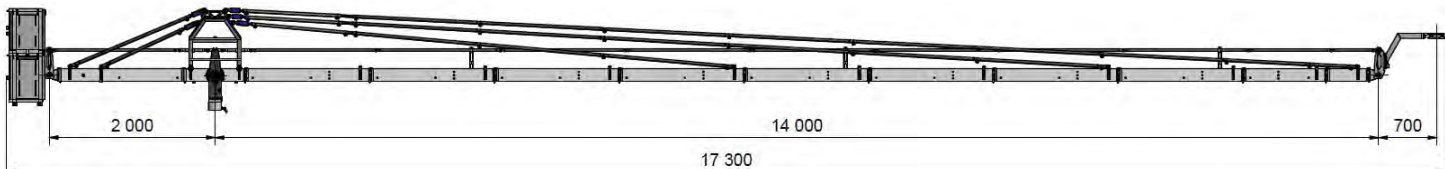
The patented Hart-Coat® surface treatment effectively protects the crane from scratches and other external influences. Backlash-free connecting plates and additional struts increase the stability of the crane system. In developing this new crane concept, safety and user-friendliness have always been paramount.



- incl. 4 way leveller



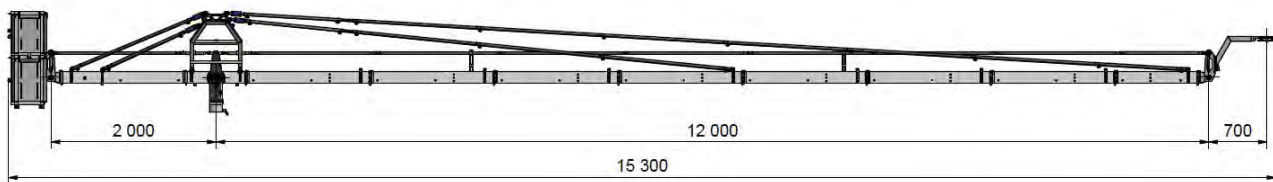
**KIRIN REMOTE VERSIONS**

Remote Version - 14m - R14	
<div>  </div>	
<div> <div> <div>4700-05</div> <ul style="list-style-type: none"> <li>- 1 x Remotehead-Mount, rotatable inkl. 4Way leveller</li> <li>- 1 x Crane Main Segment</li> <li>- 1 x Counter weight basket</li> <li>- 1 x Additonal counter weight basket</li> <li>- 9 x Kirin Segment 1,5m</li> <li>- 1 x Kirin Segment 1m</li> <li>- 1 x Kirin Segment 0,5m</li> <li>- 2 x Rocker end piece</li> <li>- 1 x Bracing tower tall</li> </ul> </div> <div> <ul style="list-style-type: none"> <li>- extremely long front arm 14m</li> <li>- 3 x bracing elements</li> <li>- payload: 40 kg</li> </ul> </div> </div>	
<div> <ul style="list-style-type: none"> <li>- 43 x Bracing rod 1,5m</li> <li>- 5 x Bracing rod 1m</li> <li>- 3 x Bracing rod 0,5m</li> <li>- 6 x Telescopic bracing rod (flute)</li> <li>- 10 x Bracing End piece</li> <li>- 10 x Turnbuckle for bracing</li> <li>- 1 x Bracing bracket</li> <li>- 3 x Bracing support</li> </ul> </div>	



### Remote Version - 12m - R12

- payload: 60 kg



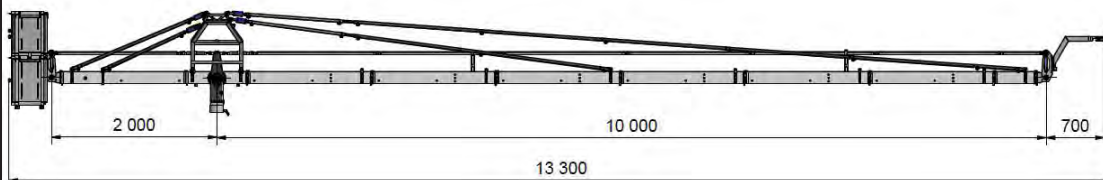
#### 4700-04

- 1 x Remotehead-Mount, rotatable inkl. 4Way leveller
- 1 x Crane Main Segment
- 1 x Counter weight basket
- 1 x Additional counter weight basket
- 8 x Kirin Segment 1,5m
- 1 x Kirin Segment 1m
- 2 x Rocker end piece
- 1 x Bracing tower tall

- 28 x Bracing rod 1,5m
- 5 x Bracing rod 1m
- 3 x Bracing rod 0,5m
- 4 x Telescopic bracing rod (flute)
- 8 x Bracing End piece
- 8 x Turnbuckle for bracing
- 1 x Bracing bracket
- 2 x Bracing support

### Remote Version - 10m - R10

- standard for most applications
- 2 x bracing elements
- payload: 70 kg



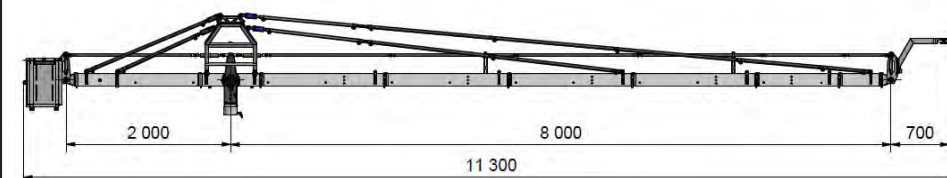
#### 4700-03

- 1 x Remotehead-Mount, rotatable inkl. 4Way leveller
- 1 x Crane Main Segment
- 1 x Counter weight basket
- 1 x Additional counter weight basket
- 7 x Kirin Segment 1,5m
- 1 x Kirin Segment 0,5m
- 2 x Rocker end piece
- 1 x Bracing tower tall

- 23 x Bracing rod 1,5m
- 2 x Bracing rod 1m
- 3 x Bracing rod 0,5m
- 4 x Telescopic bracing rod (flute)
- 8 x Bracing End piece
- 8 x Turnbuckle for bracing
- 1 x Bracing bracket
- 2 x Bracing support

### Remote Version - 8m - R8

- payload: 80 kg



#### 4700-02

- 1 x Remotehead-Mount, rotatable inkl. 4Way leveller
- 1 x Crane Main Segment
- 1 x Counter weight basket
- 9 x Kirin Segment 1,5m
- 1 x Kirin Segment 1m
- 1 x Kirin Segment 0,5m
- 2 x Rocker end piece
- 1 x Bracing tower tall

- 17 x Bracing rod 1,5m
- 5 x Bracing rod 1m
- 3 x Bracing rod 0,5m
- 4 x Telescopic bracing rod (flute)
- 8 x Bracing End piece
- 8 x Turnbuckle for bracing
- 1 x Bracing bracket
- 2 x Bracing support



**NEW!**

**KIRIN CRANE**

The KIRIN CRANE SYSTEM is the result of countless feedback from our customers all over the world. But even though we have been working with greatest care and attention to detail in the development of this new camera crane, there is absolutely nothing like the real stress test in its “natural habitat” – the film set.

In order to improve even the very last details, the KIRIN was used in several productions. Always with the aim of developing a user-friendly, versatile, robust and reliable camera crane that users will love.

Its versatility is probably the biggest strength of the KIRIN Crane. It can be set up in various platform versions, too.

HART-COAT® surface !

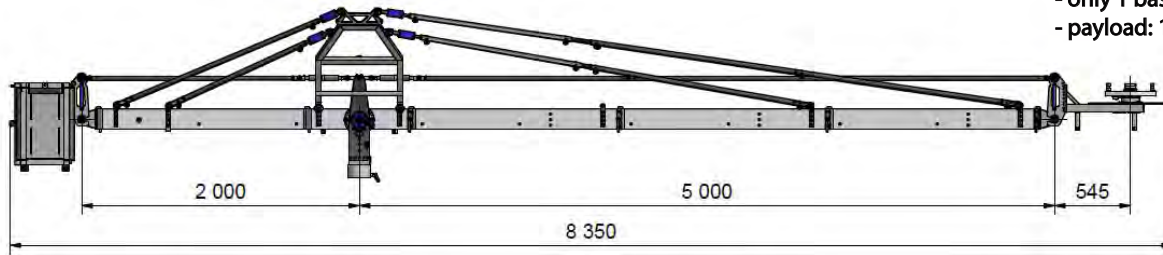


**KIRIN PLATFORM VERSIONS**

Platform Version - 6,5 m - P6,5	
<div> </div>	
<div> <p>4700-09</p> <ul style="list-style-type: none"> <li>- 1 x Platform incl. turnstile</li> <li>- 1 x Crane Main Segment</li> <li>- 1 x Counter weight basket</li> <li>- 1 x Additional counter weight basket</li> <li>- 5 x Kirin Segment 1,5m</li> <li>- 2 x Rocker end piece</li> <li>- 1 x Bracing tower tall</li> </ul> </div>	<div> <p>- payload: 150 kg</p> <ul style="list-style-type: none"> <li>- 15 x Bracing rod 1,5m</li> <li>- 2 x Bracing rod 1m</li> <li>- 4 x Telescopic bracing rod (flute)</li> <li>- 10 x Bracing End piece</li> <li>- 8 x Turnbuckle for bracing</li> <li>- 1 x Bracing bracket</li> <li>- 2 x Bracing support</li> </ul> </div>

## Platform Version - 5 m - P5

- only 1 basket needed
- payload: 180 kg

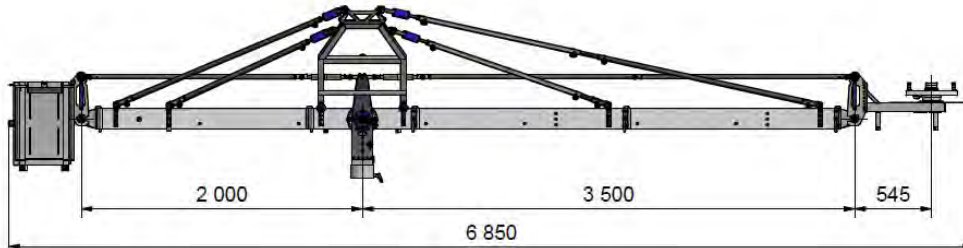


### 4700-08

- 1 x Platform incl. turnstile
- 1 x Crane Main Segment
- 1 x Counter weight basket
- 4 x Kirin Segment 1,5m
- 2 x Rocker end piece
- 1 x Bracing tower tall
- 12 x Bracing rod 1,5m
- 2 x Bracing rod 1m
- 4 x Telescopic bracing rod (flute)
- 8 x Bracing End piece
- 8 x Turnbuckle for bracing
- 1 x Bracing support
- 1 x Bracing bracket

## Platform Version - 3,5 m - P3,5

- payload: 250 kg

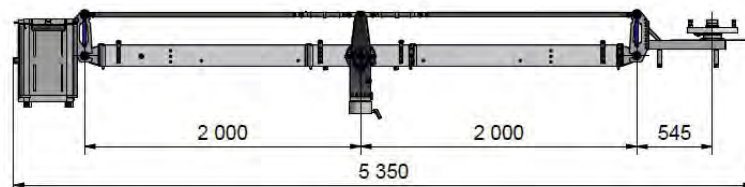


### 4700-07

- 1 x Platform incl. turnstile
- 1 x Crane Main Segment
- 1 x Counter weight basket
- 3 x Kirin Segment 1,5m
- 2 x Rocker end piece
- 1 x Bracing tower tall
- 7 x Bracing rod 1,5m
- 2 x Bracing rod 1m
- 4 x Telescopic bracing rod (flute)
- 8 x Bracing End piece
- 8 x Turnbuckle for bracing
- 1 x Bracing bracket

## Platform Version - 2 m - P2

- no tower / bracing needed
- payload: 250 kg



### 4700-06

- 1 x Platform incl. turnstile
- 1 x Crane Main Segment
- 1 x Counter weight basket
- 2 x Kirin Segment 1,5m
- 2 x Rocker end piece
- 2 x Bracing rod 1,5m



**KIRIN JIB VERSIONS**


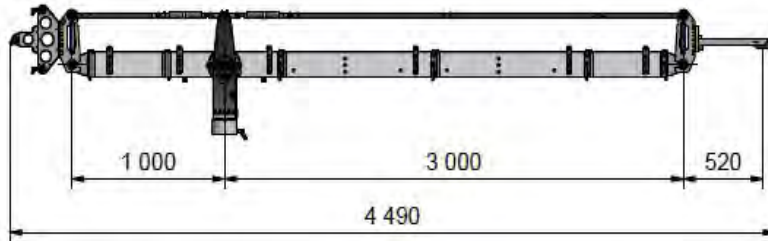
**NEW!**

The KIRIN CRANE is probably the most versatile crane system in its segment.

- In combination with
- a special jib-head
  - counterweight bars (instead of a bucket)
  - a smaller tower
- it can also operate as Jib-arm with up to 80kg payload.

Different handle options ensure ergonomic and precise operation of the KIRIN JIB.

HART-COAT® surface !


Jib Version - 5 m - J5	
	<ul style="list-style-type: none"><li>- small tower !</li><li>- special jib head</li><li>- payload: 80 kg</li></ul>
4700-12	
<ul style="list-style-type: none"><li>- 1 x Jib Head with exchangeable Bowl insert 150mm</li><li>- 1 x Crane Main Segment</li><li>- 1 x Jib counter weight holder</li><li>- 1 x Bracing tower small</li><li>- 4 x Kirin Segment 1m</li><li>- 3 x Kirin Segment 0,5m</li></ul>	<ul style="list-style-type: none"><li>- 2 x Rocker end piece</li><li>- 10 x Bracing rod 1m</li><li>- 9 x Bracing rod 0,5m</li><li>- 2 x Telescopic bracing rod (flute)</li><li>- 4 x Bracing End piece</li><li>- 4 x Turnbuckle for bracing</li><li>- 1 x Bracing support</li></ul>
Jib Version - 3 m - J3	
	<ul style="list-style-type: none"><li>- no bracing</li><li>- special jib head</li><li>- payload: 80 kg</li></ul>
4700-11	
<ul style="list-style-type: none"><li>- 1 x Jib Head with exchangeable Bowl insert 150mm</li><li>- 1 x Crane Main Segment</li><li>- 1 x Jib counter weight holder</li><li>- 2 x Kirin Segment 1m</li><li>- 2 x Kirin Segment 0,5m</li></ul>	<ul style="list-style-type: none"><li>- 2 x Rocker end piece</li><li>- 2 x Bracing rod 1m</li><li>- 2 x Bracing rod 0,5m</li></ul>




## ACCESSORIES



4700-5000 Set  
Extension Set 0,5m



4700-3000 Set  
Extension Set 1m



4700-4000 Set  
Extension Set 1,5m



4400-700  
Counterweight basket  
big



4400-800  
Counterweight basket  
small



7704-0 / 7708-0 / 7716-0  
Counterweight  
4 kg / 8 kg / 16 kg



4700-7000  
Counter weight holder  
+ tubes



2112 / 2111 / 2110  
Counterweight  
5 kg / 10 kg / 16 kg



7703 / 7707 / 7715  
Counterweight  
4 kg / 8 kg / 16 kg



4700-9100  
Crane head w 4-way-  
level. and twist function



4700-9800  
Nose Mount



4700-9700  
Jib Head Kirin



4700-9500  
Platform with turnstile



4405-0  
Transportsystem  
"onboard" (max 10m)



4409-0  
external transport  
System



4700-7500  
Handle Kirin Long



4700-7300  
Vari Handle Kirin



7740-0  
Cushioned crane seat-  
with safety belt



8315-30  
Display Support  
(8315-2000 - long version)



4407-0SET  
Track wheels heavy duty  
for Kirin 4 wheels (4pcs)



4404-0SET  
Track wheels Kirin 2  
wheels (4pcs)



2025-0Set  
Set of carrying bars



8315-780  
Crane support for  
lightstand



7705-0  
Carrier for 6 crane  
weights

## KIRIN CRANE DOLLIES



4705-01 Set  
Kirin Crane Base Dolly  
with column, levelling legs and pushbar

### 4705-01Set Kirin Crane Base Dolly

#### Features:

- 4- wheel steering
- hard-rubber wheels
- Incl. leveling legs and crank
- incl. pushbar and steering rod
- column and column extension
- 100cm and 62cm track width

-> for all Kirin Versions



4407-0SET  
Heavy Duty Track wheels  
4-fold for Kirin  
(4pcs/Set)



4404-0Set  
Track wheels 2-fold for  
Kirin  
(4pcs/Set)



2025-0Set  
Set of carrying bars  
(4pcs)

**NEW!**



7530-0Set  
Kirin Jib Dolly Wide Base with column  
pneumatic / studio wheels

### 7530-0Set Kirin Base Dolly

#### Features:

- 4- wheel steering
- hard rubber wheels
- steering rod and push bar
- 62cm track width
- column (3pcs)

-> for Jib Versions



7532-0Set  
Track wheel set for  
Kirin Jib Dolly



7531-0Set  
Levelling legs for  
Kirin Jib Dolly

**NEW!**



1000-300  
Leggero Base Dolly  
incl. steering rod

### 1000-300 Leggero Base Dolly

#### Features:

- integrated rotary bearing allows 360 ° rotation, special surface treatment, adjustable to two different track widths, steering rod for variable positioning, 62cm track width or 36cm "narrow gauge", 3 individual steering settings for each wheel.

-> for Jib Versions only



1002-0  
Base plate with Euro  
Adapter



8410-0  
Crane Column (3 pcs.)  
(for connection to 1002-0)

### Crane Segment Accessories



4705-7100  
Mitchell for crane main  
segment incl. key



4705-7200  
Euro clamp for crane  
main segment

### Dolly Column Accessories



8410-3100  
Mitchell Mount on  
Crane Column



8410-2200  
Euro Mount on  
Crane Column



8410-0350  
Adapter for Jimmy-Jib on  
crane column





## THE NEW KIRIN CRANE IN ACTION

## CRANE 120



The crane 120 is a very robust and versatile light crane ideal for sports, documentaries as well as in studio and cinema applications. Safety is guaranteed by the double cable bracing of the towers.

Non-reflecting powder coating of the crane segments ensures a resistant and therefore long-lasting surface finish.

Short assembly times, compact transport dimensions and excellent rigidity values.

\*\*The photo does not correspond to the standard delivery package.

### 8315-0 Crane 120 Version 9m (double bracing)

1x	Crane-head segment Euroclamp (or mitchell)	2x	Extension segment
1x	End segment	3x	Weight tube d=30 x 800mm
1x	Extension segment with outrigger	1x	parallelogram with trim weight
1x	Main segment	3x	Transport soft bag (2x main bag, 1x accessories)

#### Features:

- payload 25 kg
- lift 7,89m
- front arm: 7,87m
- self-weight: 83 kg
- operation with tripod or base dolly

### 8315-02 Crane 120 Version 12m (double bracing)

1x	Crane-head segment Euroclamp (or mitchell)	3x	Weight tube d=30 x 800mm
1x	End segment	1x	Main segment
2x	Extension segment with outrigger	1x	parallelogram with trim weight
3x	Extension segment	4x	Transport soft bag (3x main bag, 1x accessories)

#### Features:

- payload: 20 kg
- lift: 10,3m
- front arm: 10,87m
- self-weight: 116 kg
- operation base dolly



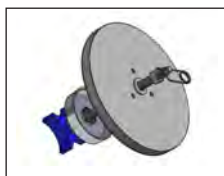
8315-30  
Display Support



7703 / 7707 / 7715  
Counterweight  
4 kg / 8 kg / 16 kg



2114-60  
Adapter to Euromount



2114-1000  
Adapter to Bowl 150mm



2114-1100  
Adapter to Mitchell



8315-780  
Crane support for  
lightstand



832151  
Transport soft bag  
Accessories



832150  
Transport soft bag  
Crane 120/100



832150  
Hardcase for Crane 120  
(Softbag fits inside)



8423-03  
Adapter for DJI Ronin2  
to Mitchell



8315-780  
Adapter for DJI Ronin2  
to Euro



# CRANE 120 BASE DOLLIES AND TRIPODS



## CD 5 Base Dolly with pneumatic / studio wheels

### Features:

- 2- wheel steering
- pneumatic or studio wheels
- steering rod
- 62cm track width
- column (3pcs)



7511-0

Track wheel set for Dolly CD5



7531-0Set / 7520-0Set  
Levelling legs for Dolly CD6 / CD5



8410-3100  
Mitchell Mount on Crane Column



8410-2200  
Euro Mount on Crane Column



8410-0350  
Adapter for Jimmy-Jib on crane column

7510-0Set / 7510-01Set  
Standard Base Dolly CD5  
pneumatic/studio wheels



## CD 6 Jib Base Dolly with pneumatic / studio wheel

### Features:

- wide base for increased safety
- 2- wheel steering
- pneumatic or studio wheels
- steering rod
- 62cm track width
- column (3pcs)



7532-0Set

7530-0Set / 7530-01Set  
CD 6 Dolly Wide Base with column  
pneumatic / studio wheels



7531-0Set / 7520-0Set  
Levelling legs for Dolly CD6 / CD5



8410-3100  
Mitchell Mount on Crane Column



8410-2200  
Euro Mount on Crane Column



8410-0350  
Adapter for Jimmy-Jib on crane column



8321-03  
Bullstand tripod

## Bull Stand Tripod

### Features:

- increased payload (max. 250 kg in standard mode),



8321-2700  
Spikeplate for Bullstand  
(1 pcs.)



2193  
Hardcase for Bullstand



## REMOTE HEAD P10

Remote Head P10 – powerful and silent – perfect for filming in studios. Available in a two axis version. For cameras up to 25 kg.

- high speed and a silent drive
- backlash free drive thanks to harmonic drive gears
- easy handling and operating
- axis may be variably positioned in the frame to achieve a high degree of stiffness (size of the remote head can be perfectly adjusted to the size of the camera)
- mount on a large range of cranes or jib arms thanks to the Mitchell mount system or a
- zoom and focus control for all common broadcast optics with integrated motor units

### 8472-0 Remote Head P10 with control panel (2 operator)

1x	Remote Head P10	1x	Transport case
1x	Control Panel	3x	Weight tube
1x	Control cable 20m	1x	V-Mount adapter for 24V
1x	Connection cable Pan/Tilt	1x	Cable for Fujinon or CanonHD or Canon or Angenieux



### 8472-02 Remote Head P10 with single operator control (single operator)

1x	Remote Head P10	1x	Transport case
1x	Single Control Panel	3x	Weight tube
1x	Handle Joystick	1x	V-Mount adapter for 24V
1x	Handle Zoom Focus	1x	Cable for Fujinon or CanonHD or Canon or Angenieux



### 8472-03 Remote Head P10 with control panel + single operator kit -with control panel prepared for single operator function incl. single operator

1x	Remote Head P10	1x	Transport case
1x	Control Panel prepared	3x	Weight tube
1x	Handle Joystick	1x	V-Mount adapter for 24V
1x	Handle Zoom Focus	1x	Cable for Fujinon or CanonHD or Canon or Angenieux



8472-01  
P10 Roll Axis



841210-0  
Set of Cables Canon SD



841215-0  
Set of Cables Angenieux



841212-0 / 841213-0  
Cables Canon HD / HD-S



841220-0  
Set of Cables Fujinon SD/HD



8418-1000  
DC/DC converter



8412-500  
Power Supply P10



8414-100  
Panel support for  
Crane 120



8314-970  
Panel support for  
Crane 100



All sets include a  
Hardcase (8472-8700)

# PELÉ XL 35 DIGITAL



Hard-wearing system. Known from the football World Cup and European Championships. For cameras up to 30 kg.

- Programmable motors
- Zoom and focus control via control panel
- Rec. On / Off via control panel

## 8418-01 Remote Head Pelé dig. with control panel (2 operator)

- incl. Remote Head, Control Panel, control cable 20m, Connection cable pan/tilt, transport case, 3x weight tube, V-mount adapter 24 V, Cable for Fujinon, Canon HD, Canon or Angenieux



## 8418-02 Remote Head Pelé dig. with single operator control (single operator)

- incl. Remote Head, Single Control Panel, Handle Joystick, Handle Zoom Focus, control cable 20m, Connection cable pan/tilt, transport case, 3x weight tube, V-mount adapter 24 V, Cable for Fujinon, Canon HD, Canon or Angenieux



## 8418-03 Remote Head Pelé dig. with control panel (2 operator)

- incl. Remote Head, Control Panel prepared, Handle Joystick, Handle Zoom Focus, control cable 20m, Connection cable pan/tilt, transport case, 3x weight tube, V-mount adapter 24 V, Cable for Fujinon, Canon HD, Canon or Angenieux



# ALEX



Hard-wearing system. Known from the football World Cup and European Championships. For cameras up to 15 kg.

- Programmable motors
- Zoom and focus control via control panel
- Rec. On / Off via control panel
- Ideal for Crane 100/120

## 8416-02 Remote Head Alex dig. with control panel (2 operator)

- incl. Remote Head, Control Panel, control cable 20m, Connection cable pan/tilt, transport case, 3x weight tube, V-mount adapter 24 V, Cable for Fujinon, Canon HD, Canon or Angenieux



## 8416-03 Remote Head Alex dig. with single operator control (single operator)


- incl. Remote Head, Single Control Panel, Handle Joystick, Handle Zoom Focus, control cable 20m, Connection cable pan/tilt, transport case, 3x weight tube, V-mount adapter 24 V, Cable for Fujinon, Canon HD, Canon or Angenieux



## 8416-04 Remote Head Alex dig. with control panel (2 operator)

- incl. Remote Head, Control Panel prepared, Handle Joystick, Handle Zoom Focus, control cable 20m, Connection cable pan/tilt, transport case, 3x weight tube, V-mount adapter 24 V, Cable for Fujinon, Canon HD, Canon or Angenieux





## MASTER TRACK

### FOLDABLE TRACKS

CODE	DESCRIPTION	PRICE
2500-0	Foldable track 62cm / 24,5", straight 0,9m / 3ft	
2501-0	Foldable track 62cm / 24,5", straight 1,6m / 5ft	
2502-0	Foldable track 62cm / 24,5", straight 2,3m / 7,5ft	
2580-0	Foldable track 1m / 39", straight 0,9m / 3ft	
2581-0	Foldable track 1m / 39", straight 1,6m / 5ft	
2582-0	Foldable track 1m / 39", straight 2,3m / 7,5ft	
2540-0	Curve 45° (1/8 circle)	

### ACCESSORIES



2665-0  
Track end stop 1. pcs.  
Movie / Master Track



2560-0  
Drive Ramps  
24.5" / 62 cm



2561-0  
Drive Ramps  
39" / 100 cm



2604-0  
Adapter set Master  
Track on Movie Track



M5949  
Tiebrace for tracks



M5622  
Protection cap for Mas-  
ter Track



2592-0  
Narrow gauge adapter  
24.5" to 14.2"



2593-0  
Narrow gauge adapter  
39" to 24.5"



2594-0  
Protection cap for end  
section, male



2595-0  
Protection cap for end  
section, female



Movie Track (Steel)




MOVIE TRACK

FIXED TRACKS

CODE	DESCRIPTION
2600-0	Fixed track 24,5", straight 3ft
2601-0	Fixed track 24,5", straight 5ft
2602-0	Fixed track 24,5", straight 7,5ft

PRICES AND AVAILABILITIES ON REQUEST



MASTER TRACK & MOVIE TRACK ON SET

## LEVELLER SYSTEMS

4 Way Leveller




### 4 Way Leveller System

Perfect levelling in every situation !

- Versatile system with optional connection plates can be exchanged via bayonet system and covers every field of application!
- The base is a gimbal which can be equipped with various top and bottom plates (Euro and Mitchell-mount)!
- Changing the plates only takes a few seconds.

### INDIVIDUAL ADAPTER PLATES



various top- and bottom plates



2250-3500  
Mitchell Top Plate



2250-2200  
TP: Euro Mount



2050-1000  
MT tool for Mitchell  
screw



2250-1300SET  
Magnetic spacer set for  
Euro to Mitchell 4WL



2250-1000  
Central joint



2250-2100  
BP: Euro Mount



2250-3300  
BP: Mitchell M24



2250-3400  
BP: Mitchell 1"-14  
UNS-2B



2250-3600  
Mitchell base plate with  
cable slot

### MITCHELL 4-WAY-LEVELLER SETS



2250-100SET  
4 Way Leveller complete  
Set



2250-11SET  
TP: Mitchell  
BP: Euro Adapter



2250-12SET  
TP: Mitchell Mount  
BP: Mitchell M24



2250-13SET  
TP: Mitchell Mount  
BP: Mitchell 1"-14



2250-14SET  
TP: Mitchell Mount  
BP: Mitchell w. cable slot

## OFF-SET 4 WAY LEVELLER



2250-24SET  
Off-set leveller (short)  
TP: Mitchell BP: Mitchell



2250-25SET  
Off-set Leveller (long)  
TP: Mitchell BP: Euro



2250-26SET  
Off-set Leveller (short)  
TP: Mitchell BP: Euro



2250-6200SET1  
4 Way leveler with Standard Mount

**NEW!**

The new 4-Way-leveler with "Standard Mount" fits almost everywhere, from Offset-Adapters, Bowl Adapter Mounts, the Scooter Dolly to our Grip Kit. It has the same adaptation as the standard bowl adapter.



2250-6200SET2  
Offset 4-Way-Leveller  
short (184mm)



2250-6200SET3  
Offset 4-Way-Leveller  
medium (250mm)



2250-6200SET4  
Offset 4-Way-Leveller  
long (350mm)



2250-6200SET5  
Offset 4-Way-Leveller  
XL (550mm)

## 3 Way Levellers



2202-0  
3 Way Leveller  
Euro to Mitchell



2202-01  
3 Way Leveller  
Mitchell to Mitchell

## XL 3 Way Levellers



2203-1  
3 Way Leveller XL  
Mitchell to Mitchell



2203-2  
3 Way Leveller XL  
Euro to Mitchell



2026-0  
Adapter from Mitchell to  
Euromount w. long and  
short bolt

## GENERAL ACCESSORIES

### Risers



2130-0  
Riser  
Euro 10 cm/ 4"

2131-0  
Riser  
Euro 20 cm/ 8"

2132-0  
Riser  
Euro 30 cm

2133-0  
Riser  
Euro 40 cm

2134-0  
Riser  
Euro 50 cm

### Variable Riser w. Gas Spring

### V. Riser Broadcast

### Cranked Risers



2135-0  
Gas Riser Adjustable  
39-73cm

2135-01  
Gas Riser Adjustable  
55-115 cm

8530-0  
Clamp Riser Adjustable  
48-88 cm

2140-0  
Cranked Riser "M"  
47,5 - 87 cm

2141-0  
Cranked Riser "XL"  
65,5 - 140 cm

### System Low Rig



2087-01 Set  
System low rig set  
incl. hard case

2087-7  
System low rig end piece  
"Euromount"

2087-5  
System low rig tube  
connector

2087-4  
System low rig end piece

2087-1/2/3  
System low rig tube  
300/400/765 mm



N800-2  
System low rig adapter  
"big" f. SLRT 80mm)



## Ball Adapters 100/ 150mm / Mitchell



2032-0  
Bowl Adapter  
straight 100 mm

2031-0  
Bowl Adapter  
150 mm

2043-0  
Bowl Adapter  
Mitchell

2036-0  
Offset Bowl Adapter 100  
mm short (184mm)

2037-0  
Offset Bowl Adapter  
100 mm middle (250mm)

2038-0  
Offset Bowl Adapter  
100 mm long (350mm)



2049-01  
Side Bowl XL  
100 mm (550mm)

2033-0  
Offset Bowl Adapter  
150 mm short (184mm)

2034-0  
Offset Bowl Adapter  
150 mm medium (250mm)

2035-0  
Offset Bowl Adapter  
150 mm long (350mm)

2049-0  
Offset Bowl Adapter  
150 mm XL (550mm)



2250-6200SET2  
Offset 4-Way-Leveller  
short (184mm)

2250-6200SET3  
Offset 4-Way-Leveller  
medium (250mm)

2250-6200SET4  
Offset 4-Way-Leveller  
long (350mm)

2250-6200SET5  
Offset 4-Way-Leveller  
XL (550mm)

## Rocker Plate




2205-0  
Rocker Plate

2970-1010  
Adapter f. MT Rocker  
Plate (Grip Kit)

2205-9001  
Adapter f. MT Rocker  
Plate to ball and offset

## Inserts For Ball Adapter / Adapter Rings



2041-10  
Mitchell Base Plate



2031-3  
Bowl Insert  
150 mm



2032-1  
Bowl Insert  
100 mm



2039-1  
Bowl Insert 150mm  
to 100 mm



8532-1  
Bowl Insert  
100 mm to 75 mm



2066-1  
Bowl Insert  
150 mm to 75 mm

## Extension Systems



2041-1001 SET  
Extension 70mm



2041-1002 SET  
Extension 140mm



2041-1003 SET  
Extension 240mm



2041-1004 SET  
Extension 340mm



2041-1005SET  
Extension 440mm

## Adapters for Extension System



2041-24 SET  
Adapter Mitchell



2041-30 SET  
Adapter Euromount



2041-40 SET  
Adapter Euroclamp



2250-6200SET1  
4 WAay leveler with  
Standard Mount

## Off Set Arms / Extensions



2082-0  
Adjustable  
Off-Set arm



2083-0  
Off-Set am short



2086-0  
Off-Set Euro Adapter  
extension



1532-0  
Long camera  
extension Michell



1534-0  
Short camera extension  
Michell

## Accessories Mini Low Rig



2104-0  
Mini low rig



2105-0  
Adapter for Mini Low rig  
"S"



2116-0  
Adapter for Mini low rig  
"M"



2115-0  
Adapter long for Mini low  
rig "L"

## Adapters

	<b>NEW</b> 				
2026-0 Adapter from Mitchell to Euromount w. long and short bolt	2050-01SET Adapter from Mitchell to Ball adapter	2050-1100 Key extension for Mitchell fixation	2241-0 Tripod Adapter from ball 100 mm to Euro	2240-0 Tripod Adapter from ball 150 mm to Euro	2240-01 Tripod Adapter from ball 150 mm to 3/8"

## Euro Mount Adapters / Rotable Adapter

					
N100-5a Euro Adapter on Vinten	2113-0 Euromount on 28 mm lightstud	N100-6 Euromount 80/120 mm w. clamp bolt	N800-2a System low rig adapter	2087-25 Double Euro Mount	2091-0 Rotable Adapter with brake

					
N100-3 Euro Adapter N	1029-1 Multi Adapter Steering	2057-1 Connection bolt	N200-1000 Clamp bolt	2201-0 Universal safety plate for ball adapter	2242-0 Vinten to Euro Adapter

## Seat Arms

					
2054-0 Seat Arm vertical 10 cm	2055-0 Seat Arm vertical 20 cm	2056-00 Seat Arm vertical 30 cm	2051-0 Seat Arm combined 10 cm	2052-0 Seat Arm combined 20 cm	2053-0 Seat Arm combined 30 cm



## Seats

		
2058-0 Round Seat for Dolly	2300-8500 Telescopic Seat	7740-0 Cushioned Seat with seat belt

## Traverse Adapter


2248-0 Euromount with scaffold clamp

## Low Shot Plate

	
2249-0/2249-01 Truss connection plate for Euro mount / Mitchell	2042-0 Low shot plate

# TRANSPORT CASES AND ROSTRUMS

## Transport Cases



CODE	DESCRIPTION	PRICE
2160	Transport Case for Magnum/Alpha dolly	
2161	Transport Case for column	
2165	Transport Case for aluminium platform set	
2167	Transport Case for Duo Jib complete	
2168	Transport Case for system low rig	
2169	Transport Case for Mini Jib arm	
2170	Transport Case for low rig	
2171	Transport Case for U-Bangi	
2172	Transport Case for track wheels Magnum dolly	
2173	Transport Case for set of risers	
2174	Transport Case for pneumatic / studio wheels	
2175	Transport Case for electronic and handcontrol	
2176	Transport Case for combi ball adapter	
2177	Transport Case for power supply Magnum	
2181	Transport Case for Rocker Plate	
2192	Transport Case for Movie Jib	
2166	Transport Case for dolly accessories	
2193	Transport Case for bullstand 120 tripod	
M5982	Transport Case for Sprinter trackwheelset curve	
220650	Transport Case for Rocker Dolly	



Rostrums




2270-100  
Rostrum 100 x 100 x  
50cm



2270-150  
Rostrum 100 x 100 x  
100cm



2280-1  
Platform wood  
100 x 100cm



2250-1  
Corner for  
Rostrum

DISCLAIMER

Although the information in this price list is presented in good faith and believed to be correct at the time of printing, MovieTech AG makes no representations or warranties as to the accuracy of the information. MovieTech AG has no liability for any errors or omissions in the materials.


MovieTech AG reserves the right to change, delete, or otherwise modify the information which is represented without any prior notice. Persons receiving this information will make their own determination as to its suitability for their own purposes prior to use. In no event will MovieTech AG be responsible for damages of any nature whatsoever resulting from the use of or reliance upon information from this catalog or the products to which the information refers.

All weights and measures shown are best approximations.

Prices shown are list prices and are subject to trade discount and to change without notice. Prices may also be changed without notice due to unforeseen cost increases of imported products, raw materials, or currency fluctuations. All prices are listed in EURO and are ex-works excluding package and handling costs. Transport and insurance will be arranged upon request.

Pictures shown may vary from actual products. Refer to page TBA for more details.

The entire contents of this site is copyright © 2018 MovieTech AG. All rights reserved. Unauthorized reproduction is prohibited



## MOVIETECH GRIP EQUIPMENT ON SET



