

ELECTRIC VEHICLE DATA ANALYSIS



Model Year

Model

EV Type

State

CAFV Eligibility

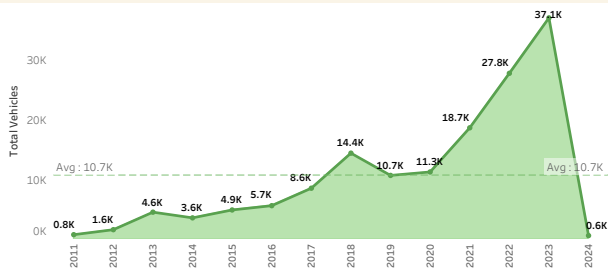
Total Vehicles
150,413

Avg Electric Range
67.83 Miles

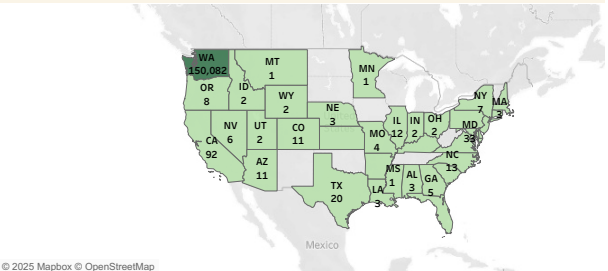
Total BEV Vehicles
116,745
% of Total : 77.6%

Total PHEV Vehicles
33,668
% of Total : 22.4%

Total Vehicles by Model Year

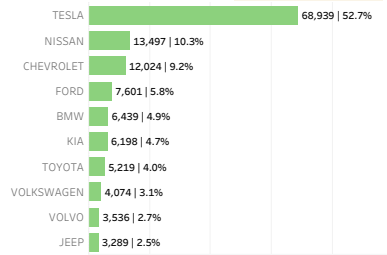


Total Vehicles by State

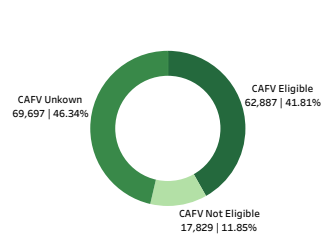


Top 10 Total Vehicles by Make

Top N 10



Total Vehicles by CAFV Eligibility



Total Vehicles by Model

Model	Make	EV Type	Total Vehicles	% of Total
MODEL Y	TESLA	BEV	28,501	18.9%
MODEL 3	TESLA	BEV	27,708	18.4%
LEAF	NISSAN	BEV	13,167	8.8%
MODEL S	TESLA	BEV	7,609	5.1%
BOLT EV	CHEVROLET	BEV	5,732	3.8%
MODEL X	TESLA	BEV	5,114	3.4%
VOLT	CHEVROLET	PHEV	4,890	3.3%
ID.4	VOLKSWAGEN	BEV	2,999	2.0%
NIRO	KIA	BEV	1,854	1.2%
		PHEV	1,022	0.7%
PACIFICA	CHRYSLER	PHEV	2,642	1.8%
WRANGLER	JEEP	PHEV	2,626	1.7%
MUSTANG MAC...	FORD	BEV	2,619	1.7%