

BANK LOAN REPORT | SUMMARY



Summary

Overview

Details

State

All

Grade

All

Purpose

All

Total Loan Applications

38.6K

MTD

4.3K

MOM

6.9%

Total Fund received

\$435.8M

MTD

\$54.0M

MOM

13.0%

Total Amount received

\$473.1M

MTD

58.1M

MOM

15.8%

Average Interest rate

12.0%

MTD

12.4%

MOM

3.5%

Average DTI

13.3%

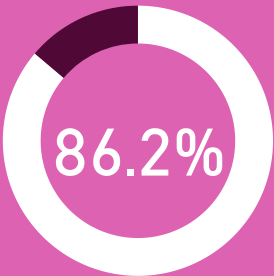
MTD

13.7%

MOM

2.7%

GOOD LOAN ISSUED



Good loan Applications

33.2K

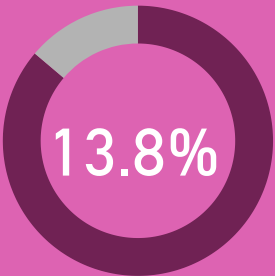
Good loan funded amount

\$370.2M

Good loan Amount received

\$435.8M

BAD LOAN ISSUED



Bad loan Applications

5.3K

Bad loan funded amount

\$65.5M

Bad loan Amount received

\$37.3M

LOAN STATUS

Loan Status	Total Loan Applications	Total Funded Amount	Total Amount received	MTD Funded Amount	MTD Total amount received	Avg Interest rate	Avg DTI
Fully Paid	32145	\$351,358,350	\$411,586,256	\$41,302,025	47815851	11.64%	13.17%
Current	1098	\$18,866,500	\$24,199,914	\$3,946,625	4934318	15.10%	14.72%
Charged Off	5333	\$65,532,225	\$37,284,763	\$8,732,775	5324211	13.88%	14.00%
Grand Total	38576	\$435,757,075	\$473,070,933	\$53,981,425	58074380	12.05%	13.33%

BANK LOAN REPORT | OVERVIEW



Summary

Overview

Details

Select Measure

Total Loan Applicati... ▾

State

All ▾

Grade

All ▾

Good vs Bad Loan

All ▾

Total Loan Applications

38.6K

MTD

4.3K

MOM

6.9%

Total Fund received

\$435.8M

MTD

\$54.0M

MOM

13.0%

Total Amount received

\$473.1M

MTD

58.1M

MOM

15.8%

Average Interest rate

12.0%

MTD

12.4%

MOM

3.5%

Average DTI

13.3%

MTD

13.7%

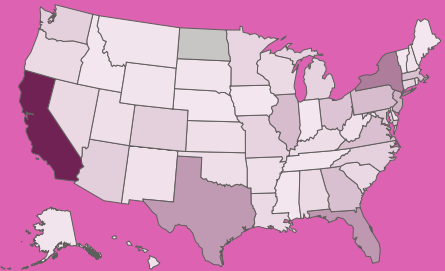
MOM

2.7%

Total Loan Applications by Month



Total Loan Applications by state



Total Loan Applications by Term

36 months 60 months

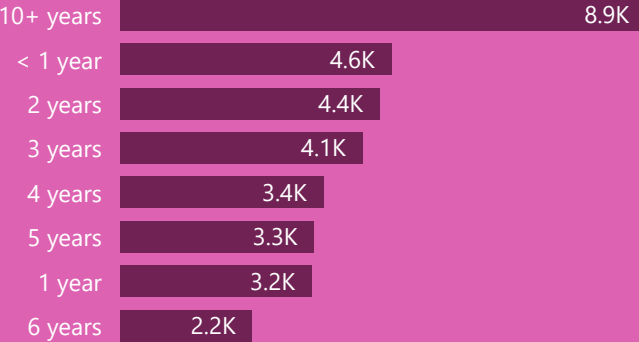
10K (26.8%)



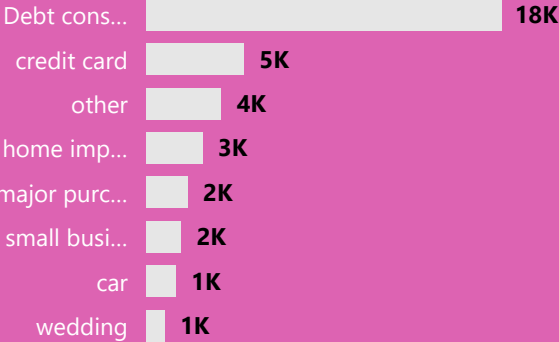
28K

(73.2%)


Total Loan Applications by Employee Length



Total Loan Applications by Purpose



Total Loan Applications by Home Ownership



BANK LOAN REPORT | DETAILS



Summary

Overview

Details

State

All

Grade

All

Good vs Bad Loan

All

Total Loan Applications

38.6K

MTD

4.3K

MOM

6.9%

Total Fund received

\$435.8M

MTD

\$54.0M

MOM

13.0%

Total Amount received

\$473.1M

MTD

58.1M

MOM

15.8%

Average Interest rate

12.0%

MTD

12.4%

MOM

3.5%

Average DTI

13.3%

MTD

13.7%

MOM

2.7%

ID	Purpose	Home Ownership	Grade	Sub Grade	Issue Date	Funded Amount	Interest rate	Installment	Amount received
65426	car	MORTGAGE	B	B1	August 9, 2021	\$4,000	0.11	131.22	\$2,755
112245	car	RENT	A	A2	July 7, 2021	\$5,000	0.07	155.38	\$5,594
120525	car	RENT	C	C3	August 7, 2021	\$4,000	0.11	130.79	\$4,708
126392	car	MORTGAGE	A	A4	September 7, 2021	\$10,000	0.08	313.67	\$10,435
196380	car	RENT	A	A4	January 8, 2021	\$11,000	0.08	345.06	\$12,247
206181	car	RENT	A	A1	January 8, 2021	\$3,500	0.07	108.27	\$3,863
207910	car	MORTGAGE	A	A2	January 8, 2021	\$2,225	0.07	69.14	\$2,508
211723	car	OWN	C	C2	January 8, 2021	\$8,000	0.11	262.26	\$2,135
219000	car	RENT	B	B1	January 8, 2021	\$5,500	0.09	175.42	\$6,320
219070	car	RENT	B	B5	February 8, 2021	\$6,000	0.10	194.91	\$6,982
226154	car	MORTGAGE	E	E1	January 8, 2021	\$5,000	0.14	170.72	\$6,146
243406	car	MORTGAGE	B	B2	February 8, 2021	\$6,000	0.10	192.93	\$6,945
253727	car	OWN	A	A5	February 8, 2021	\$4,500	0.09	142.33	\$5,096
253987	car	RENT	C	C1	February 8, 2021	\$3,000	0.11	98.26	\$3,498
266282	car	MORTGAGE	B	B2	February 8, 2021	\$8,000	0.10	257.24	\$9,149
269289	car	MORTGAGE	A	A5	March 8, 2021	\$10,000	0.09	316.28	\$11,340
281384	car	RENT	C	C3	March 8, 2021	\$3,500	0.12	115.69	\$4,164