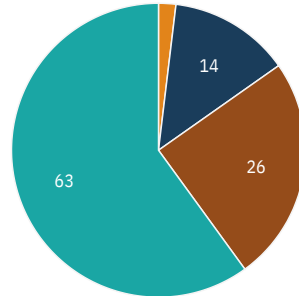


## Tab 1

## Respondent by Gender

Gender

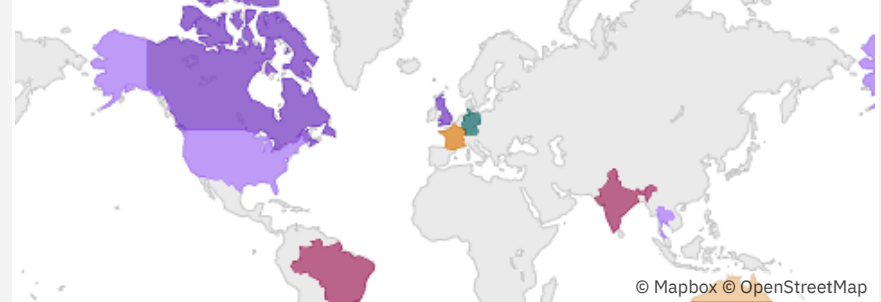
● Woman;Man;Non-binary, genderqueer, or ...  
● Woman;Non-binary, genderqueer, or ...  
● Man;Non-binary, genderqueer, or ...  
● Non-binary, genderqueer, or gend...



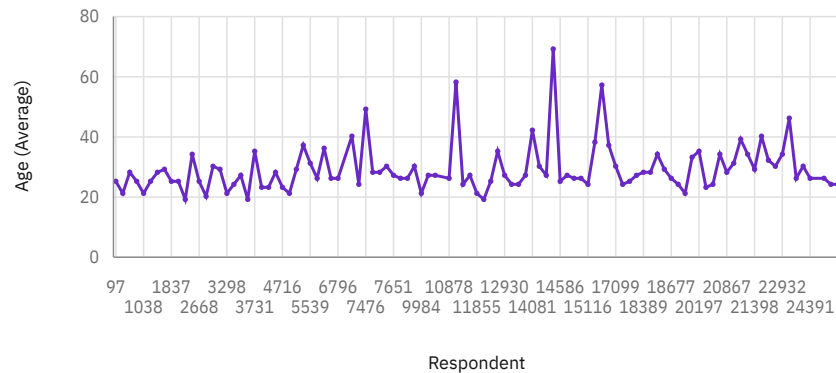
## Respondent for Country regions

Respondent

● 416 ● 1005 ● 1038 ● 1620 ● 3595 ● 7349 ● 7490 ● 7531 ● 9874  
● 9984 ● 10238 ● 10878 ● 12792 ● 12941 ● 14586 ● 14958 ● 15505 ● 16036  
● 17359 ● 18677 ● 21398 ● 24651 ● 24903 ● 97 ● 2841 ● 3731 ● 5539  
● 7102 ● 7646 ● 7651 ● 11807 ● 11855 ● 12930 ● 14228 ● 14317 ● 14594



## Respondent by Age



## Respondent by EdLevel

