

# Sales Comparison By Region

Download PDF

Sales 920  170,188

## Primary Region

03-01-2014

First Order Date : \$501,239.9

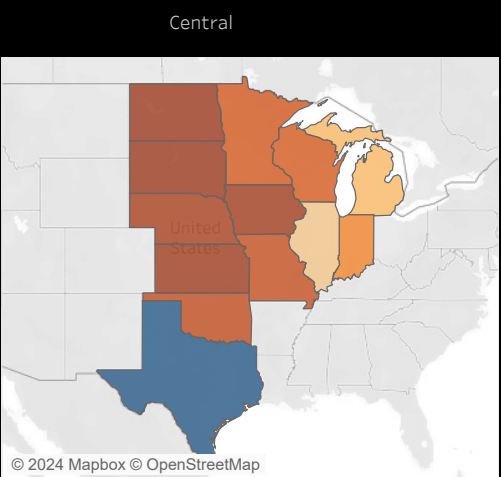
Total Sales : \$215.8

Average sales per order : 629

Total customer : 1,310

Total Product : 1,175

Total Order :



## Secondary Region

05-01-2014

First Order Date : \$678,781.2

Total Sales : \$238.3

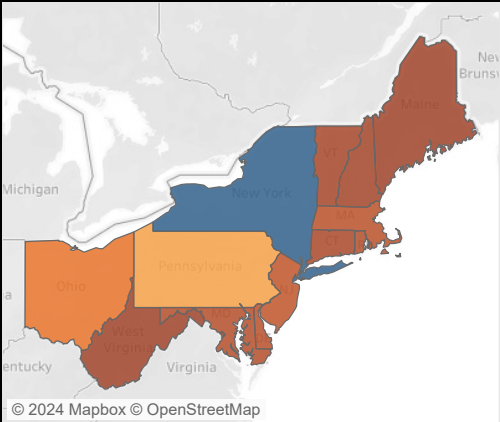
Average sales per order : 674

Total customer : 1,422

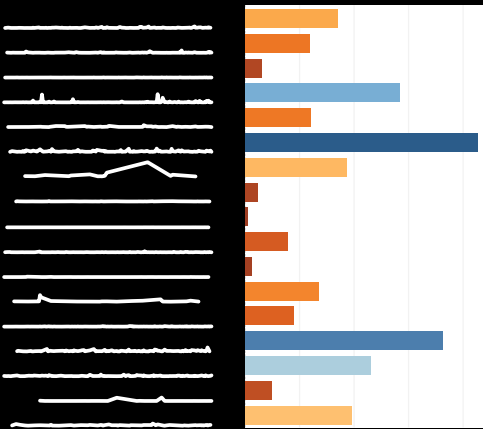
Total Product : 1,401

Total Order :

East



Sub-Catego..	Sales	Max. Sales	Min. Sales
Accessories	\$33,956.08	\$1,928.78	\$1.98
Appliances	\$23,582.03	\$2,405.20	\$0.44
Art	\$5,765.34	\$209.94	\$1.34
Binders	\$56,923.28	\$9,892.74	\$0.56
Bookcases	\$24,157.18	\$2,396.27	\$67.99
Chairs	\$85,230.65	\$3,504.90	\$26.64
Copiers	\$37,259.57	\$17,499.95	\$319.98
Envelopes	\$4,636.87	\$604.66	\$1.63
Fasteners	\$778.03	\$58.37	\$1.81
Furnishings	\$15,254.37	\$1,336.44	\$1.89
Labels	\$2,451.47	\$491.55	\$2.09
Machines	\$26,797.38	\$8,159.95	\$83.90
Paper	\$17,491.90	\$629.10	\$3.53
Phones	\$72,403.28	\$2,735.95	\$5.50
Storage	\$45,930.11	\$1,554.94	\$8.72
Supplies	\$9,467.37	\$4,164.05	\$1.74
Tables	\$39,154.97	\$2,678.94	\$66.64



Sub-Cate..	Sales	Max. Sales	Min. Sales
Accessor..	\$45,033.37	\$2,309.65	\$2.97
Applianc..	\$34,188.47	\$2,625.12	\$2.22
Art	\$7,485.76	\$289.20	\$1.50
Binders	\$53,498.00	\$4,355.17	\$0.85
Bookcases	\$43,819.33	\$4,404.90	\$35.49
Chairs	\$96,260.68	\$4,416.17	\$47.99
Copiers	\$53,219.46	\$11,199.97	\$479.98
Envelopes	\$4,375.87	\$361.92	\$2.04
Fasteners	\$819.72	\$40.67	\$1.24
Furnishi..	\$29,071.38	\$1,049.20	\$2.96
Labels	\$2,602.93	\$122.12	\$3.15
Machines	\$66,106.17	\$9,099.93	\$12.59
Paper	\$20,172.60	\$447.84	\$3.38
Phones	\$100,614.98	\$4,548.81	\$2.97
Storage	\$71,612.58	\$2,934.33	\$8.38
Supplies	\$10,760.12	\$4,663.74	\$3.49
Tables	\$39,139.81	\$2,065.32	\$27.41

