

# USERS SCREENS.

①

DETAILS

FIRST NAME \_\_\_\_\_

LAST NAME \_\_\_\_\_

GENDER ☒ M ☐ F

COUNTRY OF BIRTH \_\_\_\_\_

DOB \_\_\_\_\_

DAY ☒ MONTH ☐ YEAR ☐

MARRIED

☐ YES ☐ NO

NEXT

②

MOTHER'S DETAILS

FIRST NAME \_\_\_\_\_

LAST NAME \_\_\_\_\_

COUNTRY OF BIRTH \_\_\_\_\_

DOB \_\_\_\_\_

DAY ☐ MONTH ☐ YEAR ☐

LIVING STATUS

☐ DEAD ☐ ALIVE

NEXT

③

FATHER'S DETAILS.

FIRST NAME \_\_\_\_\_

LAST NAME \_\_\_\_\_

COUNTRY OF BIRTH \_\_\_\_\_

DOB \_\_\_\_\_

DAY ☐ MONTH ☐ YEAR ☐

LIVING STATUS

☐ DEAD ☐ ALIVE

SUBMIT

④

PLEASE WAIT  
WHILE WE CREATE  
YOUR FAMILY  
TREE.

50%

NOTE:

1) ADD DIVORCE OPTIONS

2) AGE ALSO CAN BE ADDED

\* IF MARRIED

SPOUSE/HUSBAND NAME \_\_\_\_\_

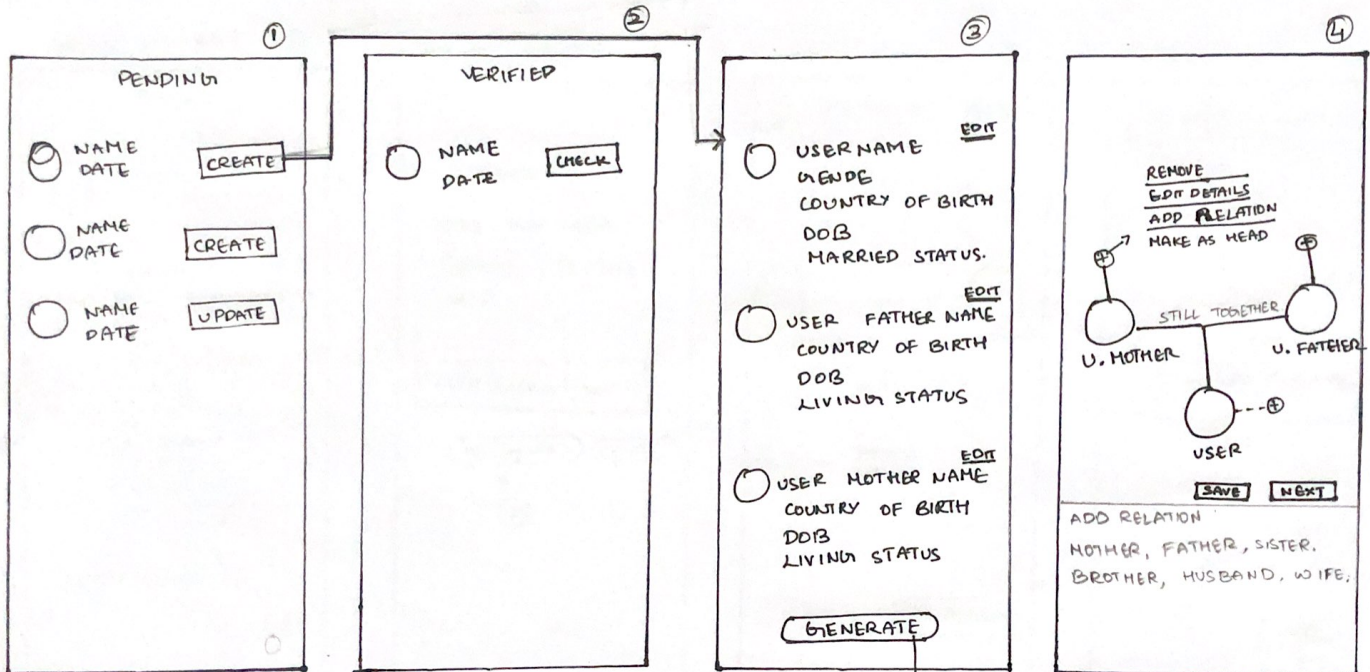
RELATIONSHIP

- ☒ DIVORCED  
☐ CURRENT

\* IF DIVORCED

ENTER CURRENT SPOUSE/HUSB AND NAME \_\_\_\_\_

ADMIN



CREATE - will be displayed for a new user

UPDATE - will be displayed for an existing user, who wants to update the details

→ once details are verified by the admin, An automatic family tree is generated.

• The admin will be able to edit the details ⇒

ADMIN SCREEN (5)

SAVED

☐ \_\_\_\_\_ EDIT

☐ \_\_\_\_\_ EDIT

ADMIN SCREEN (6)

SEND FAMILY  
TREE AND THEIR  
DETAILS TO THE  
USER.

USER @Email.com

VERIFY USER SEND

↓

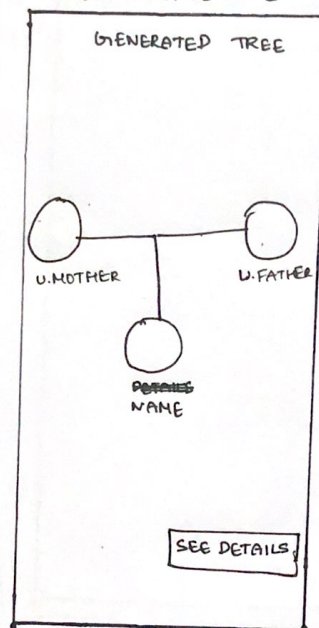
ⓧ

SENT SUCCESSFULLY

✓

OVERLAY

USER'S SCREEN (5)



USER'S SCREEN (6)

☐ USER \_\_\_\_\_

☐ U.MOTHER \_\_\_\_\_

☐ U.FATHER \_\_\_\_\_

ADD

They will be Take to  
a screen where they  
can choose what they  
want to add.



# USERS SCREEN ①

YOU ⊕ ✓  
 MOTHER ⊕ ✓  
 FATHER ⊕ ✓  
 → ADD RELATION

UPDATE

CHOOSE RELATION:-  
 FATHER, MOTHER, BROTHER,  
 SISTER, SPOUSE.

# USERS SCREEN ②

FATHER  
 DETAILS

~~ENTER~~ FATHER'S NAME (L.F.)  
 ENTER DETAILS:-

FIRST NAME \_\_\_\_\_  
 LAST NAME \_\_\_\_\_  
 COUNTRY OF ORIGIN \_\_\_\_\_  
 DOB \_\_\_\_\_  
 LIVING STATUS \_\_\_\_\_  
 MARRIED STATUS \_\_\_\_\_  
 DIVORCED \_\_\_\_\_  
 SPOUSE NAME \_\_\_\_\_

ADD MORE DONE

4 DIVORCED  
 CURRENT SPOUSE NAME \_\_\_\_\_

MARRIED STATUS

☒ YES ☒ NO

4 YES,

SPOUSE NAME \_\_\_\_\_

☒ DIVORCED ☒ CURRENT

SENT FOR V.  
☒

OVERLAY.

Button.  
 • UPDATE also  
 will have the  
 same overlay.  
 if there are  
 changes (screen 2)

LOGIN PAGE ①

USERNAME

PASSWORD

LOGIN

ADMIN [BRAINSTORMING]

PENDING REQUEST ②

NAME, DATE CREATE

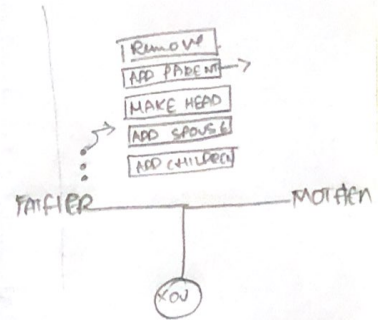
NAME, DATE CREATE

NAME, DATE UPDATE

VERIFIED REQUEST

NAME, DATE CHECK

NAME, DATE CHECK



when add parent is clicked  
if there are no details  
given by the user, it  
cannot be added.

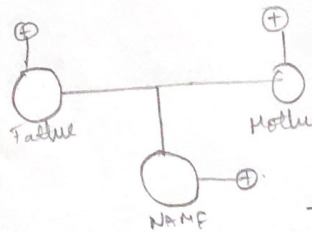


choose Option

user, Father, Mother,  
children, spouse,  
Siblings, Sister, Brother,  
Grandmother, grandfather.



Father, M, GF, GM,  
Sister, Brother, spouse.



UPDATE

②

CREATE

Login Page

1

USERNAME

PASS WORD

forgot password

SIGN UP

ADD DETAIL

YOUR NAME

DOB

MARRIED DATE (optional)

GENDER

COUNTRY OF BIRTH

SUBMIT

User [BRAINSTORMING]

2

FATHERS DETAILS

\_\_\_\_\_  
\_\_\_\_\_  
\_\_\_\_\_

ALIVE OR DEAD

NEXT

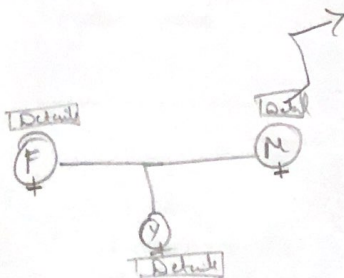
3

MOTHERS DETAILS

\_\_\_\_\_  
\_\_\_\_\_  
\_\_\_\_\_ A B C

SUBMIT

YOUR FAMILY TREE



NAME  
GENDER  
AGE  
DOB  
CHILDREN  
SPOUSE NAME