

Credit Card Transaction Report

Revenue

55.3M

Total Interest

7.8M

Total Amount

44.5M

Annual Fee

3.0M

Card_Category	Revenue	Total Transaction	Total Interest
---------------	---------	-------------------	----------------

Platinum	1135608	953314	161,629.05
Gold	2454072	2024078	373,784.16
Silver	5586332	4586746	812,081.28
Blue	46139398	36957875	6,495,887.74

Total	55315410	44522013	7,843,382.23
-------	----------	----------	--------------

F

M

Q4

Q3

Q2

Q1

Week_Number

All

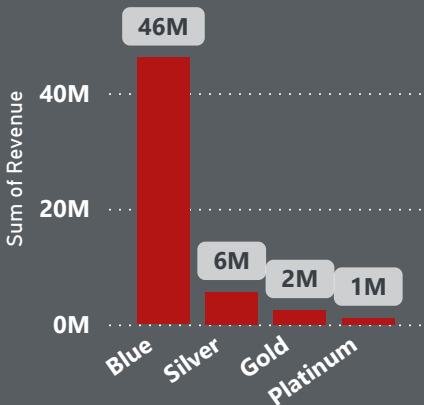
Silver

Blue

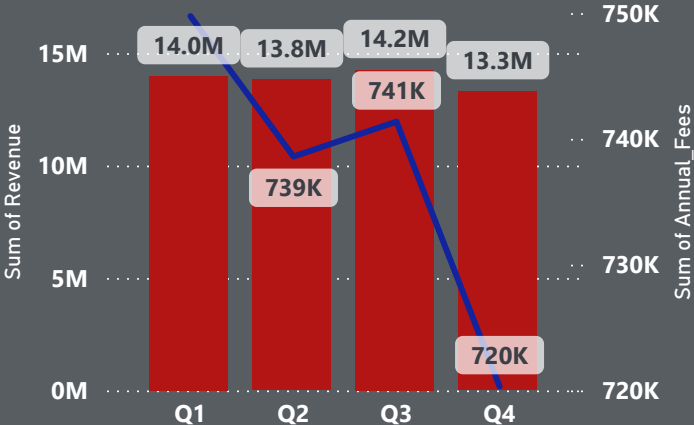
Gold

Platinum


Revenue by Card_Category



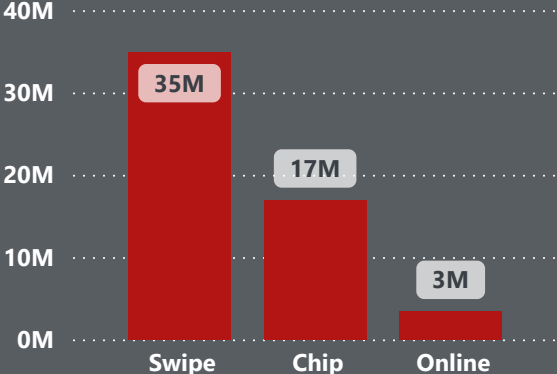
Revenue and Annual_Fees by Qtr



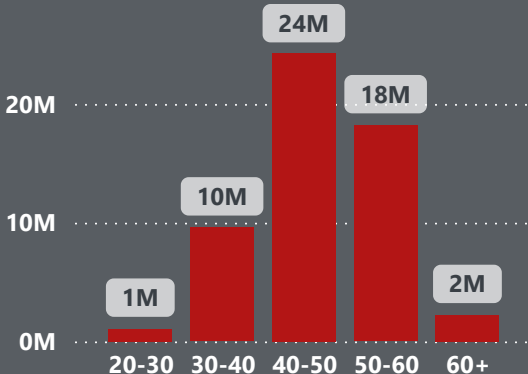
Revenue by Expenditure



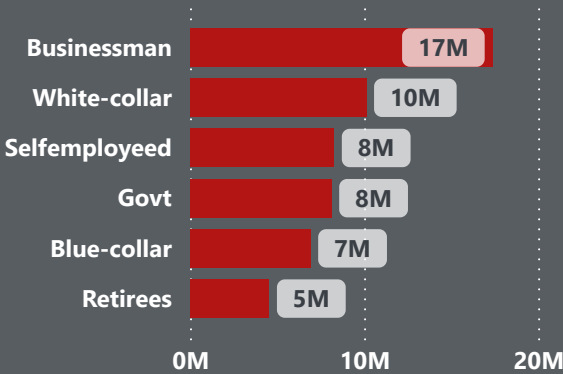
Revenue by Use Chip



Revenue by AgeGroup



Revenue by Customer_Job



Credit Card Customer Report

Revenue

55.3M

Total Inter..

7.8M

Income

575.9M

No. of Tran.

10.1K



Week_Number

All



Low

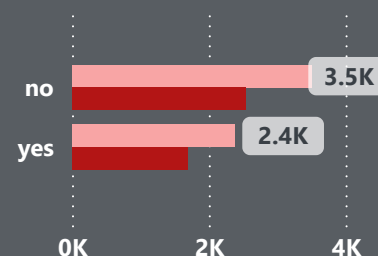
Silver Blue Gold Platinum

AgeGroup Average of Income Total Transaction

AgeGroup	Average of Income	Total Transaction
20-30	47568.47	839045
30-40	54019.85	7701120
40-50	56243.11	19513415
50-60	63422.87	14715311
60+	40968.09	1753122

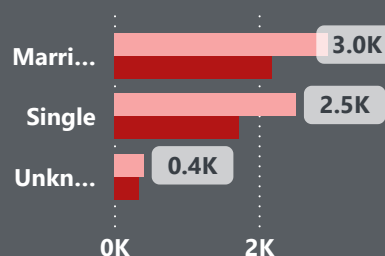
Count of Car_Owner

Gen... F M



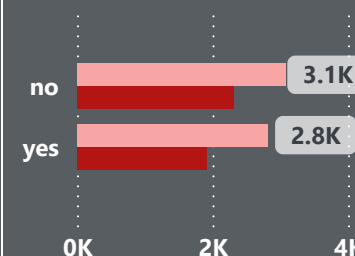
Count of Marital_Status

Gen... F M



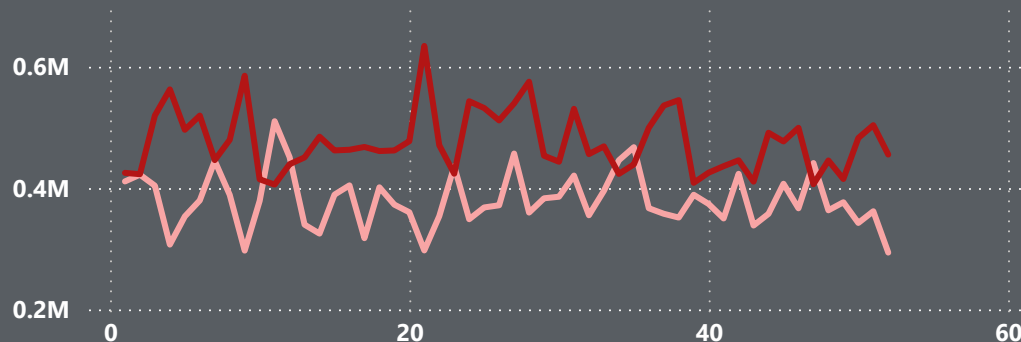
Count of House_Owner

Ge... F M



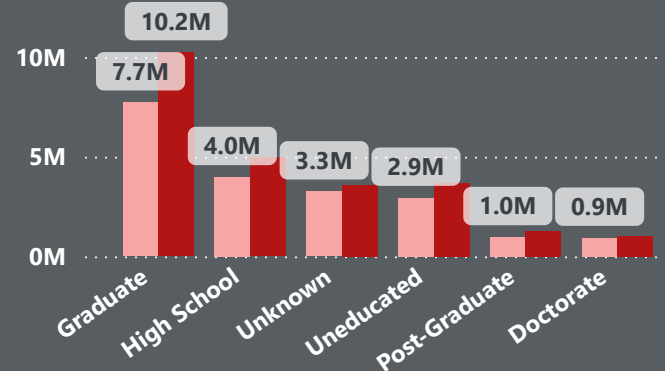
Total Transaction by Week_Number

Gender F M



Total Transaction by Education

Gender F M



IncomeGroup Count Total_Amount

High	2970	24099963
Low	3988	7715300
Med	3150	12706750
Total	10108	44522013

Personal_loan

All