


Credit Card Transaction Report



week_start_date

All

Revenue

57M

Amount

46M

Count

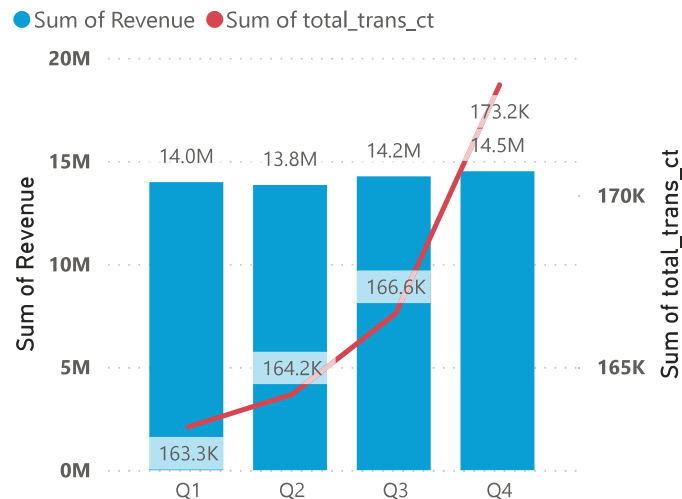
667K

Total Intrest

8M

card_category	Revenue	Interest_Earned	Total_Trans_Amt
Blue	47188612	6614173	37840749
Gold	2533682	384755	2091362
Platinum	1135608	161629	953314
Silver	5659109	821923	4647596
Total	56517011	7982480	45533021

QTR Revenue and Total_trans count

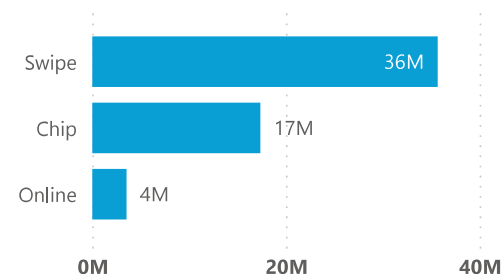


Gold Silver Blue Platinum

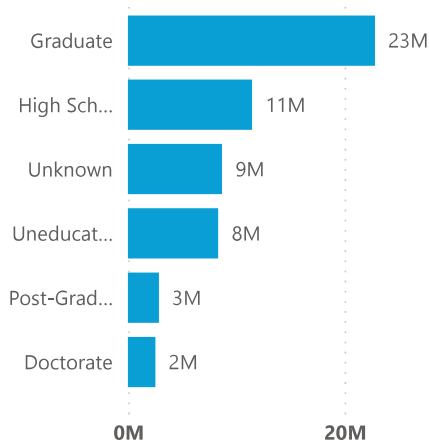
F M

Low Med High

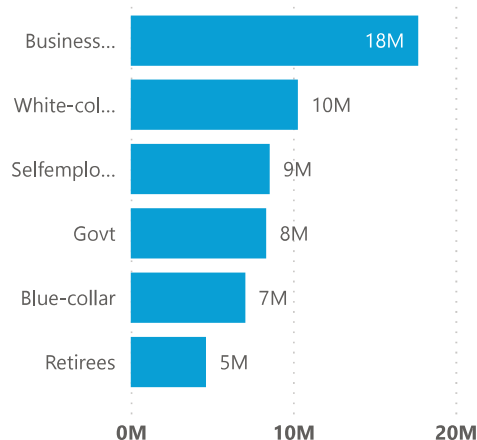
Revenue by Transaction Type



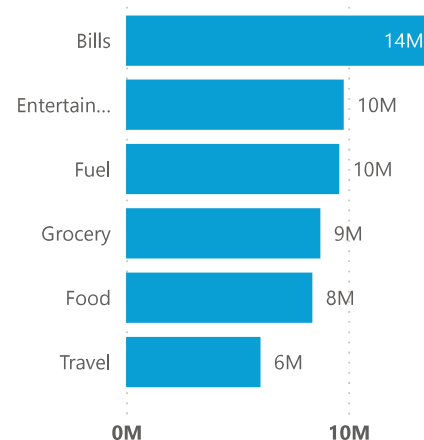
Revenue by Education Type



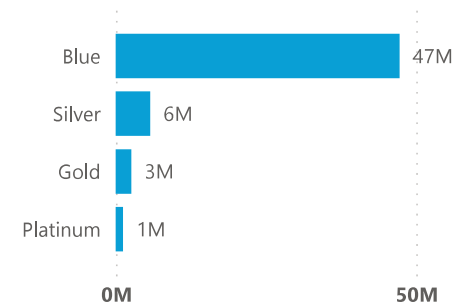
Revenue by Job Type



Revenue by Expenditure Type



Revenue by Card Type



Credit Card Customer Report

Q4

Q3

Q2

Q1

week_start_date

All

Revenue

57M

Income

588M


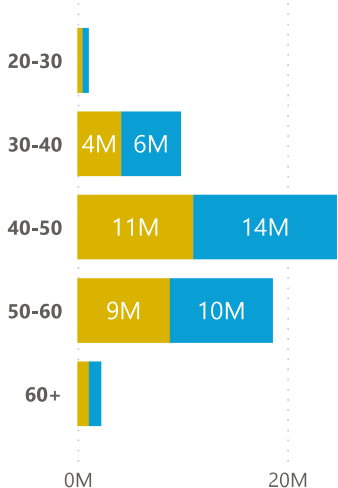
CSS

3.19

Total Intrest

8M

Revenue by Age group



Gold

Silver

Blue

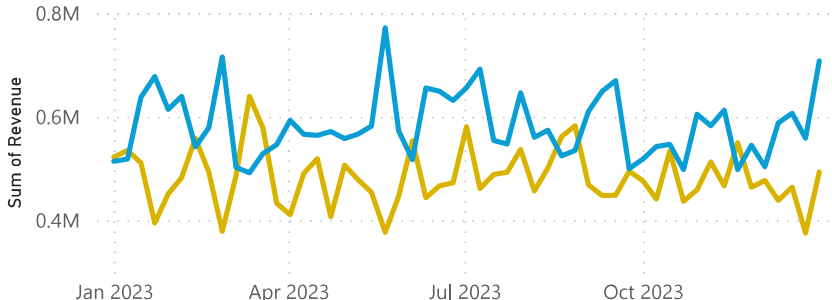
Platinum

Swipe

Online

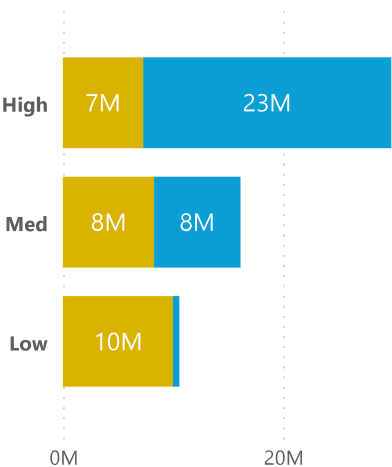
Chip

Revenue by Week

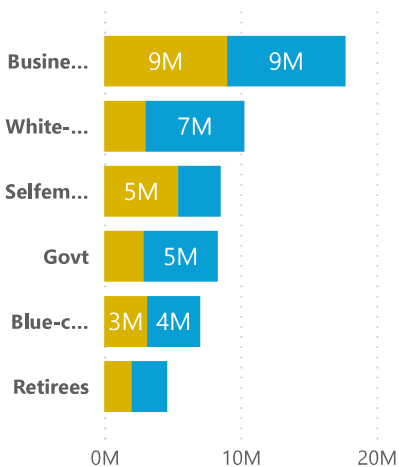


customer_job	Revenue	Interest_earned	Sum of income
Blue-collar	7040606	967751	73516911
Businessman	17697472	2584604	190350431
Govt	8335534	1182231	90834727
Retirees	4617448	641692	49619308
Selfemployeed	8542826	1141510	77659931
Total	56517011	7982480	587599783

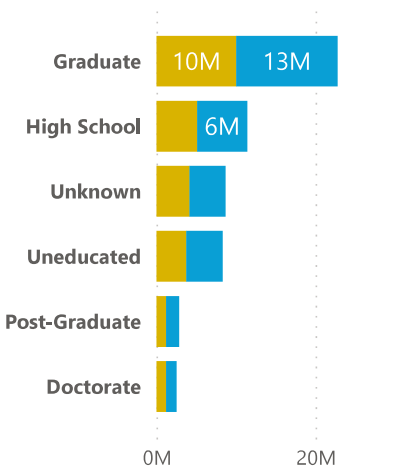
Revenue by Income Type



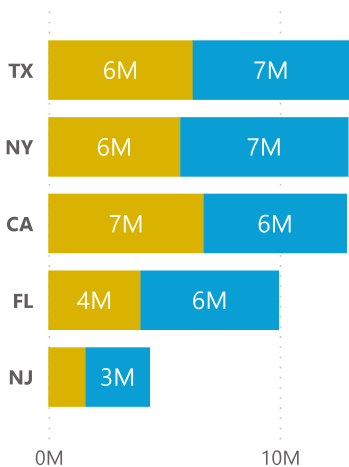
Revenue by Job Type



Revenue by Education



Top 5 State



Revenue by Marital

