

STORIES

- This is the Pie chart..
- This is the bar chart..
- This is horizontal bar..
- This is the heat map
- This is the tree map

Category

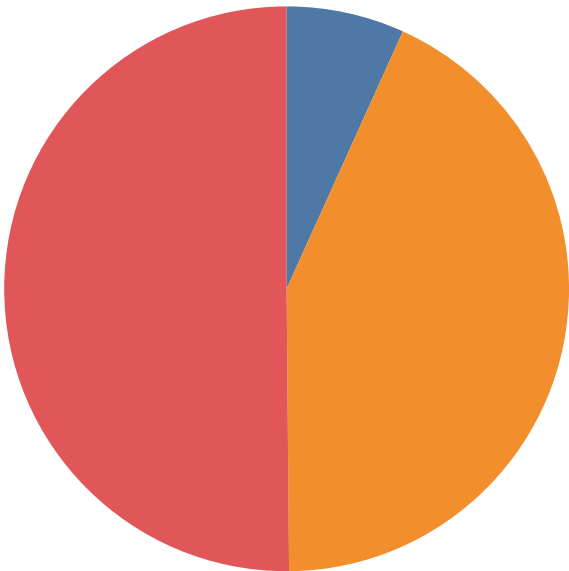
Furniture

Office Supplies

Technology

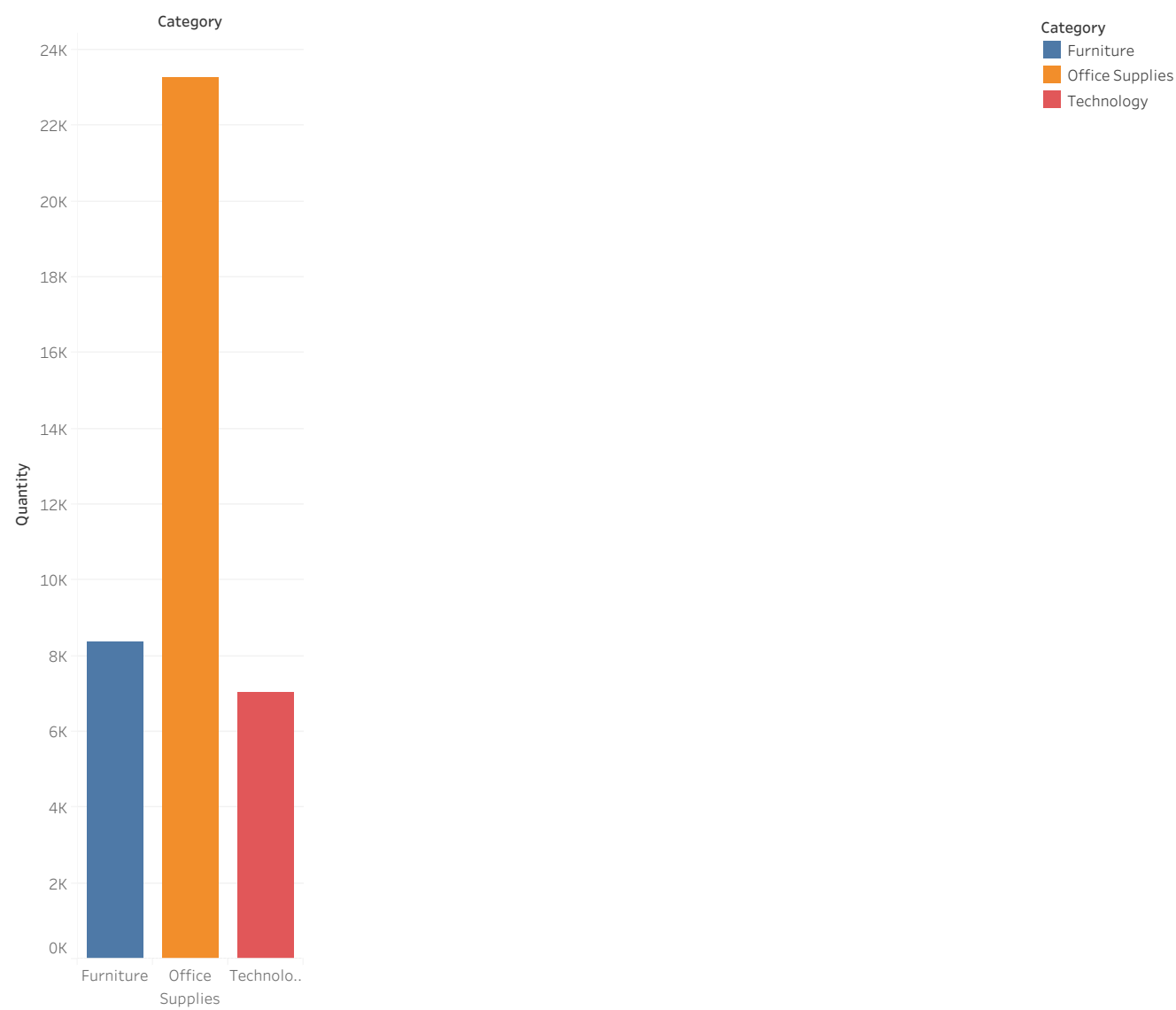
Profit

292,297



STORIES

- This is the Pie chart..
- This is the bar chart..
- This is horizontal bar..
- This is the heat map
- This is the tree map



STORIES

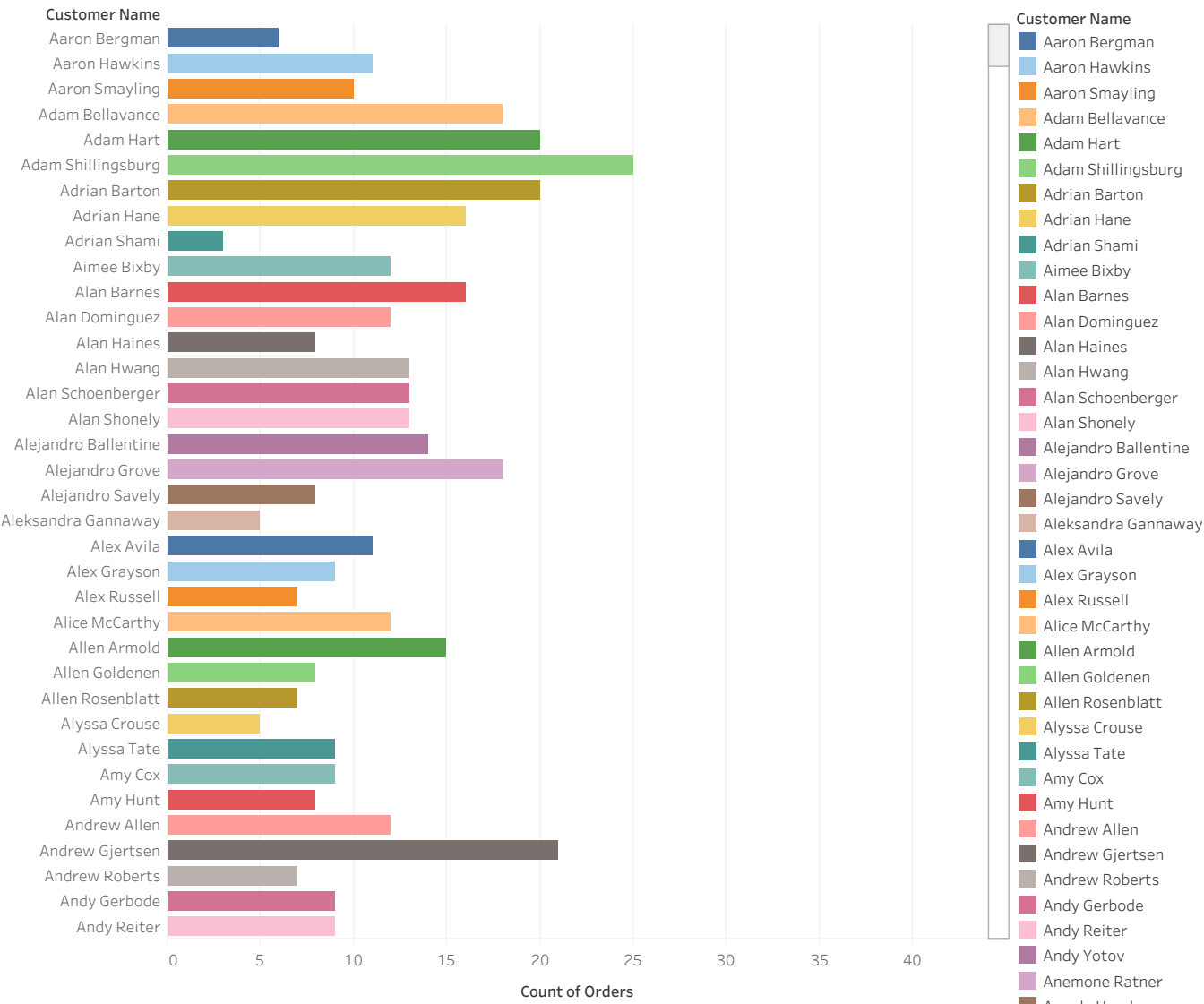
This is the Pie chart..

This is the bar chart..

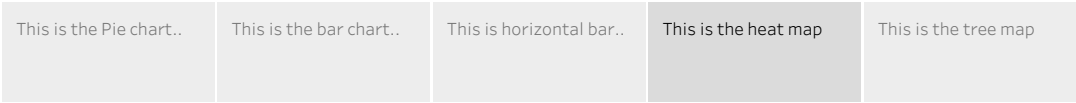
This is horizontal bar..

This is the heat map

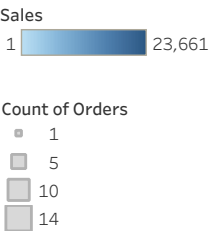
This is the tree map



STORIES



Order ID	
CA-2020-100867	■
CA-2020-107153	■
CA-2020-115238	■
CA-2020-115777	■
CA-2020-117964	■
CA-2020-119508	■
CA-2020-123625	■
CA-2020-123664	■
CA-2020-125388	■
CA-2020-126438	■
CA-2020-126634	■
CA-2020-129322	■
CA-2020-131807	■
CA-2020-132339	■
CA-2020-139675	■
CA-2020-141531	■
CA-2020-143500	■
CA-2020-146626	■
CA-2020-151799	■
CA-2020-152443	■
CA-2020-153623	■
CA-2020-153738	■
CA-2020-160325	■
CA-2020-166086	■
CA-2020-166695	■
CA-2020-184712	■
CA-2021-112224	■
CA-2021-115238	■
CA-2021-119508	■
CA-2021-129322	■
CA-2021-132548	■
CA-2021-139675	■
CA-2021-145154	■
CA-2021-150547	■
CA-2021-152681	■
CA-2021-153071	■
CA-2021-153738	■
CA-2021-154124	■
CA-2021-154231	■



STORIES

- This is the Pie chart..
- This is the bar chart..
- This is horizontal bar..
- This is the heat map
- This is the tree map

