

Credit Card Transactions Report

Q4

Q3

Q2

Q1

Week_Start_Date

All

Medium

High

Low

Silver

Blue

Gold

Platin...

M

F

Revenue

23M

Trans Count

278K

Trans Amt

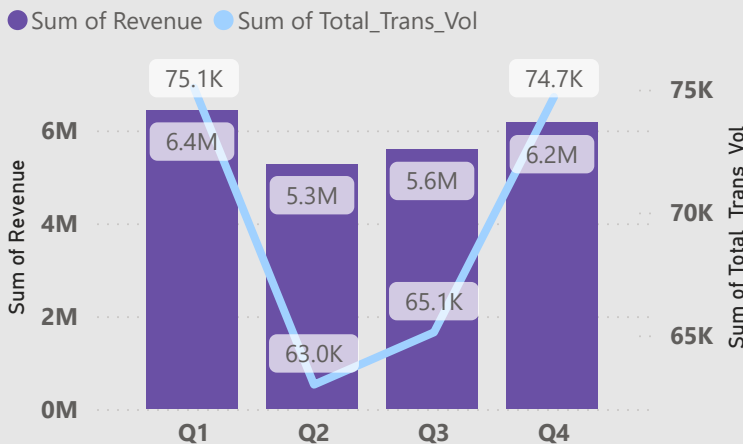
19M

Interest

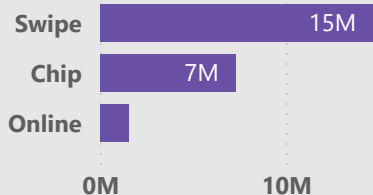
3M

Card_Category	Sum of Revenue	Sum of Total_Trans_Amt	Sum of Interest_Earned
Blue	19,807,514.79	15878707	2,784,152.79
Gold	934,131.82	767362	144,414.82
Platinum	372,170.93	317961	47,529.93
Silver	2,329,192.51	1912200	340,152.51
Total	23,443,010.05	18876230	3,316,250.05

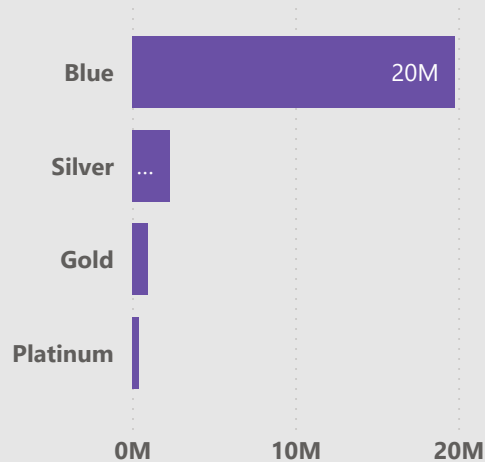
Revenue and Total_Trans_Vol by Qtr



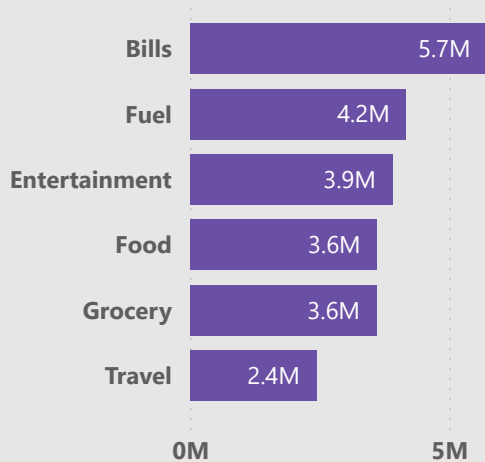
Sum of Revenue by Use Chip



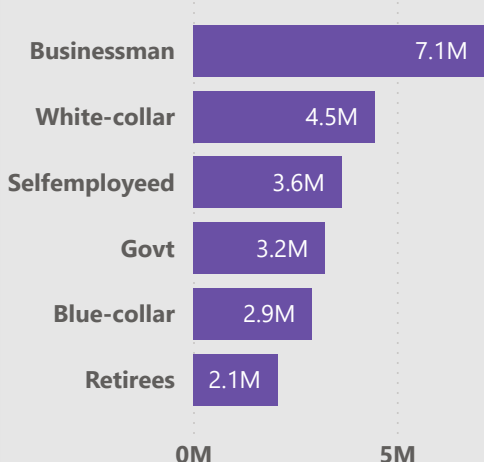
Sum of Revenue by Card_Category



Sum of Revenue by Exp Type



Sum of Revenue by Customer_Job



Sum of Revenue by Education_Level

