



FINANCE REPORT DASHBOARD

[HOME](#)[CUSTOM MONTH](#)

YEAR

[Select all](#)

2013

2014

TOTAL SALES

118.73M

TOTAL COGS

101.83M

TOTAL GROSS SALE

127.93M

TOTAL UNIT SOLD

1M

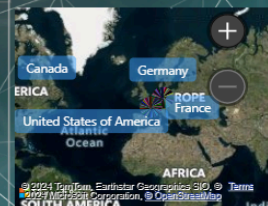
TOTAL PROFIT

16.89M

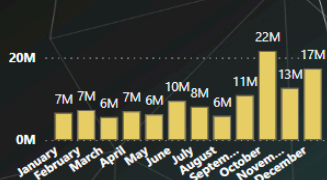
Month

All

SALES BY COUNTRY




SALES GROWTH BY YEAR

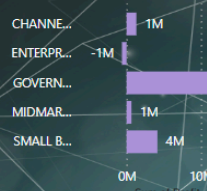


PROFIT GROWTH

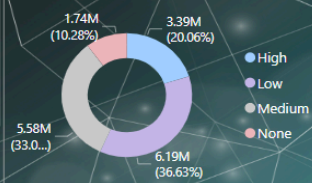
PROFIT AND SALES BY PRODUCT




PROFIT BY SEGMENT



PROFIT BY DISCOUNT BAND



SALES BY SEGMENT



SALES BY DISCOUNT BAND

