



# GLOBAL SUPER STORE SALES ANALYSIS

Select Year

Select all

2011

2012

2013

2014

Total Sales

12.64M

Total Customer

1590

Total No: Product

10K

Total Orders

51K

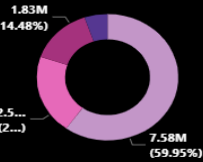
Total Profit

1.47M

Total Quantity Sold

178K

Percentage of Shipping by Ship Mode

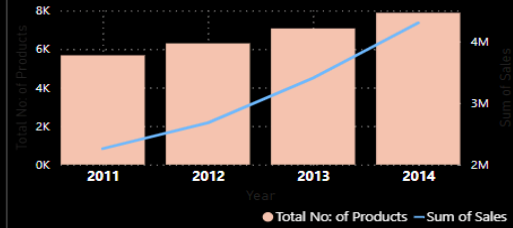


Ship Mode  
● Standar...  
● Second ...  
● First Class  
● Same Day

Sales by Country



Sales Trend Over Time



City

All

State

All

Region

All

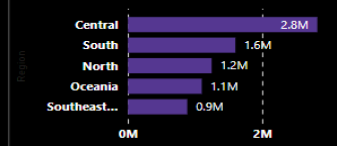
Country

All

Sales Analysis

Country	State	City	Region	Market	Total Sales
Algeria	Alger	Algiers	Africa	Africa	9,270.06
Algeria	Annaba	Annaba	Africa	Africa	2,921.43
Algeria	Batna	Barika	Africa	Africa	239.46
Algeria	Batna	Batna	Africa	Africa	1,733.31
Algeria	Bechar	Bechar	Africa	Africa	150.06
Algeria	Bordj	Bordj	Africa	Africa	234.08
Total					12,642,501.91

Sales by Region



Sales by Market

