

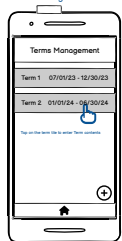
Elements and misc




D1 - Changes on Courses Add/View/Edit

1. Terms swipe items have Course Title, Course Status, and Dates. This gives more information to the user compared to the old version
2. Removed the Home button and "+" icon and placed the "Back" and "Add Course" buttons under Terms swipe items so it will be easier for a user to identify the functionality and reach it.
3. In Add/Edit a Course screens added a Course Status picker to reflect requirements from B.2.
4. Changed "Set notifications for start/end dates" for Add/Edit courses selector to switch element to adhere more to mobile design
5. Changed Course View and divided course information into foldable sections, allowing users to detect needed information about the course faster.
6. Added "Share Notes" button to share Course Notes. Changed the "Back" button to "Return to Term Courses". Changed "Assessments" button to "Course Assessments"

Terms Management Screen



Term Courses Screen



Term Title press

Edit Term Flow

Delete Term Flow

Add Course flow (Plus icon press)


Tap on the term title to enter Term view

Term Courses Screen




Edit icon press

Edit a Course Screen




Edit a Course Screen (Continue, scroll down)




Edit fields content changed

Edit a Course Screen (date picker)




Edit a Course Screen (Continue, scroll down)



Edit fields content changed

Edit a start/end date w/



Save button is pressed

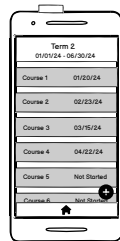
Cancel button is pressed

Edit a Course Screen - Confirm Save Alert




Ok button pressed

Term Courses Screen



Changed end date is reflected

Edit a Course Screen - Cancel Changes Alert



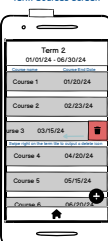
Cancel button pressed

Term Courses Screen



No changes were saved

Term Courses Screen



Term Courses Screen




Term Courses Screen



Term Courses Screen




Term Courses Screen




Course has been deleted

Add a Course Screen




Add a Course Screen (Continue, scroll down)



Fill the fields and Save Button press

Add a start date w/picker

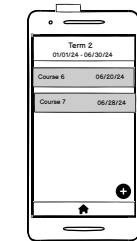


Fill the fields and Save Button press

Term Courses Screen



Term Courses Screen (Continue scrolling down to added course)

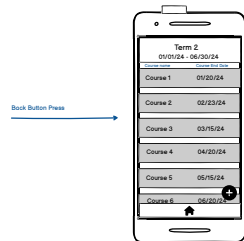


Back to Term Course screen with an added term

Term Courses View



Term Courses Screen



Back Button Press

User is back on Term Courses screen