


## Credit Card Customer Report



Week\_Start\_Date  
All

Revenue

55M

Income

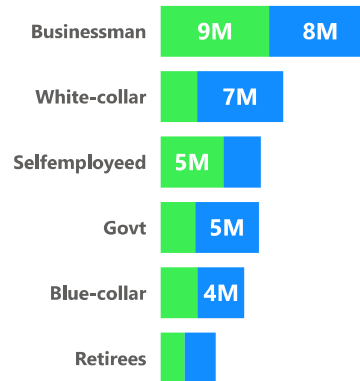
576M

Avg CSS

3.19

Sum of Revenue by Customer\_Job and Gender

F M



M

30M

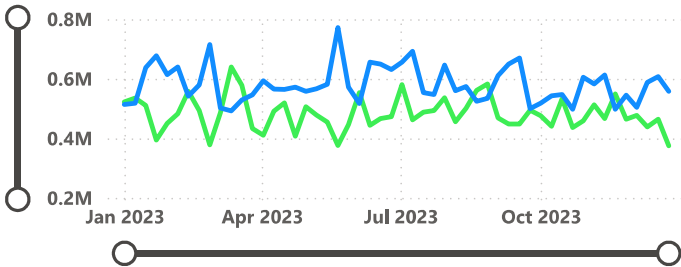
F

25M

Card\_Category  
All

Sum of Revenue by Week

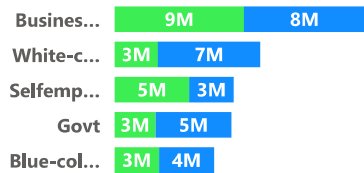
F M



| Customer_Job  | Sum of Revenue | Sum of Total_Trans_Amt | Sum of Income |
|---------------|----------------|------------------------|---------------|
| Retirees      | 4535184        | 3623120                | 48675030      |
| Blue-collar   | 6904279        | 5488838                | 72262158      |
| Selfemployeed | 8261758        | 6395026                | 75313288      |
| Govt          | 8111701        | 6507875                | 88773989      |
| White-collar  | 10114656       | 8221742                | 103930055     |
| Businessman   | 17387832       | 14285412               | 186959919     |
| Total         | 55315410       | 44522013               | 575914439     |

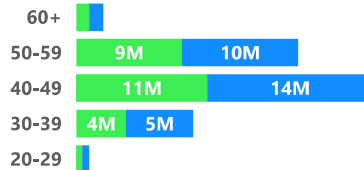
Sum of Revenue by Customer\_Job and Gender

F M



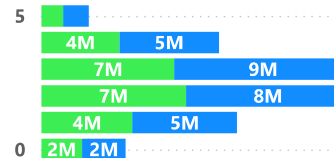
Sum of Revenue by Customer Age group and Gender

F M



Sum of Revenue by Dependent\_Count and Gender

F M



Sum of Revenue by Marital\_Status and Gender

F M

