



COFFEE SHOP SALES



Sales Report

FILTER PANEL

Mont

May 2023

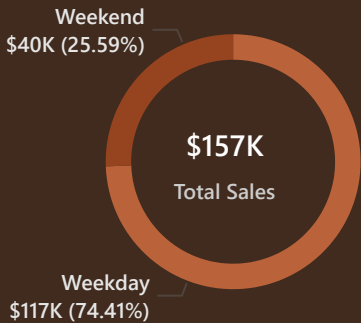
May 2023

Mon Tue Wed Thu Fri Sat Sun

1	2	3	4	5	6	7
8	9	10	11	12	13	14
15	16	17	18	19	20	21
22	23	24	25	26	27	28
29	30	31				

Hover on this visual to see details

Sales by Weekday / Weekend



Sales by Store Location

Hell's Kitchen | \$52.60K

▲ +30.5% | +12.3K vs LM

Astoria | \$52.43K

▲ +32.8% | +13.1K vs LM

Lower Manhattan | \$51.70K

▲ +32.0% | +12.5K vs LM

Total Sales

\$157K

▲ +31.8% | +37.8K vs LM



Total Orders

33527

▲ +32.3% | +8.2K vs LM



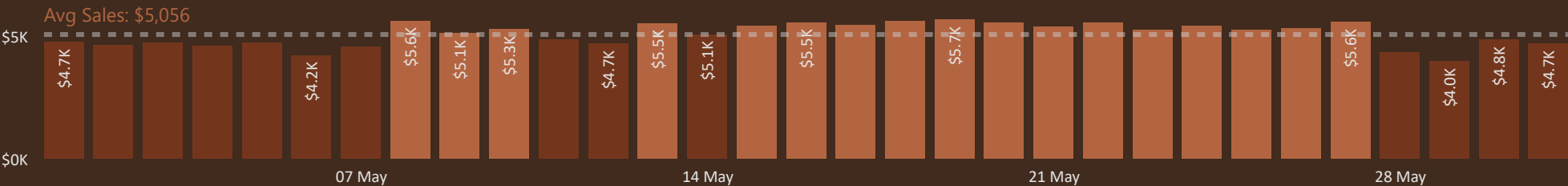
Total Quantity Sold

48233

▲ +32.3% | +11.8K vs LM



Sales Trend over the Period



Sales by Product Category

Coffee | \$60.36K

▲ +31.3%

Tea | \$44.54K

▲ +33.5%

Bakery | \$18.57K

▲ +32.4%

Drinking Chocolate | \$16.32K

▲ +33.0%

Coffee beans | \$8.77K

▲ ...

Branded | \$2.89K

Loose Tea | \$2.40K

Flavours | \$1.91K

Packaged Chocolate | \$0.98K

Sales by Product Category

Barista Espresso | \$20.42K

\$20K

Brewed Chai tea | \$17.43K

\$17K

Hot chocolate | \$16.32K

\$16K

Gourmet brewed coffee | \$15.56K

\$16K

Brewed herbal tea | \$10.93K

\$11K

Brewed Black tea | \$10.78K

\$11K

Premium brewed coffee | \$8.74K

\$9K

Organic brewed coffee | \$8.35K

\$8K


Scone | \$8.31K

\$8K

Drip coffee | \$7.29K

\$7K

Sales by Days | Hours



Hour	Mon	Tue	Wed	Thu	Fri	Sat	Sun	Total
6								\$5K
7								\$14K
8								\$19K
9								\$19K
10								\$20K
11								\$10K
12								\$9K
13								\$9K
14								\$9K
15								\$10K
16								\$9K
17								\$9K
18								\$8K
19								\$6K

Total Sales

\$6,98,812

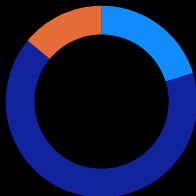
01 January 2023

Total Orders

149116

Total Quantity Sold

214470



Qty
Sales
Orders

▼ vs LM

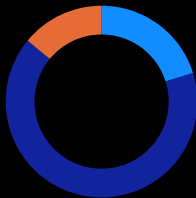
Total Sales

\$6,98,812

Fri Hour No: 12

Total Orders

149116



Qty

Sales

Orders

Total Quantity Sold

214470

▼ vs LM