

Credit Card Transaction Report

Total Transaction Amt

45M

revenue

55.32M

Total Interest Earned

7.84M

Total Transaction Vol

656K

Card_Category	Sum of Revenue	Sum of Total_Trans_Amt	Sum of Interest_Earned
Blue	46,139,397.74	36957875	6,495,887.74
Gold	2,454,072.16	2024078	373,784.16
Platinum	1,135,608.05	953314	161,629.05
Silver	5,586,332.28	4586746	812,081.28
Total	55,315,410.23	44522013	7,843,382.23

QTR

Q1

Q2

Q3

Q4

Gender

F

M

card category

Blue

Platinum

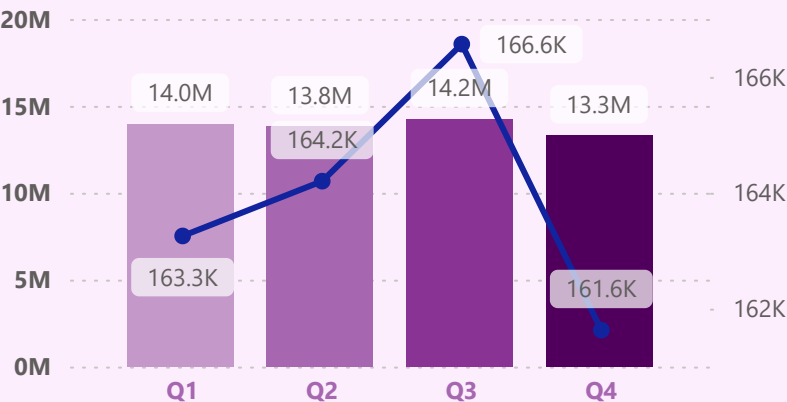
Gold

Silver

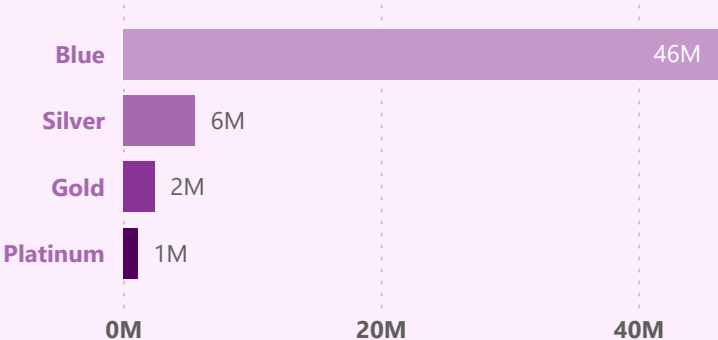
AVG INCOME

56.98K

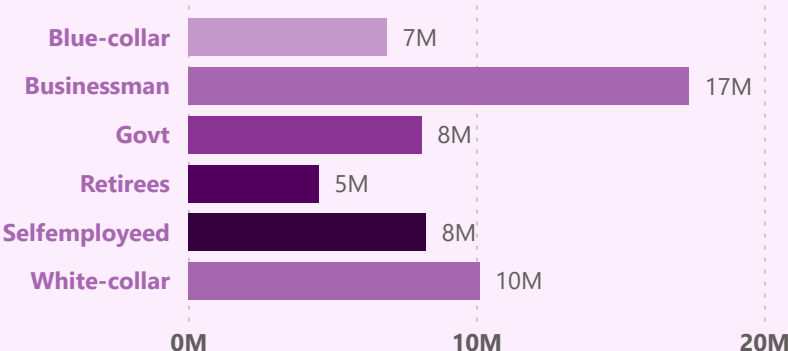
Revenue and Sum of _Trans_Vol by Qtr



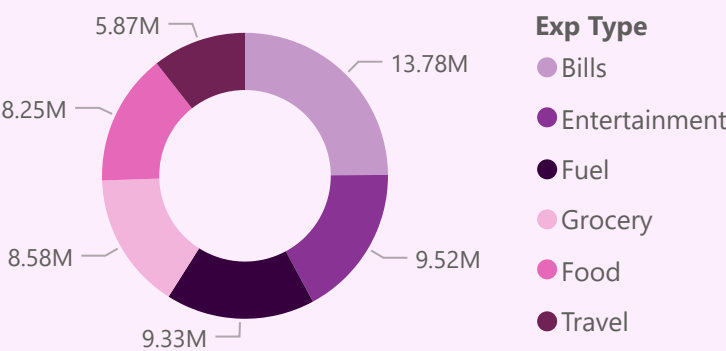
Revenue by Card Category



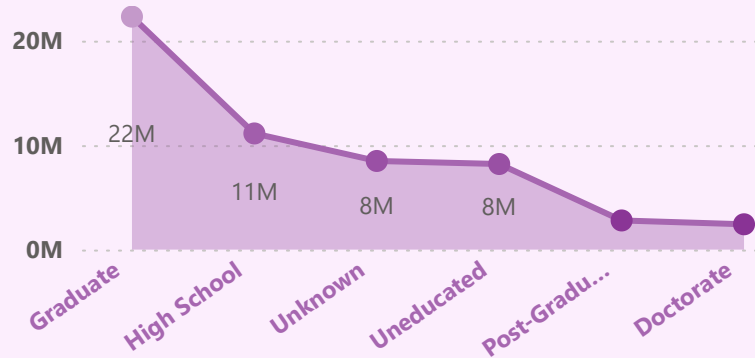
Revenue by Customer Job



Revenue by Exp Type



Revenue by Education Level



Credit Card Customer Report

Avg Cust Age

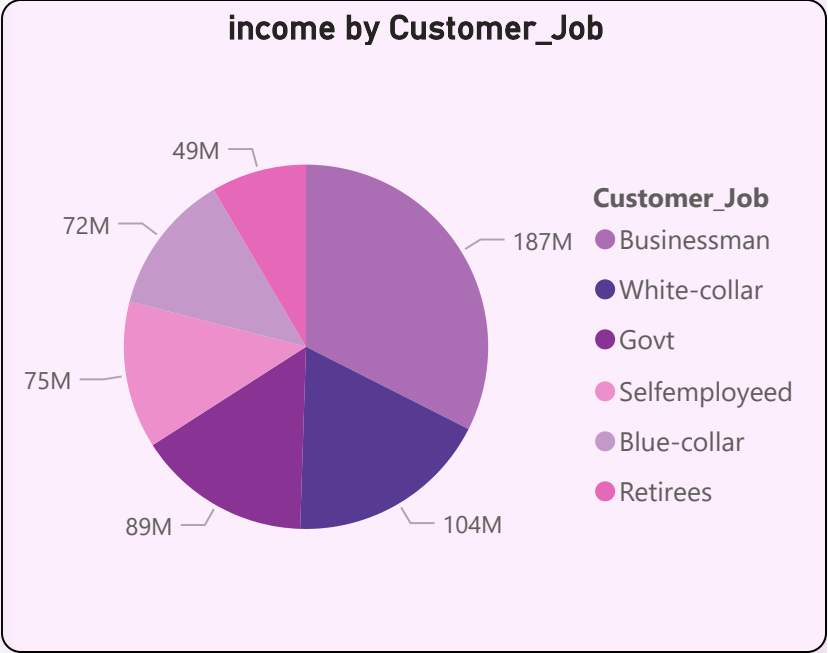
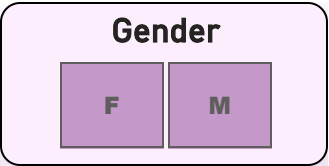
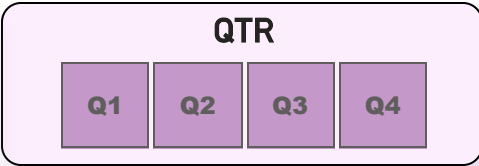
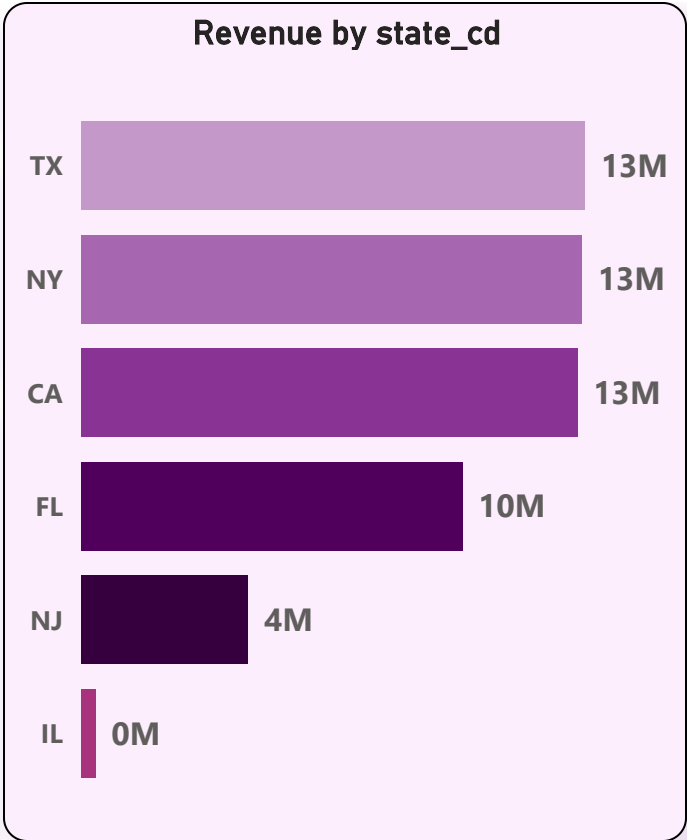
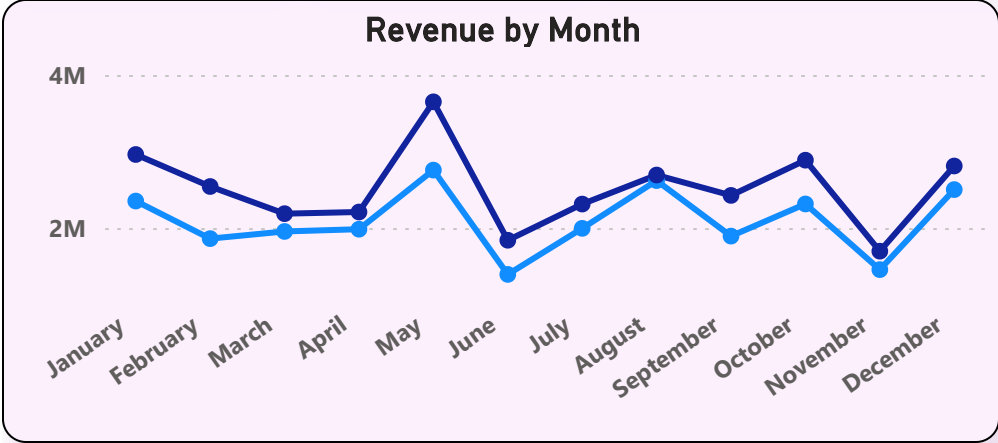
46

Satisfaction Score

3.19

Average of Income

56.98K



age group	Gender	Sum of Revenue	Satisfaction_Score	Sum of Income
20-30	F	481,308.81	360	4312800
30-40	F	4,092,368.05	3307	36497438
40-50	F	10,761,589.48	8239	97057649
50-60	F	8,684,941.70	5889	81341302
60+	F	1,073,565.15	1004	9340107
20-30	M	571,002.38	327	5914420
30-40	M	5,489,531.11	2589	62845062
40-50	M	13,521,908.19	6117	157667406
50-60	M	9,503,823.39	3671	108483339
60+	M	1,135,371.97	734	12454916
Total		55,315,410.23	32237	575914439

