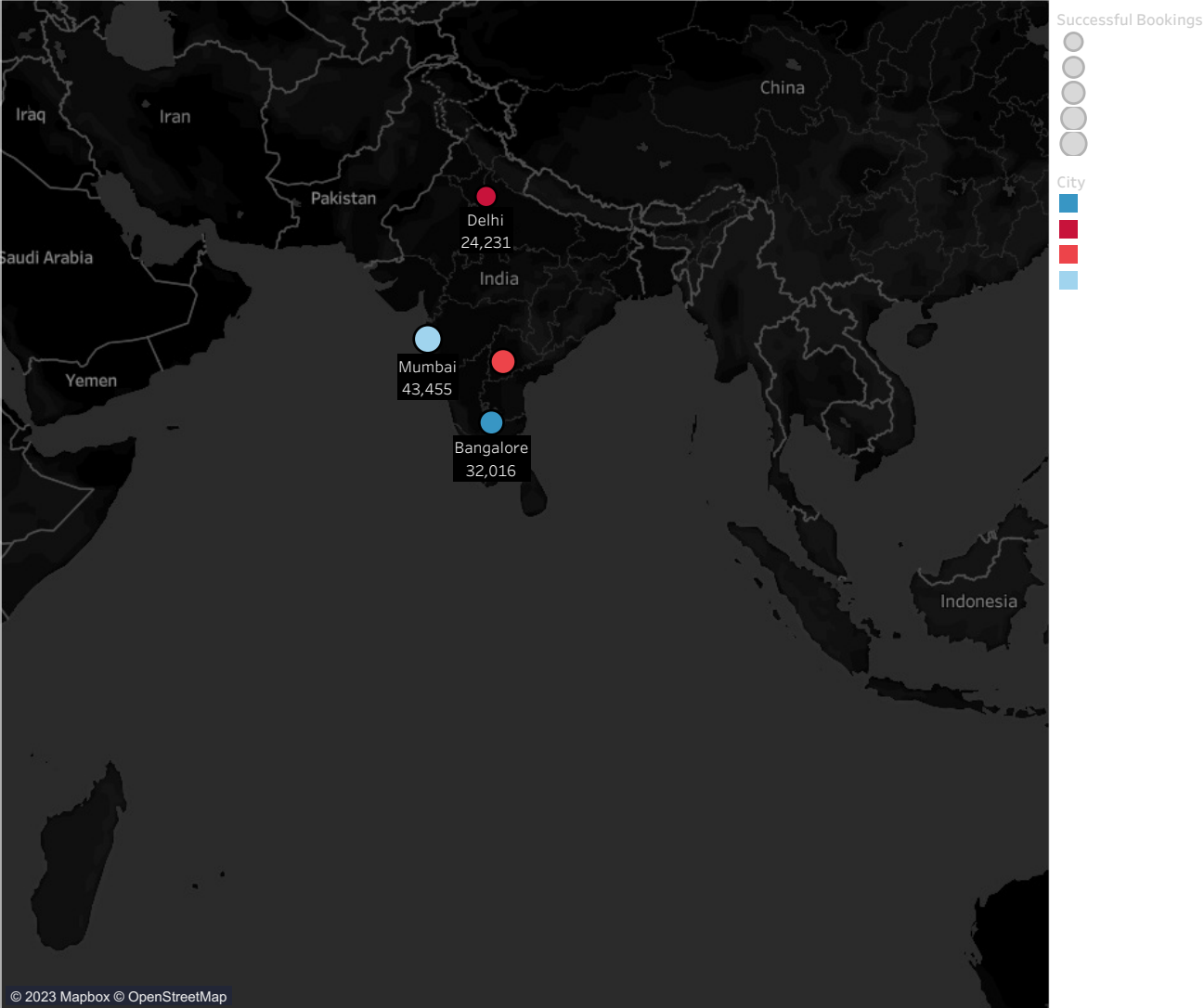


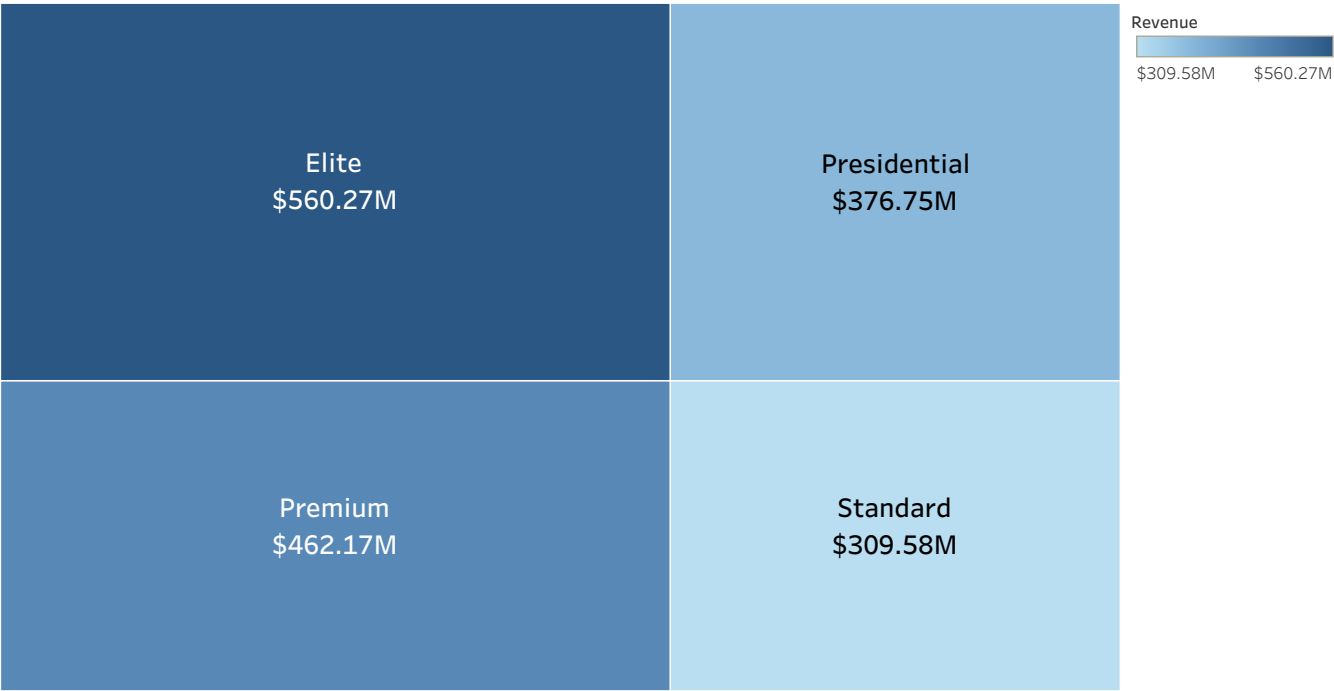
RADISSON ANALYSIS STORY

Mumbai has needs highest number of successful bookings	Elite and Premium room classes are the top two highest revenue contributors	Others platforms and Make your trip contributed 42% of the total checkedout bookings	All the prope rties ..
--	---	--	------------------------



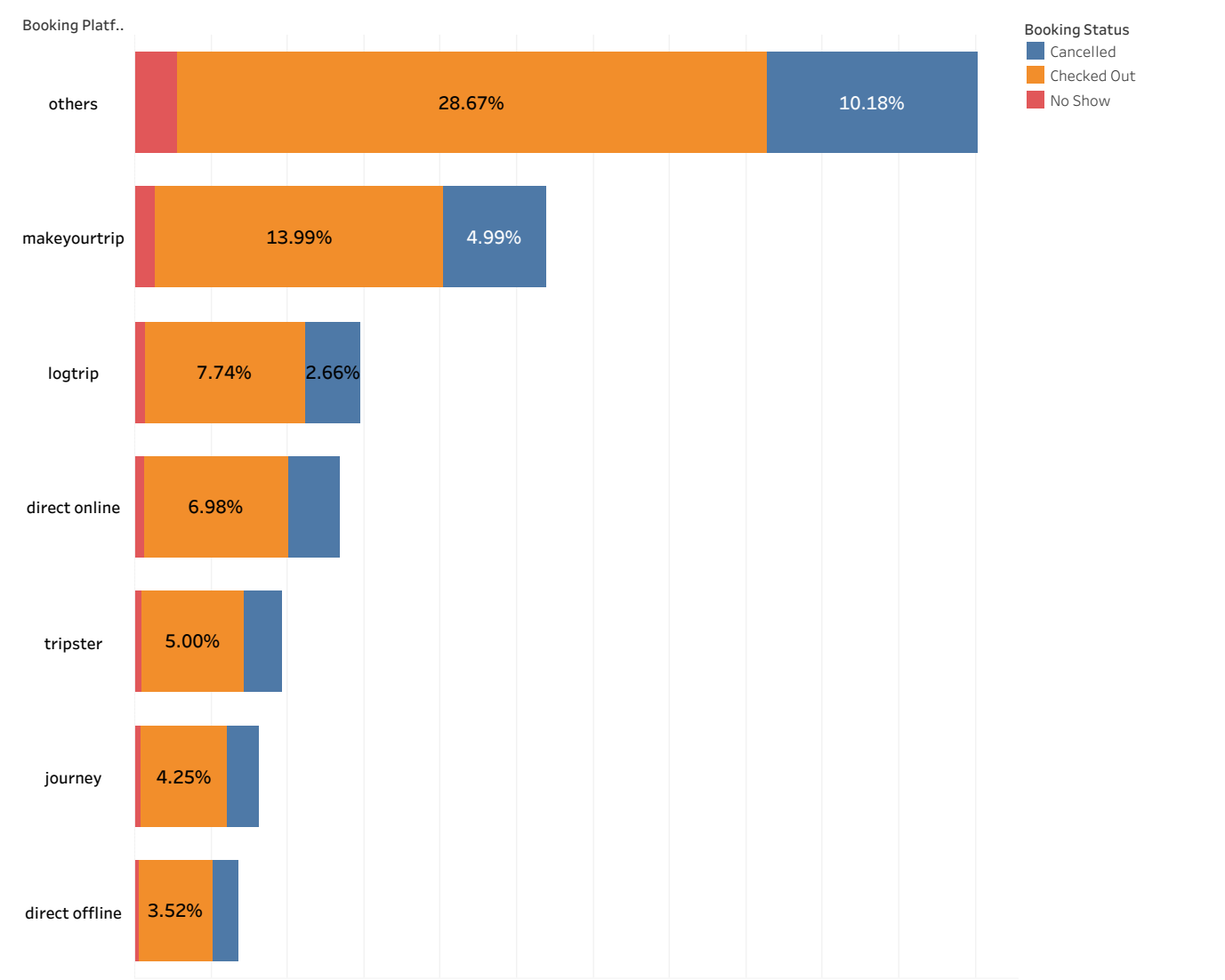
RADISSON ANALYSIS STORY

Mumbai has needs highest number of successful bookings	Elite and Premium room classes are the top two highest revenue contributors	Others platforms and Make your trip contributed 42% of the total checkedout bookings	All the prope rties ..
--	---	--	------------------------



RADISSON ANALYSIS STORY

Mumbai has need..	Elite and Premium room classes are the top two highest revenue contributors	Others platforms and Make your trip contributed 42% of the total checkedout bookings	All the properties have average 25% cancellation rate and 50% occupancy rate
-------------------	---	--	--



RADISSON ANALYSIS STORY

Mumbai has need..	Elite and Premium room classes are the top two highest revenue contributors	Others platforms and Make your trip contributed 42% of the total checkedout bookings	All the properties have average 25% cancellation rate and 50% occupancy rate
-------------------	---	--	--

Radisson Bay	16562	\$56.44M	9,016	4,820	53.46%	25.27%
	17562	\$51.91M	7,636	3,424	44.84%	25.44%
	18562	\$69.26M	11,132	7,333	65.87%	24.70%
	19562	\$82.44M	8,832	5,812	65.81%	24.33%
Radisson Blu	16561	\$57.93M	6,716	4,418	65.78%	25.51%
	17561	\$73.92M	7,820	5,183	66.28%	24.52%
	18561	\$56.04M	9,844	6,458	65.60%	24.17%
	19561	\$72.96M	10,764	5,736	53.29%	24.65%
Radisson City	16560	\$54.93M	8,740	4,693	53.70%	24.12%
	17560	\$88.00M	11,316	6,013	53.14%	25.06%
	18560	\$61.01M	10,028	6,638	66.19%	24.03%
	19560	\$81.88M	9,108	5,979	65.65%	26.38%
Radisson Exotica	16559	\$118.45M	11,132	7,338	65.92%	24.61%
	17559	\$94.00M	9,292	6,142	66.10%	24.01%
	18559	\$47.84M	11,776	5,256	44.63%	24.35%
	19559	\$60.02M	8,740	4,705	53.83%	24.48%
Radisson Grands	16558	\$36.06M	4,784	3,153	65.91%	25.06%
	17558	\$74.73M	9,384	5,036	53.67%	25.66%
	18558	\$46.25M	8,372	4,475	53.45%	24.98%
	19558	\$54.49M	9,844	4,371	44.40%	24.55%
Radisson Palace	16563	\$89.14M	10,764	7,147	66.40%	25.26%
	17563	\$101.51M	9,568	6,337	66.23%	24.38%
	18563	\$44.84M	8,924	4,728	52.98%	25.95%
	19563	\$68.60M	10,120	5,413	53.49%	25.35%
Radisson Seaso..	17564	\$66.13M	8,924	3,982	44.62%	24.79%