



# BANKING DASHBOARD

LOAN DEPOSIT

DEPOSIT ANALYSIS

SUMMARY

Year of Joining	2008	2018	2019	2020	2021
Gender	Female		Male		
Total Clients 2940		Total Loan 4.38bn			
Total Deposits 2.01bn		Total Fees 158.19M			
Saving Account Amount 698.73M		Checking Account Amount 963.28M			

[HOME](#)[LOAN ANALYSIS](#)[DEPOSIT ANALYSIS](#)[SUMMARY](#)

2008

2018

2019

2020

2021

Banking Relationship

All

Gender

All

Investment Advisor

All

Total Loan

4.38bn



Bank Loan

1.77bn



Business Lending

2.60bn

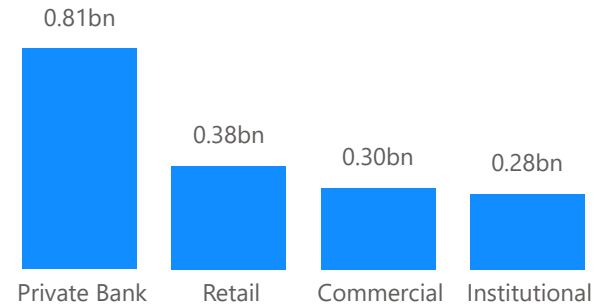


Credit Card

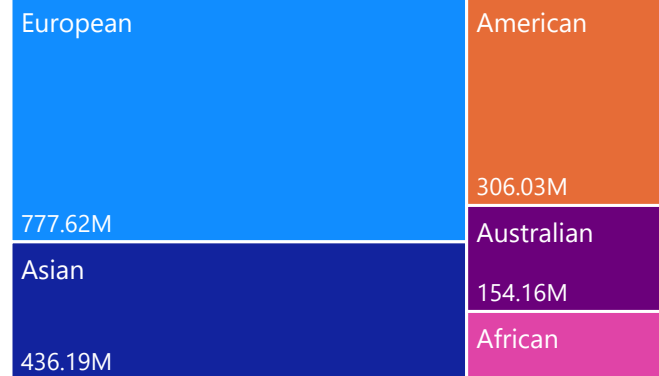
9.53M



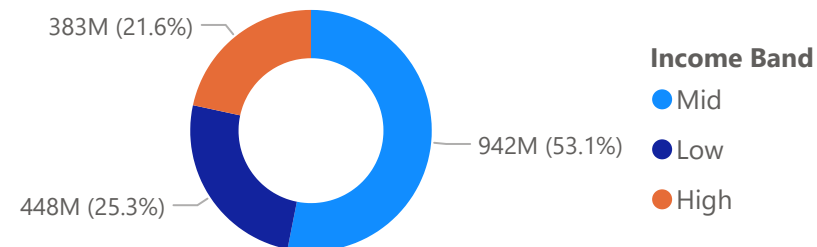
Bank Loans by Banking Relationship



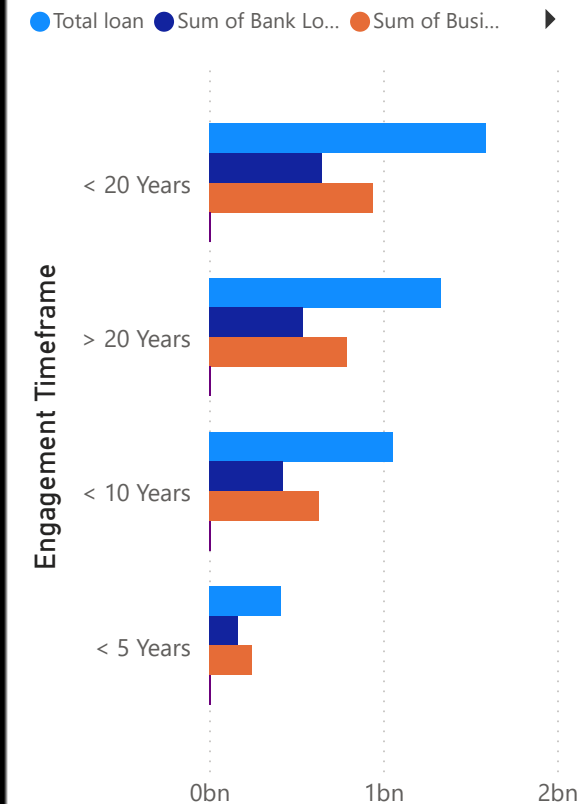
Bank Loans by Nationality



Bank Loans by Income Band



Loans &amp; Balances by Engagement Timeframe



[HOME](#)[LOAN ANALYSIS](#)[DEPOSIT ANALYSIS](#)[SUMMARY](#)

2008

2018

2019

2020

2021

Banking Relationship

All

Gender

All

Investment Advisor

All

Total Deposits

3.77bn



Bank Deposit

1.77bn



Foreign Currency Amount

89.65M



Savings Account Amount

698.73M



Checking Account Amount

963.28M



Bank Deposits by Income Band

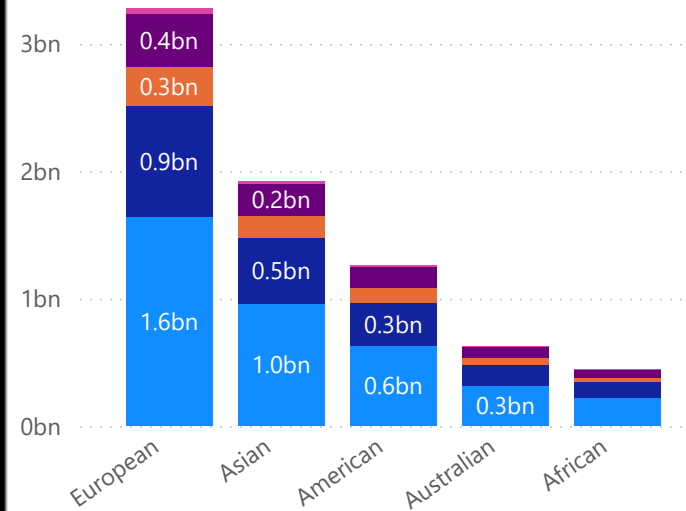
Mid

Low

High

Deposits by Nationality

● Total Deposits ● Sum of Ba... ● Sum of Savi... ● Sum of Ch...



Total Deposits by Engagement Timeframe

Engagement Timeframe

&lt; 20 Years

1.4bn

&gt; 20 Years

1.1bn

&lt; 10 Years

0.9bn

&lt; 5 Years

0.4bn

Banking Relationship

All

Gender

All

Investment Advisor

All

Total Clients

3000



Total Loan

4.38bn



Bank Loan

1.77bn



Bussiness Lending

2.60bn



Total Deposit

3.77bn



Total Fees

158.19M



Bank Deposit

2.01bn



Checking Account Amount

963.28M



Total CC Amount

4391



Saving Account Amount

698.73M



Foreign Currency Amount

89.65M



Engagement Account

17M

