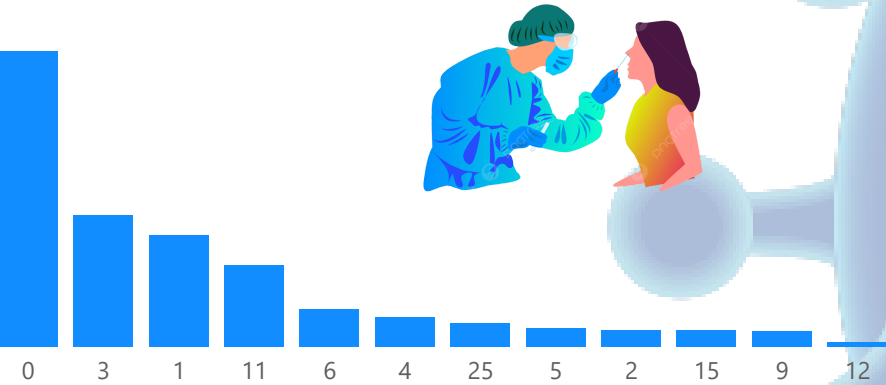


Covid -19 Daily Case Trends

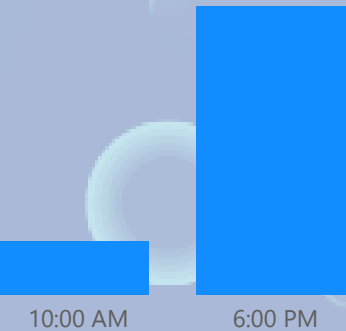
88bn Sum of TotalSamples 13.02bn Sum of Negative 320M Sum of Positive 6103 Sum of Confirmed 25 Max of Cured 109 Sum of Deaths

Date						State/UnionTerritory					
Thursday, January 30, 2020	Friday, January 31, 2020	Saturday, February 01, 2020	Sunday, February 02, 2020	Monday, February 03, 2020	Tuesday, February 04, 2020	Andaman and Nicobar Islands	Andhra Pradesh	Bihar	Chandigarh	Chhattisgarh	Delhi

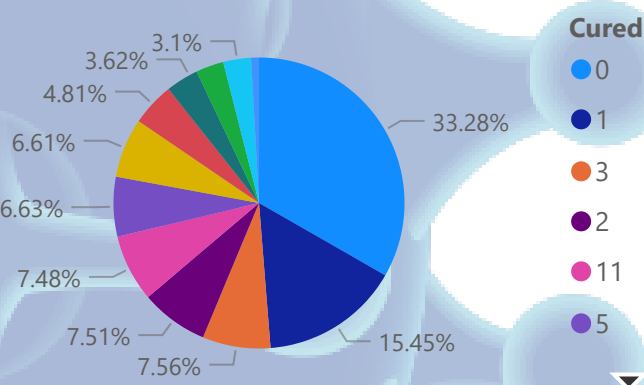
Total Confirmed by Cured



Total of Deaths by Time



Sum of TotalSamples by Cured



Sum of Deaths and Sum of Cured by Confirmed

Sum of Deaths Sum of Cured



Covid-19 Geospatial Analysis

446
Count of State/UnionTerritory

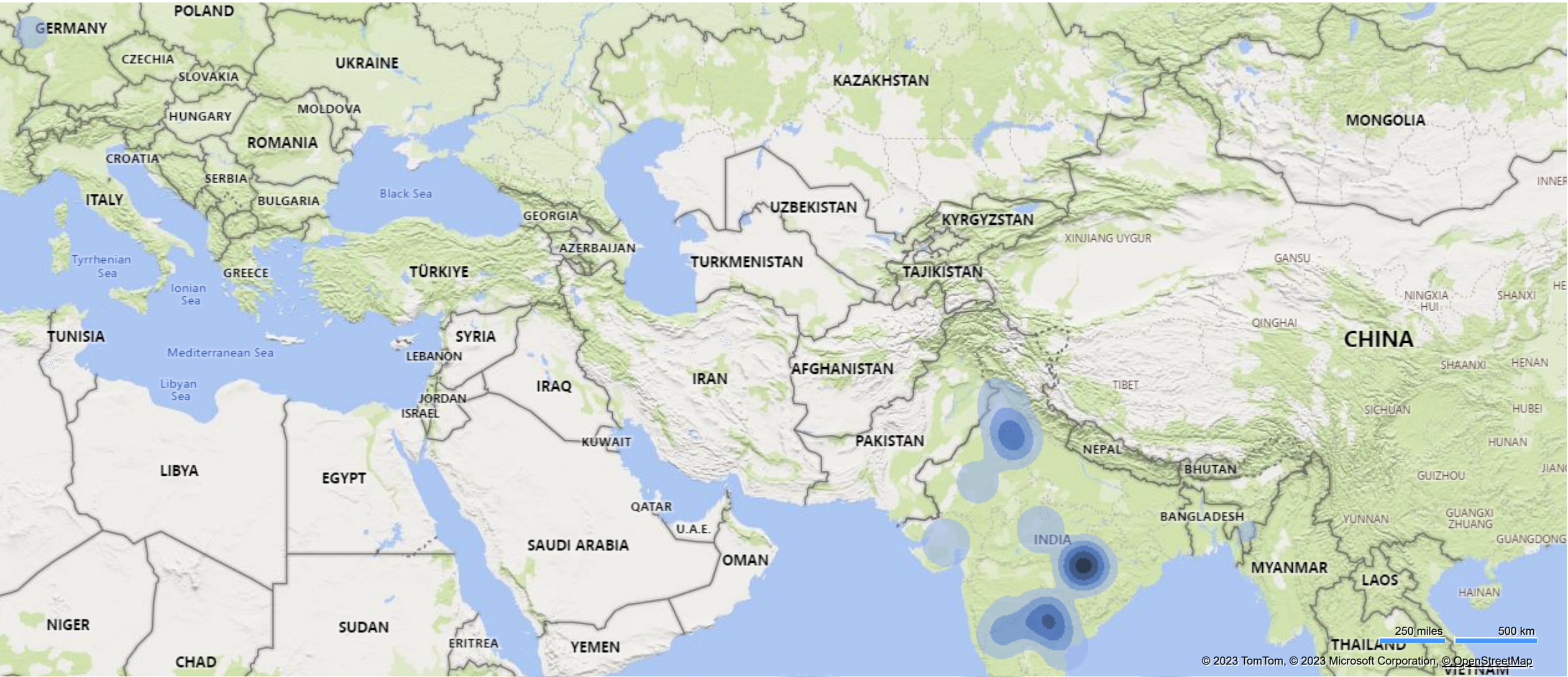
6103
Sum of Confirmed

5436
Sum of ConfirmedIndianNational

667
Sum of ConfirmedForeignNational

Count of Confirmed and Sum of ConfirmedIndianNational by State/UnionTerritory and ConfirmedForeignNational

44/44 displayed



Covid-19 Vaccine Analysis

27bn

Sum of Total Individuals Vaccinated

6bn

Sum of Female(Individuals Vaccinated)

7bn

Sum of Male(Individuals Vaccinated)

2M

Sum of Transgender(Individuals Vaccinated)

State/UnionTerritory

Andaman and Nicobar Islands	Andhra Pradesh	Bihar	Chandigarh	Chhattisgarh	Delhi	Goa	Gujarat	Haryana	Himachal Pradesh	Jammu and Kashmir	Karnataka
-----------------------------	----------------	-------	------------	--------------	-------	-----	---------	---------	------------------	-------------------	-----------



Time	10:00 AM					
Updated On	Sum of 18-44 Years(Individuals Vaccinated)	Sum of 45-60 Years(Individuals Vaccinated)	Sum of 60+ Years(Individuals Vaccinated)	Sum of ConfirmedIndianNational	Sum of Cured	Sum of Deaths
01/02/2021	0.00	0.00	0.00	642	66	
01/03/2021	0.00	0.00	0.00	642	66	
01/04/2021	8,655,253.00	15,842,074.00	28,387,516.00	642	66	
01/05/2021	13,613,245.00	52,834,013.00	49,283,713.00	642	66	
01/06/2021	34,381,619.00	66,610,059.00	55,506,695.00	642	66	
01/07/2021	0.00	0.00	0.00	642	66	
01/08/2021	0.00	0.00	0.00	642	66	
02/02/2021	0.00	0.00	0.00	642	66	
02/03/2021	0.00	0.00	0.00	642	66	
02/04/2021	8,814,043.00	17,969,003.00	29,442,160.00	642	66	
02/05/2021	13,675,243.00	53,053,398.00	49,356,532.00	642	66	
02/06/2021	35,626,183.00	67,267,068.00	55,764,411.00	642	66	
02/07/2021	0.00	0.00	0.00	642	66	
02/08/2021	0.00	0.00	0.00	642	66	
03/02/2021	0.00	0.00	0.00	642	66	
03/03/2021	0.00	0.00	0.00	642	66	
03/04/2021	8,957,595.00	19,666,889.00	30,284,459.00	642	66	
03/05/2021	13,960,560.00	53,441,801.00	49,560,564.00	642	66	
03/06/2021	37,154,879.00	67,990,363.00	56,063,287.00	642	66	
03/07/2021	0.00	0.00	0.00	642	66	
03/08/2021	0.00	0.00	0.00	642	66	
Total	2,354,572,770.00	4,959,495,559.00	4,567,670,754.00	677	67	

Narrative and Insights

Sum of Deaths trended up, resulting in a 441.18% increase between Saturday, December 30, 1899 and Saturday, December 30, 1899.

Sum of Cured and Sum of Deaths diverged the most when the Confirmed was 41, when Sum of Cured were 30 higher than Sum of Deaths.

□

Across all 12 Cured, Sum of Confirmed ranged from 33 to 2309.