

Scratch Hunter Challenge

T&T Hackathon Hamburg / 22.04.2018

Stayko Popov



Damit kommt jeder Mann zu früh.

(Mieten Sie den Mercedes SL mit 306 PS. Per Handyservice unter 0180/500 22 02* mit dem Kennwort „SL“)



The future has arrived.

Together creating the perfect business trip



Mietwagenübergabeprotokoll

Multi-Point Inspection Report Card

Customer Name: _____ Year/Model: _____ Date: _____

RO/ Tag: _____ Mileage: _____

CHECKED AND OKAY AT THIS TIME	MAY REQUIRE FUTURE ATTENTION	REQUIRES IMMEDIATE ATTENTION
Check Every 5,000 (or 3,000) Miles		
<input type="checkbox"/> OK	<input type="checkbox"/> ADD	<input type="checkbox"/> REMOVE
<input type="checkbox"/> Window washer fluid level	<input type="checkbox"/> Transmission fluid level	<input type="checkbox"/> Brake fluid level
<input type="checkbox"/> Power steering fluid level	<input type="checkbox"/> Coolant recovery reservoir fluid level	<input type="checkbox"/> 4 x 4 transfer case, front drive axle, clutch reservoir fluid (truck only)
<input type="checkbox"/> Operation of horn, interior lights, exterior lamps, turn signals, hazard and brake lamps	<input type="checkbox"/> Windshield washer spray, wiper operation and wiper blades	<input type="checkbox"/> Windshield for cracks, chips and pitting
<input type="checkbox"/> Radiator, heater, and air-conditioning hoses for leaks and damage	<input type="checkbox"/> Engine air cleaner filter	<input type="checkbox"/> Oil and/or fluid leaks
<input type="checkbox"/> Constant velocity (CV) drive axle boots (if equipped)	<input type="checkbox"/> Exhaust system (leaks, damage, loose parts)	<input type="checkbox"/> Drive shaft, transmission, u-joint and shift linkage (if equipped) and lubricate (as needed)
<input type="checkbox"/> Steering and steering linkages and lubricate	<input type="checkbox"/> Suspension (shocks/struts for bounce/leaks/damage) and lubricate	<input type="checkbox"/> Check Every 15,000 (Plus Above)
<input type="checkbox"/> Brake system (includes lines, hoses, and parking brake) and wheel and for end-play and bearing noise	<input type="checkbox"/> Engine Cooling system, hoses and clamps	<input type="checkbox"/> Check Every 30,000 (Plus Above)
<input type="checkbox"/> Accessory drive belt(s)	<input type="checkbox"/> Battery terminals (clean if necessary)	<input type="checkbox"/> Clutch operation
<input type="checkbox"/> Evaporative fuel system hoses and tubes (only at 60,000 mile intervals pre-1999 vehicles)		

Comments: _____

Service Advisor: _____

Technician: _____ Customer Signature: _____

Customer Copy

WEEKLY STANDARD MINIVAN (SMV) VEHICLE INSPECTION CHECKLIST (One driver per form)

Driver's Signature: _____ Week of: _____

Driver's Name: _____

Manufacturer: _____ Model Year: _____ Last six digits of vin# _____ Agency Vehicle # _____

Beginning Mileage _____ Ending Mileage _____

Manufacturer's Recommended Service Interval _____ miles:

Maintenance due within 500 miles _____


Maintenance past due _____

Mechanical failure, describe on back of form _____

Inspect and check each item below:

	S	M	T	W	T	F	S		S	M	T	W	T	F	S
Vehicle Exterior								Electrical Continued							
Signs of leaks under vehicle								Emergency flashers							
Tires inflated								Horn							
Windows and mirrors clean								Windshield wipers							
Doors open/close								Brakes							
Under hood								CHECKED BY ANOTHER PERSON OR BY MIRROR							
Oil level								Brake Lights							
Windshield washer fluid								Backup lights							
Hoses, dripping fluids, cracked or leaking								Rear left turn signal							
Belts not frayed or cracked								Rear right turn signal							
VEHICLE INTERIOR								SAFETY EQUIPMENT							
Clean interior								Reflective triangles or flares							
Floor free of hazards								First aid kit							
Seat belts in good condition								Fire extinguisher							
Adjust mirrors								Biohazard kit							
Check brakes								Vehicle accident package							
Heater (Spring-Winter-Fall)								Vehicle insurance card							
A/C (Spring-Summer-Fall)								Seatbelt cutter							
Defrosting system								Check only if agency requires daily check							
Adequate Fuel								Coolant level							
Any warning lights on								Brake fluid							
Two-way communication								Transmission fluid							
Doors locking								Power steering fluid							
Brakes								Corrosion on battery							
Electrical															
Turn signals:															
Front Left															
Front right															
High beams															
Low beams															
Back up alarm, if equipped															

Indicate any physical damage to the exterior of body. Additional information may be provided on back



Mietwagenschäden: das Geschäft mit der Eigenbeteiligung



Viele Autovermieter werben mit günstigen Mietpreisen für ihre Wagen. Doch wer nicht aufpasst, zahlt am Ende oft deutlich mehr. Es gibt Fälle, bei denen Kunden bei der Rückgabe des Autos sogar kräftig zur Kasse gebeten wurden - zum Beispiel für angebliche Schäden am Auto. So wehren Sie

sich gegen unberechtigte Ansprüche:

Scratch Hunting seit 1927



Die Lösung:

Die Lösung:

No Scratch Hunting

Foto- bzw. Videonachweis mit Blockchain-Zeitstempel



1. Annahme

2. Rückgabe

Demo












P
nden kostenfrei am
en Frankfurt parken.





Einfache Meldung von Schäden

 Schaden melden 



Klicken Sie auf den betroffenen Bereich

Standort falsch	>
Kette abgesprungen	>
Platter Reifen	>
Probleme bei Rückgabe	>
Sonstiges	>

Faire Vertragskonditionen



Belohnung statt Strafen





Danke & schöne Heimfahrt!

@stayko13