

### Percentage Died Per Continent

Continent	% Died_Per_Continent
Africa	2.06%
Asia	0.77%
Europe	0.82%
North America	1.29%
Oceania	0.17%
South America	1.96%
Total	7.08%

location	Africa		Asia	Europe	North America	Oceania	South America	Total
Afghanistan			74,959.00					74,959.00
Africa	746,075,457.00							746,075,457.00
Albania				1,417,691.00				1,417,691.00
Algeria	170,786.00							170,786.00
Andorra				4,802.00				4,802.00
Anguilla					1,421.00			1,421.00
Antigua and Barbuda					8,412.00			8,412.00
Argentina							114,355,540.00	114,355,540.00
Aruba					114,014.00			114,014.00
Asia	8,965,161,258.00							8,965,161,258.00
Australia						62,460,562.00		62,460,562.00
Austria				20,262,530.00				20,262,530.00
Azerbaijan			10,719,068.00					10,719,068.00
Bahamas					9,258.00			9,258.00
Bahrain			2,954,499.00					2,954,499.00
Bangladesh			138,277,646.00					138,277,646.00
Barbados					293,273.00			293,273.00
Belgium				29,614,064.00				29,614,064.00
Belize					122,692.00			122,692.00
Bhutan			862,033.00					862,033.00
Bolivia							14,565,586.00	14,565,586.00
Bosnia and Herzegovina				93,862.00				93,862.00
Botswana	10,435.00							10,435.00
Brazil							459,270,363.00	459,270,363.00
Brunei			259,735.00					259,735.00
Bulgaria				4,405,024.00				4,405,024.00
Burundi	460.00							460.00
Cambodia			36,482,941.00					36,482,941.00
Cameroon	10,290.00							10,290.00
Canada					96,561,101.00			96,561,101.00
Cape Verde	7,462.00							7,462.00
Cayman Islands					15,339.00			15,339.00
Central African Republic	12,887.00							12,887.00
Chile							62,665,881.00	62,665,881.00
China			3,407,595,000.00					3,407,595,000.00
Colombia							50,290,307.00	50,290,307.00
Congo	1,486.00							1,486.00
Total	40,687,927,017.00	117,365,870.00	7,540,535,808.00	1,297,709,402.00	989,797,526.00	74,467,299.00	838,038,733.00	51,545,841,655.00

date

1/1/2020

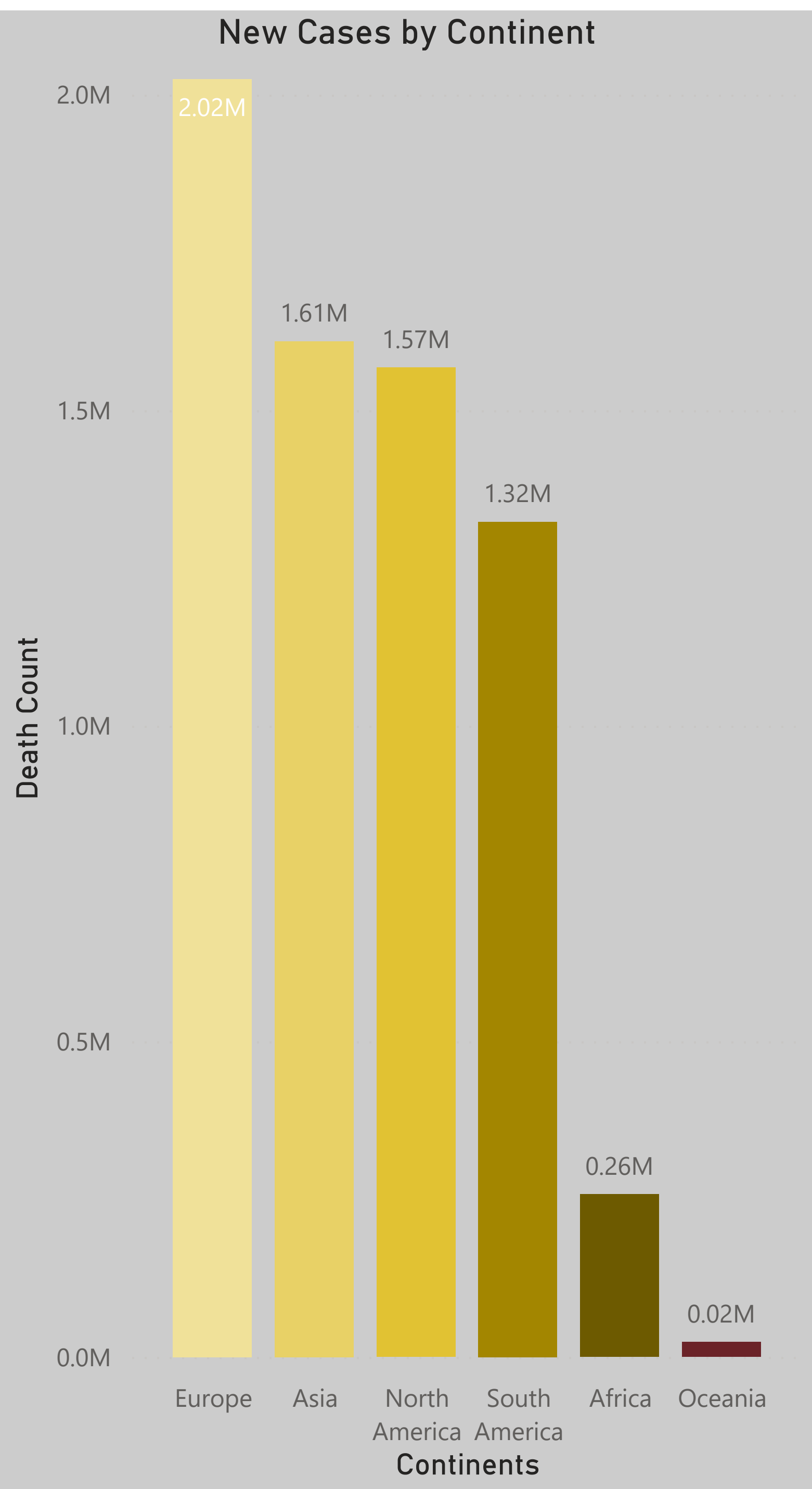
2/4/2023

location	Africa		Asia	Europe	North America	Oceania	South America	Total
Afghanistan			208,677.00					208,677.00
Africa	12,489,270.00							12,489,270.00
Albania				334,204.00				334,204.00
Algeria	271,394.00							271,394.00
Andorra				47,850.00				47,850.00
Angola	105,184.00							105,184.00
Anguilla					3,904.00			3,904.00
Antigua and Barbuda					9,108.00			9,108.00
Argentina							10,037,135.00	10,037,135.00
Armenia			446,008.00					446,008.00
Aruba					44,847.00			44,847.00
Asia	208,080,535.00							208,080,535.00
Australia						11,342,553.00		11,342,553.00
Austria				5,811,177.00				5,811,177.00
Azerbaijan			828,089.00					828,089.00
Bahamas					37,539.00			37,539.00
Bahrain			700,835.00					700,835.00
Bangladesh			2,037,588.00					2,037,588.00
Barbados					106,157.00			106,157.00
Belarus				994,037.00				994,037.00
Belgium				4,695,403.00				4,695,403.00
Belize					70,660.00			70,660.00
Benin	28,198.00							28,198.00
Bermuda					18,771.00			18,771.00
Bhutan			62,605.00					62,605.00
Bolivia							1,189,673.00	1,189,673.00
Bonaire Sint Eustatius and Saba					11,794.00			11,794.00
Bosnia and Herzegovina				401,412.00				401,412.00
Botswana	331,187.00							331,187.00
Brazil							36,762,455.00	36,762,455.00
British Virgin Islands					7,305.00			7,305.00
Brunei			276,085.00					276,085.00
Bulgaria				1,295,585.00				1,295,585.00
Total	2,193,379,299.00	12,489,270.00	208,080,535.00	246,502,979.00	121,334,931.00	13,936,709.00	67,569,831.00	2,863,293,554.00

date

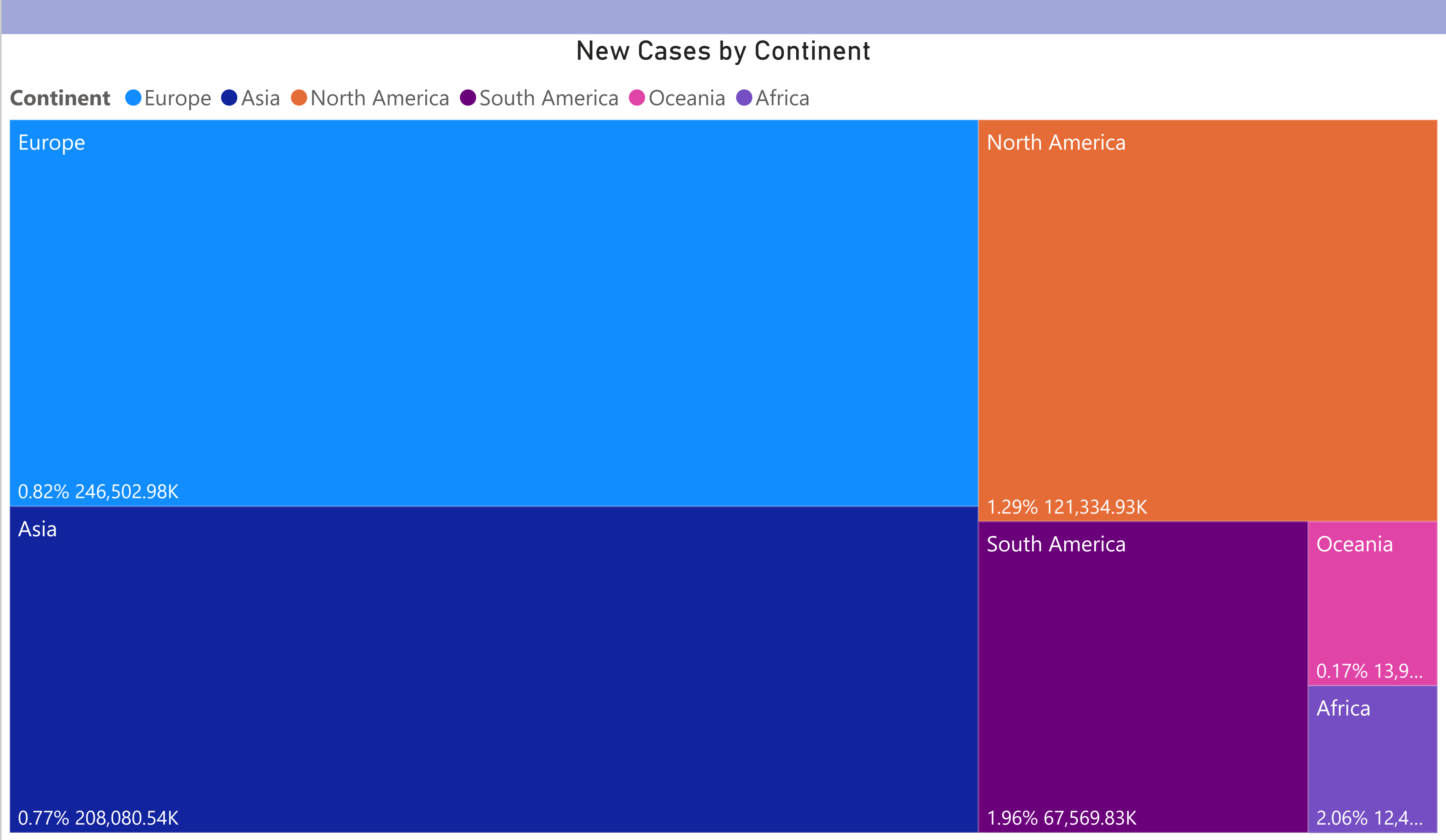
1/1/2020

2/4/2023



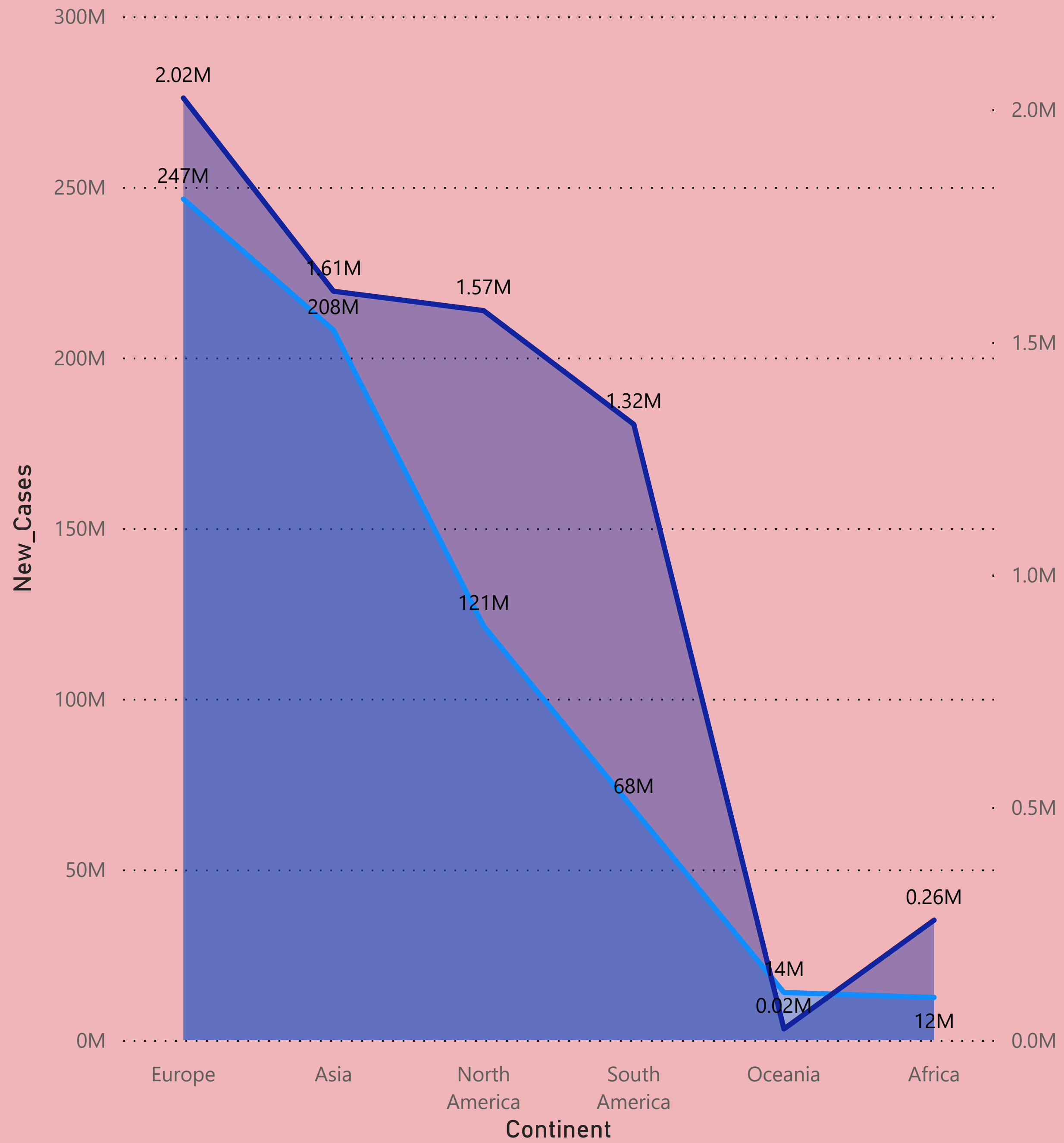
### Percentage Died Per Continent

Continent	% Died_Per_Continent
Africa	2.06%
Asia	0.77%
Europe	0.82%
North America	1.29%
Oceania	0.17%
South America	1.96%
Total	7.08%

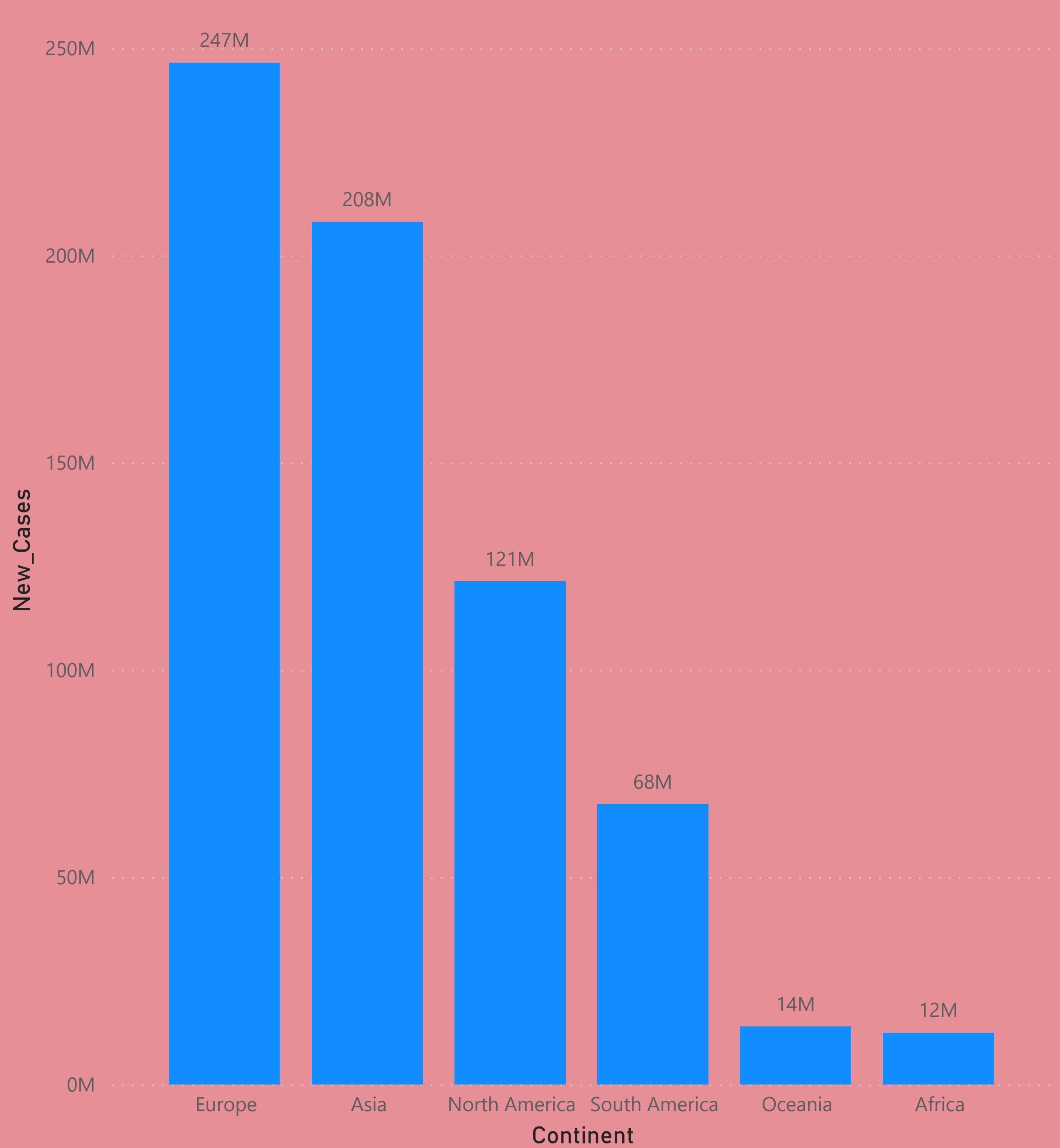


New\_Cases and New\_Deaths by Continent

● New\_Cases ● New\_Deaths



New\_Cases by Continent





# New Deaths & New Vaccinations

new\_deaths new\_vaccinations

