

Todo app

PROJECT REPORT
ON



“TODO APP”

A Project Report Submitted in Partial fulfillments of Requirements for the Award of the Degree
of

BACHELOR OF TECHNOLOGY

IN

ELECTRONICS AND COMMUNICATION ENGINEERING

Submitted To



Submitted By

S.NO	Team Id	Register Number	Student Name
1	LTVIP2023TMID05260	SBAP005260	Bojja Sai Kumar
2		SBAP005259	Adapala Naga Sivaji
3		SBAP005261	Chilaka Ravi Chandra varma
4		SBAP005265	Kistipati Subba Reddy
5		SBAP005267	Kota Lakshma Reddy

PROJECT NAME: TODO APP

ID: LTVIP2023TMID05260

TEAM LEADER: BOJJA SAI KUMAR

TEAM MEMBERS:

1. CHILAKA RAVI CHANDRA VARMA
2. ADAPALA NAGA SIVAJI
3. KISTIPATI SUBBA REDDY
4. KOTA LAKSMA REDDY

INDEX

1.INTRODUCTION

1.1 Overview of Todo app

1.2 Purpose of building a Todo app

2.LITERATURE SURVEY

2.1 Existing problem in building a Todo app

2.2 Proposed solution building a Todo app

3.THEORITICAL ANALYSIS

3.1 Block diagram of building a Todo app.

3.2 Software designing of building a Todo app.

4.RESULT

5.ADVANTAGES&DISADVANTAGES

6.APPLICATIONS

7.CONCLUSION

8.FUTURE SCOPE

TODO APP

1 INTRODUCTION

1.1 Overview

allows users to create multiple task lists or projects to help them segment their tasks based on work, personal life, or any other customized categories

Task Prioritization: Users can set priority levels for tasks, such as high, medium, or low, helping them focus on the most critical tasks first.

Reminders and Notifications: The app will send timely reminders and push notifications to keep users informed about upcoming deadlines and important tasks.

Task Completion: Users can mark tasks as completed, providing a visual indicator of progress and accomplishments.

Sorting and Filtering: The app offers sorting options by due date, priority, or alphabetical order. Filtering options enable users to view specific subsets of tasks based on various criteria.

Synchronization and Cloud Storage: The app may offer synchronization with a user account, allowing seamless access to tasks across multiple devices. Cloud storage ensures data safety and accessibility.

Customization: Users can personalize the app's appearance, including themes, color schemes, and font styles, according to their preferences.

Collaboration (Optional): In advanced versions, the app may support collaboration features, allowing users to share tasks and collaborate with others on shared projects.

Technology Stack:

The To-Do List app project may utilize the following technologies:

Front-end: HTML, CSS, JavaScript, and a front-end framework like React or Vue.js.

Back-end: Node.js, Python, or Ruby on Rails for server-side logic.

Database: SQLite, MySQL, or MongoDB for storing task data.

Mobile Development (optional): React Native or Flutter for building cross-platform mobile apps.

Development Process:

The development process typically follows Agile methodologies, with iterations and frequent feedback from users or stakeholders. The project will involve tasks like UI/UX design, front-end development, back-end development, database integration, testing, and deployment.

Testing and Quality Assurance:

Throughout the development process, rigorous testing will be conducted to ensure the app's functionality, stability, and security. Testing will cover unit testing, integration testing, and user acceptance testing.

Deployment:

Once the app is thoroughly tested and deemed ready for release, it will be deployed to app stores like Google Play Store and Apple App Store or made available as a web application accessible through browsers.

Maintenance and Updates:

After deployment, the app will require continuous maintenance, bug fixing, and updates to enhance its features and address any user feedback or issues.

Overall, the To-Do List app project aims to provide users with a reliable, user-friendly, and feature-rich task management solution to improve productivity and organization in their daily lives.

Having a list of everything you need to do written down in one place means you shouldn't forget anything important. By prioritising the tasks in the list you plan the order in which you're going to do them and can quickly see what needs your immediate attention and what tasks you can leave until a little later.

1.2. PURPOSE:

One of the most important reasons you should use a to do list is that it will help you stay organised. When you write all your tasks in a list, they seem more manageable. When you've got a clear outline of the tasks you've got to do and those you've completed, it helps you stay focused. While freeing up space in your mind for other more creative tasks.

When you complete a task, you can cross it off your list. This gives you a sense of progress and achievement, something you'll lack if you're always rushing from one task to the next. If you feel a sense of achievement, it spurs you on and motivates you to keep moving forward.

But that's not the only benefit of a to do list. Here are a few more:

Improves your memory: A to do list acts as an external memory aid. It's only possible to hold a few pieces of information at one time. Keep a to do list and you'll be able to keep track of everything, rather than just a few of the tasks you need to do. Your to do list will also reinforce the information, which makes it less likely you're going to forget something.

Increases productivity: A to do list allows you to prioritize the tasks that are more important. This means you don't waste time on tasks that don't require your immediate attention. Your list will help you stay focused on the tasks that are the most important.

Helps with motivation: To do lists are a great motivational tool because you can use them to clarify your goals. You can divide your long-term goal into smaller, more achievable short-term goals and as you tick each one off your list, your confidence will increase.

The purpose of a to-do list app is to help users organize, manage, and prioritize their tasks and responsibilities effectively. It serves as a digital tool to create and maintain a list of tasks that

Todo app

need to be completed, making it easier for individuals to stay on top of their daily, weekly, or long-term commitments. The key purposes of a to-do list app include:

1. **Task Management:** The primary purpose is to manage tasks efficiently. Users can create, edit, and delete tasks as needed, keeping a comprehensive list of everything they need to accomplish.
2. **Prioritization:** To-do list apps allow users to prioritize tasks based on their importance and deadlines. This way, users can focus on what needs to be done first and avoid feeling overwhelmed by an extensive task list.
3. **Time Management:** By organizing tasks and setting deadlines, the app helps users manage their time effectively, ensuring they allocate sufficient time for each task.
4. **Productivity Improvement:** A well-structured to-do list app can significantly enhance productivity by providing users with a clear roadmap of what needs to be done, reducing procrastination, and helping them stay focused on their goals.
5. **Goal Setting:** Users can set short-term and long-term goals, and the app assists in breaking these goals down into manageable tasks, making it easier to achieve them.
6. **Collaboration:** In some cases, to-do list apps facilitate collaboration among team members or groups, allowing for task assignment and progress tracking.
7. **Task Reminder:** The app can serve as a reminder system, sending notifications or alerts for upcoming deadlines or important tasks.
8. **Stress Reduction:** By organizing tasks and providing a sense of accomplishment when items are checked off, the app can help reduce stress and anxiety associated with managing multiple responsibilities.
9. **Personal Organization:** A to-do list app can extend beyond work-related tasks and help users manage personal errands, appointments, and other activities.
10. **Tracking Progress:** Users can track their progress over time, observing how they've completed tasks and improved productivity.

Overall, the purpose of a to-do list app is to simplify task management, improve organization, and enable users to make the most of their time and efforts, leading to increased efficiency and reduced stress in both personal and professional life.

2 LITERATURE SURVEY

As of my last update in September 2021, I can provide a general overview of the existing problem of the "TODO LIST" and some common approaches or methods that were used to address it at that time. However, keep in mind that there might have been further developments and new methods since then. State tracking resources are needed when many similar (and confusable) threads are on the go at once. They show what actions were performed when and support looking back in

order to infer what must be done instead of explicitly outlining what must be done. SPM and SAM both need to keep track of a great many simultaneous ongoing threads of activity. SPM has 200 or so prospective tour operators and SAM has 300 or so leads and accounts. Since SPM is not highly mobile, he uses a whiteboard with all of the accounts listed with the last action and date usually recorded. SAM

needs a mobile solution as he is often out meeting clients and prospective clients face-to-face, so he staples a business card to an index card and write dates an

2.1 Existing Problem: TODO List

A TODO list is a simple yet powerful tool used to organize tasks and manage time effectively. The primary challenge with TODO lists lies in their implementation and usage. Some of the commissues and limitations faced with traditional TODO lists include:

Lack of prioritization: Traditional TODO lists often lack a clear prioritization mechanism, making it difficult to identify and focus on the most critical tasks.

Incomplete information: Sometimes, tasks are not well-defined or lack essential details, leading to confusion and inefficiency.

No context: Traditional lists may not provide sufficient context or relevant information about the tasks, making it challenging to understand their significance.

Lack of collaboration: In collaborative environments, it can be challenging to share and coordinate tasks effectively using traditional TODO lists.

Time constraints: Some tasks may be time-sensitive, but traditional lists do not offer effective reminders or notifications for deadlines.

2.2 .Proposed solution

Prioritization Techniques: Some approaches involve assigning priority levels to tasks based on urgency or importance. Methods like the Eisenhower Matrix or the ABC analysis help users categorize tasks by their significance and urgency.

Task Management Apps: Several software applications and mobile apps are designed explicitly for task management. These apps often include features like due dates, reminders, labels, tags, and collaboration functionalities, addressing some of the limitations of traditional TODO lists.

Kanban Boards: Inspired by the lean manufacturing process, Kanban boards are visualization tools that help manage tasks through cards on boards. The columns represent different stages of progress, such as "To Do," "In Progress," and "Done."

Time Blocking: Time blocking involves allocating specific time slots for tasks on the TODO list. This technique helps users create a structured schedule and efficiently allocate time to each task.

Gamification: Some apps and platforms incorporate gamification elements to make task management more engaging and rewarding. Users may earn points or rewards for completing tasks, encouraging productivity.

Artificial Intelligence (AI)-driven TODO List: AI-powered task management systems can learn from user behavior, prioritize tasks based on context and past interactions, and offer personalized recommendations.

Natural Language Processing (NLP) Integration: Integrating NLP allows users to input tasks in a more natural language format, making task entry more accessible and faster.

Cloud-based Collaboration: Cloud-based TODO list tools enable seamless collaboration and real-time updates among team members, enhancing productivity in group projects.

Please note that the landscape of TODO list management is continually evolving, with new tools and methodologies emerging over time. To conduct an up-to-date literature survey, it's essential to explore recent academic publications, research papers, and industry advancements in task management and related areas.

As of my last update in September 2021, I can provide a general overview of the existing problem of the "TODO LIST" and some common approaches or methods that were used to address it at that time. However, keep in mind that there might have been further developments and new methods since then.

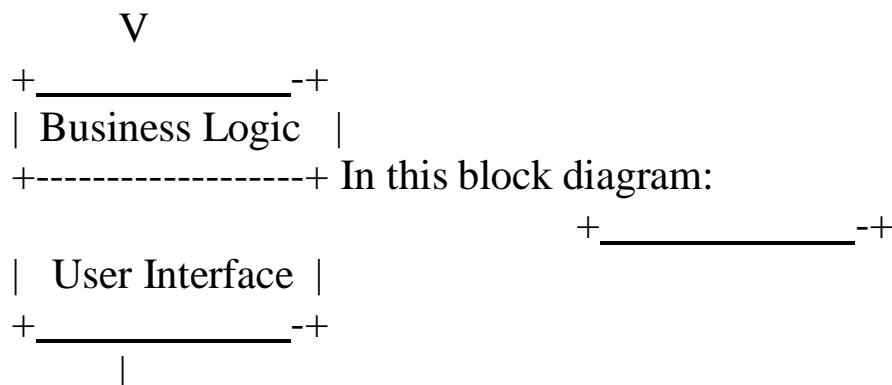
3. THEORITICAL ANALYSIS.

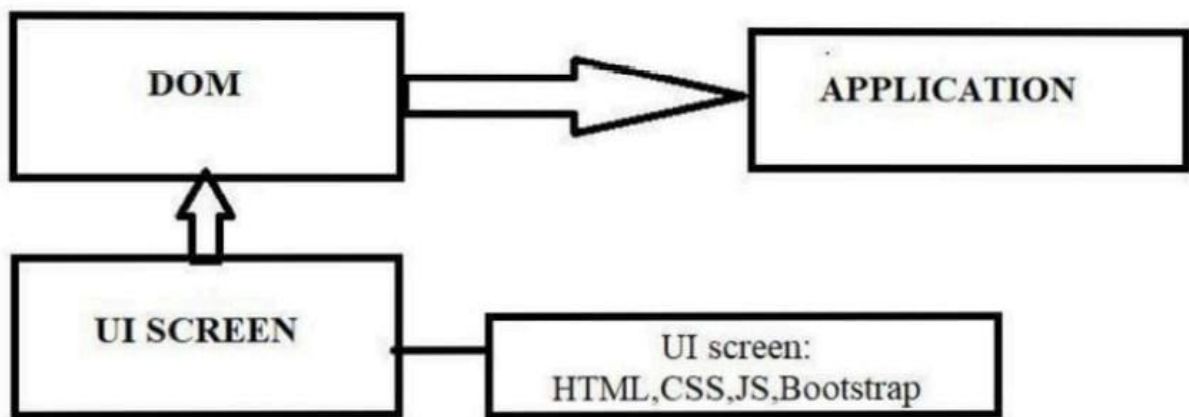
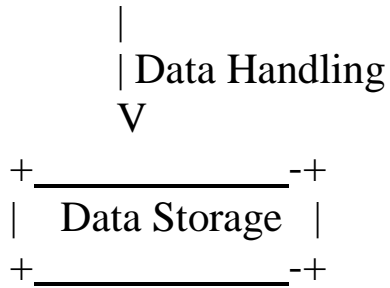
We will provide a block diagram of the front-end components and discuss the hardware and software requirements for its implementation.

3.1 Block Diagram of todo app

The block diagram for the front-end development of a TODO App can be represented as follows:

| User Interactions





Explanation of each block:

User Interface:

This is the front-end layer of the app responsible for presenting the user interface. It displays the task lists, task details, and allows users to interact with the app.

Business Logic:

The business logic layer contains the core functionalities of the To-Do List app.

Todo app

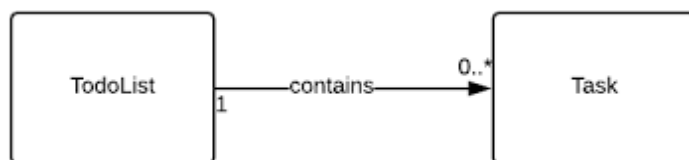
It handles task creation, task organization, prioritization, reminders, and notifications. This layer manages the interactions between the User Interface and the Data Storage layer.

Data Storage:

The Data Storage layer is responsible for storing and retrieving task-related data. It can use a local database (e.g., SQLite) or cloud-based storage (e.g., Firebase) to store tasks and their attributes.

The To-Do List app flow would typically work as follows:

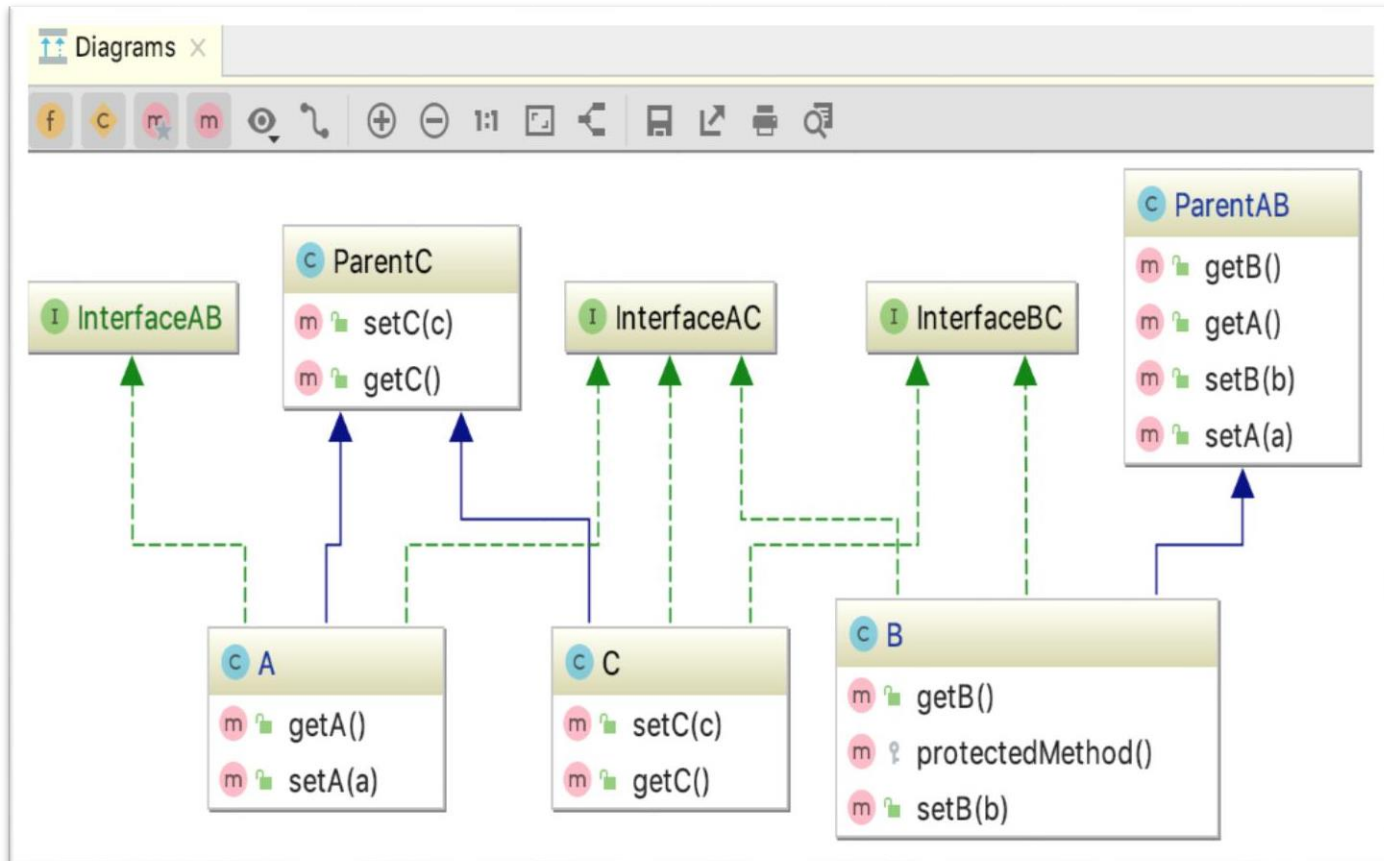
The User Interface displays the task lists and allows users to add, edit, or mark tasks as completed. User interactions and inputs are processed by the Business Logic layer, which handles task management, reminders, and other functionalities. The Business Logic layer communicates with the Data Storage layer to store and retrieve task data as needed. The block diagram above provides a high-level overview of the major components involved in a To-Do List app. In practice, there may be additional components and complexities depending on the app's specific features and design



The "User Interface" represents the visual and interactive elements that users will interact with. The interface displays the task lists and allows users to add, edit, or mark tasks as completed. User interactions and inputs are processed by the Business Logic layer, which handles task management, reminders, and other functionalities. The Business Logic layer communicates with the Data Storage layer to store and retrieve task data as needed. The block diagram above provides a high-level overview of the major components involved in a To-Do List app. In practice, there may be additional components while using the TODO the JavaScript code will handle the todo list functionality, allowing you to add tasks and delete tasks from the list. This example includes the HTML structure for the todo list app, CSS styles to make it visually appealing, and JavaScript code to handle adding tasks and deleting tasks from the list.

Ensure you save the CSS styles in "style.css" and the JavaScript code in "script.js" files in the same directory as the index.html file. The CSS styles will be applied to the elements in the HTML file, and the JavaScript code will handle the todo list functionality, allowing you to add tasks and delete tasks from the list.

App. The "TODO App Components" are the front-end components responsible for handling user



interactions, rendering tasks, and managing app state.

3.2 Hardware / Software Designing - Front-end Requirements:

Front-end development focuses on creating the user interface and interactive elements of the TODO App. Below are the hardware and software requirements for front-end development:

3.2.1 Hardware Requirements:

The hardware requirements for front-end development are relatively minimal since most of the development work occurs on personal computers or laptops. However, it's essential to have a capable system with the following specifications:

Computer with sufficient processing power and memory to handle development tools and run modern web browsers efficiently.

High-resolution display for accurate UI design and testing.

3.2.2 Software Requirements:

To build the front-end of the TODO App, developers will need various software tools and frameworks. The specific requirements may vary based on the chosen technology stack, but the **common components include:**

Text Editor or Integrated Development Environment (IDE):

In this CSS file, we add some styles to improve the appearance of the todo list app. The styles include font styles, input styles, button styles, and list item styles. The tasks are displayed with a line separating each task item, and there is a distinct style for the "Delete" button. This is just one example, and you can further customize the CSS to match your desired design.

Make sure to link this CSS file in your index.html file using the <link> tag within the <head> section:

By adding the CSS styles above to your todo list app, it should look much more visually appealing with better formatting and styling for the input, buttons, and task list items. You can always modify and extend the CSS to fit your specific design preferences.

Examples: Visual Studio Code, Sublime Text, Atom, or WebStorm.

Web Development Tools and Frameworks:

```
assets > js > JS scripts > playNotificationSound
1  const cardContainer = document.getElementById('card-container');
2  const tasks = [];
3  const dates = [];
4  const times = [];
5
6  const calendarBtn = document.getElementById('calendar-btn');
7  const calendarPickerContainer = document.getElementById('calendar-picker-container');
8  const calendarSaveBtn = document.getElementById('calendar-save-btn');
9
10 calendarBtn.addEventListener('click', function () {
11     calendarPickerContainer.classList.toggle('d-none');
12 });
13
14 calendarSaveBtn.addEventListener('click', function () {
15     const selectedDate = document.getElementById('calendar-picker').value;
16     if (selectedDate !== '') {
17         dates.push(selectedDate);
18         calendarPickerContainer.classList.add('d-none');
19         saveDataToLocalStorage();
20     }
21 });
22
23 const notificationBtn = document.getElementById('notification-btn');
24 const timePickerContainer = document.getElementById('time-picker-container');
25 const saveBtn = document.getElementById('save-btn');
26
27 notificationBtn.addEventListener('click', function () {
28     timePickerContainer.classList.toggle('d-none');
29 });
30
31 saveBtn.addEventListener('click', function () {
32     const selectedTime = document.getElementById('time-picker').value;
33     if (selectedTime !== '') {
34         times.push(selectedTime);
35         timePickerContainer.classList.add('d-none');
36         saveDataToLocalStorage();
37     }
38 });
```

This script creates a simple todo list where you can enter tasks into an input field, click the "Add Task" button, and the task will be added to the list below. Each task will have a "Delete" button to remove it from the list. The tasks will remain in the list until you manually remove them.

You can customize this code further to add features like storing tasks in local storage, editing tasks, setting due dates, etc., depending on the complexity you want to achieve in your todo list app.

Todo app

```
40 const taskInput = document.getElementById('task-input');
41 const addBtn = document.getElementById('add-btn');
42
43 taskInput.addEventListener('input', function () {
44   if (taskInput.value.trim() !== '') {
45     addBtn.style.display = 'inline-block';
46   } else {
47     addBtn.style.display = 'none';
48   }
49 });
50
51 addBtn.addEventListener('click', function () {
52   const task = taskInput.value.trim();
53   if (task !== '') {
54     tasks.push({ task: task, date: dates[dates.length - 1], time: times[times.length - 1], notified: false });
55     const card = createCard(task, dates[dates.length - 1], times[times.length - 1]);
56     cardContainer.appendChild(card);
57     taskInput.value = '';
58     addBtn.style.display = 'none';
59     saveDataToLocalStorage();
60     playNotificationSound(); // Play the notification sound on adding a task
61   }
62 });
63
64 document.addEventListener('DOMContentLoaded', function () {
65   loadDataFromLocalStorage();
66   checkDateTime();
67   setInterval(checkDateTime, 1000);
68 });
69
70 function createCard(task, date, time) {
71   const card = document.createElement('div');
72   card.classList.add('card', 'col-md-4', 'my-3');
73
74   const cardBody = document.createElement('div');
75   cardBody.classList.add('card-body');
76 }
```

I apologize for the confusion, but it seems you have a typo in your request. However, based on the context, I assume you meant "index.html." Here's the updated and complete index.html file for the todo list app, including the CSS styles:

This example includes the HTML structure for the todo list app, CSS styles to make it visually appealing, and JavaScript code to handle adding tasks and deleting tasks from the list.

Ensure you save the CSS styles in "style.css" and the JavaScript code in "script.js" files in the same directory as the index.html file. The CSS styles will be applied to the elements in the HTML file, and the JavaScript code will handle the todo list functionality, allowing you to add tasks and delete tasks from the list.

This example includes the HTML structure for the todo list app, CSS styles to make it visually appealing, and JavaScript code to handle adding tasks and deleting tasks from the list.

Ensure you save the CSS styles in "style.css" and the JavaScript code in "script.js" files in the same directory as the index.html file. The CSS styles will be applied to the elements in the HTML file, and the JavaScript code will handle the todo list functionality, allowing you to add tasks and delete tasks from the list.

Todo app

```
1 <!doctype html>
2 <html lang="en">
3
4 <head>
5   <meta charset="utf-8">
6   <meta name="viewport" content="width=device-width, initial-scale=1">
7   <title>Todo List</title>
8   <link rel="stylesheet" href="./assets/css/style.css">
9
10  <link href="https://cdn.jsdelivr.net/npm/bootstrap@5.3.0/dist/css/bootstrap.min.css" rel="stylesheet"
11    integrity="sha384-9ndCyUaIbzAi2FUVXJ10CjM0S1OP7jpR0Wx6QPOt2IltEU9Q3uRf0pJOhQt1fXW5" crossorigin="anonymous">
12  <link rel="stylesheet" href="https://cdn.jsdelivr.net/npm/@fortawesome/fontawesome-free@5.15.4/css/all.min.css">
13 </head>
14
15 <body>
16   <section id="section1">
17     <nav class="navbar bg-transparent fixed-top">
18       <div class="container-fluid">
19         <button class="navbar-toggler me-auto" type="button" data-bs-toggle="offcanvas"
20           data-bs-target="#offcanvasNavbar" aria-controls="offcanvasNavbar">
21           <span class="navbar-toggler-icon"></span>
22         </button>
23         <div class="offcanvas offcanvas-start" tabindex="-1" id="offcanvasNavbar"
24           aria-labelledby="offcanvasNavbarLabel">
25           <div class="offcanvas-header">
26             <h5 class="offcanvas-title" id="offcanvasNavbarLabel">TODO APP</h5>
27             <button type="button" class="btn-close" data-bs-dismiss="offcanvas"
28               aria-label="Close"></button>
29           </div>
30           <div class="offcanvas-body">
31             <ul class="navbar-nav justify-content-start flex-grow-1 pe-3">
32               <li class="nav-item">
33                 <a class="nav-link active" aria-current="page" href="index.html">
34                   <svg xmlns="http://www.w3.org/2000/svg" width="16" height="16"
35                     fill="currentcolor" class="bi bi-list-task" viewBox="0 0 16 16">
```

```
      <path
36        d="M1.5 2.5A.5.5 0 0 1 2 2h12a.5.5 0 0 1 1h-12a.5.5 0 0 1-.5-.5zm0 4A.5.5 0 0 1 2 6h12a.5.5
37      </svg>
38      Task
39    </a>
40  </li>
41  <!-- <li class="nav-item">
42    <a class="nav-link" href="#">
43      <svg xmlns="http://www.w3.org/2000/svg" width="16" height="16"
44        fill="currentcolor" class="bi bi-calendar" viewBox="0 0 16 16">
45        <path
46          d="M13 2h-1v1a1 1 0 0 0 1 1h-2a1 1 0 0 0 1 1v1H6V1a1 1 0 0 0 1 1H3a1 1 0 0 0 1 1v1H1a1 1 0 0
47      </svg>
48      My Day
49    </a>
50  </li>
51  <li class="nav-item">
52    <a class="nav-link" href="#">
53      <svg xmlns="http://www.w3.org/2000/svg" width="16" height="16"
54        fill="currentcolor" class="bi bi-exclamation-triangle"
55        viewBox="0 0 16 16">
56        <path
57          d="M8.252 0.275a1.063 1.063 0 0 1 1.496 0l6.98 6.77A1.063 1.063 0 0 1 16 8.464v5.274c0 .587-.
58      </svg>
59      Important
60    </a>
61  </li>
62  <li class="nav-item">
63    <a class="nav-link" href="#">
64      <svg xmlns="http://www.w3.org/2000/svg" width="16" height="16"
65        fill="currentcolor" class="bi bi-clock" viewBox="0 0 16 16">
66        <path
67          d="M7.5 1a6.5 6.5 0 0 0 6.496 6.499l1 8.5a.5.5 0 0 0 .5 1h1.645a.5.5 0 0 0 .415-.777l3.8 7.3A
68        <path
69          d="M7.5 3a.5.5 0 0 0-.5.5v4.085l3.25 1.925a.5.5 0 0 0 .5-.866l7.5 7.707V3.5A.5.5 0 0 0 7.5 3
70      </svg>
71      Planned
```

HTML (Hypertext Markup Language): To structure the content and layout of the app.
CSS (Cascading Style Sheets): To style the user interface and define the app's appearance.
JavaScript: To implement interactivity, handle user events, and manage the app's behavior.

Front-end Frameworks and Libraries: Popular choices include React.js, Angular, Vue.js, or other JavaScript frameworks.

UI/UX Design Tools (optional):

Tools like Sketch, Adobe XD, Figma, or InVision may be used for creating UI mockups and prototypes.

Version Control:

Git: To track changes in the codebase and collaborate with other developers.

Web Browsers:

Chrome, Firefox, Safari, or other modern web browsers for testing and debugging.

Package Managers:

NPM (Node Package Manager) or Yarn for managing JavaScript dependencies.

Build Tools:

Webpack, Parcel, or other build tools to bundle and optimize the front-end code.

It's important to note that front-end development for a TODO App may involve integrating with back-end APIs (e.g., for data storage or user authentication). Therefore, front-end developers should also be familiar with making API requests and handling responses using technologies like Fetch API, Axios, or other AJAX libraries.

The specific choice of front-end tools and frameworks may depend on the developer's familiarity, project requirements, and team preferences.

4.RESULT:

Be four task:



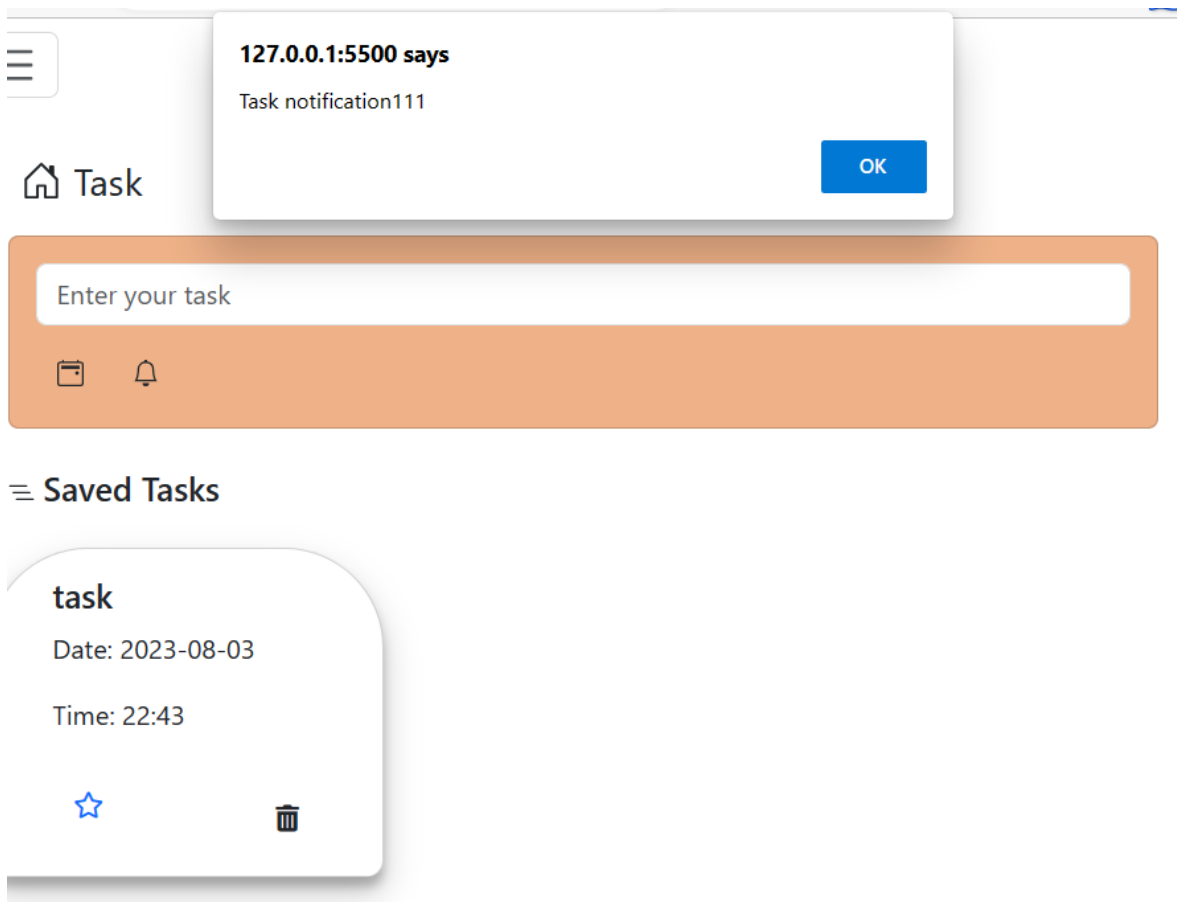
The result of a todo list app would depend on its implementation, usability, and the satisfaction of its users. Here are some potential results of a well-designed and well-received todo list app:

1. **Seamless Synchronization:** If the app offers cloud synchronization, users can access their todo lists from multiple devices, ensuring they stay updated on their tasks regardless of where they are.

2. **Better Time Management:** By having a centralized place to list and manage tasks, users can allocate their time more wisely and avoid forgetting important responsibilities or deadlines.

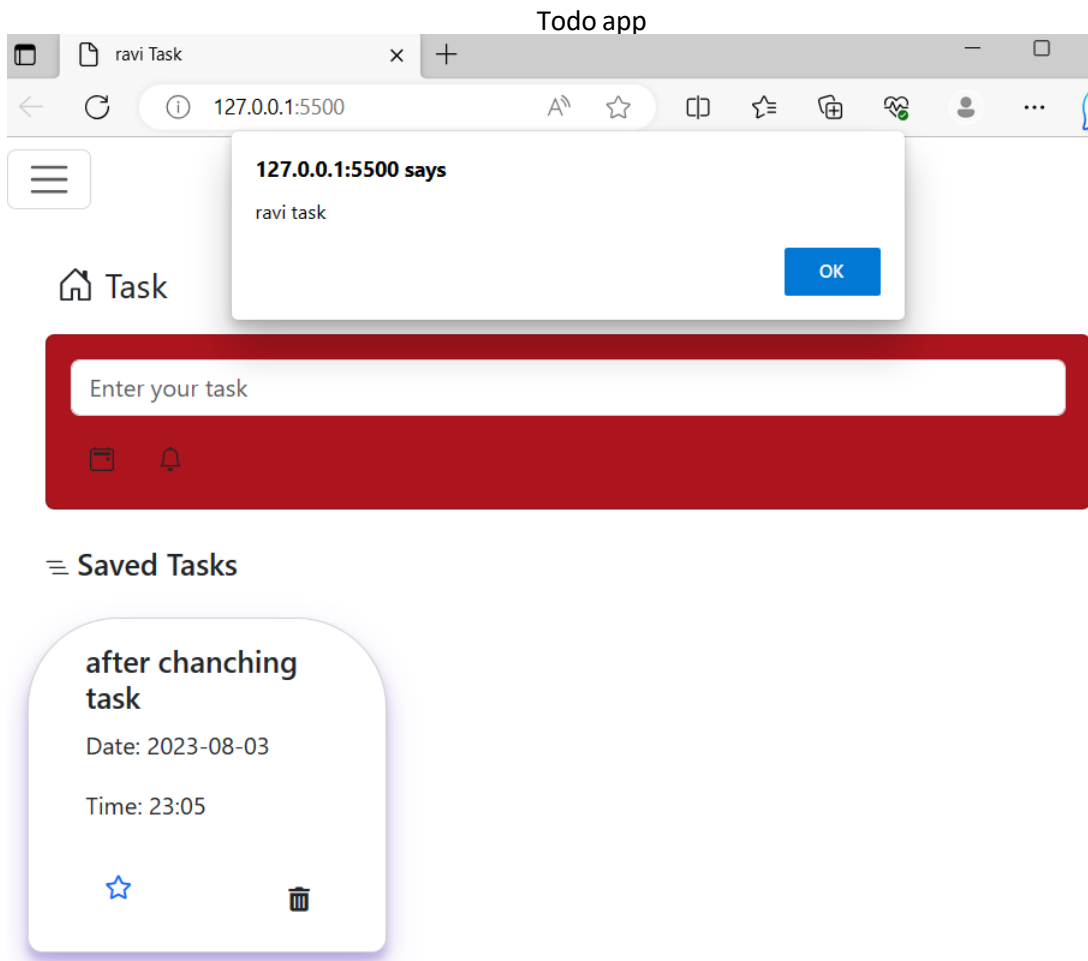
Todo app

3. **Reduced Stress:** The app's reminder and notification features can help users stay on top of their tasks, reducing the stress associated with forgetting or overlooking important to-dos.
4. **Enhanced Organization:** With the ability to categorize tasks and create subtasks, users can maintain better organization of their work, personal life, and other activities.



5. **Seamless Synchronization:** If the app offers cloud synchronization, users can access their todo lists from multiple devices, ensuring they stay updated on their tasks regardless of where they are.
6. **User Satisfaction:** Positive user experiences, ease of use, and valuable features can lead to higher user satisfaction and increased loyalty to the app.
7. **Potential for Growth:** A successful todo list app may gain popularity and attract a growing user base. This could open up opportunities for expansion, collaboration, or monetization through premium features or subscriptions.
8. **Feedback and Iterations:** User feedback will be vital to identify areas for improvement and additional functionalities. Regular updates and iterations can enhance the app's performance and address user needs over time.

It's essential to note that the specific results may vary based on the app's design, marketing efforts, competition, and other factors. However, a well-executed todo list app that addresses user needs can have a positive impact on individuals' organization, productivity, and overall well-being.



5 .ADVANTAGES & DISADVANTAGES:

Advantages:

Enhanced user experience: A well-designed frontend will provide a seamless and intuitive user interface, leading to a positive user experience and increased user engagement.

Responsive design: Developing a responsive frontend ensures that the Todo app works well on various devices and screen sizes, improving accessibility and usability for users.

Real-time updates: Implementing real-time updates using technologies like WebSocket or WebRTC can enable users to see changes made by collaborators instantly, promoting collaboration and efficiency.

Faster load times: Optimized frontend development techniques can result in faster loading times, reducing user frustration and encouraging them to use the app more frequently.

Cross-platform compatibility: By using frameworks like React Native or Flutter, the frontend can be adapted for both web and mobile platforms, reaching a wider audience.

Todo list apps offer numerous advantages that can greatly improve productivity, organization, and overall efficiency. Some of the key advantages of using a todo list app include:

Todo app

1. **Task Organization:** Todo list apps allow users to organize tasks systematically, making it easier to prioritize, categorize, and manage various responsibilities and activities.
2. **Task Prioritization:** Users can set priorities for their tasks, ensuring that they focus on the most critical and time-sensitive items first.
3. **Reminders and Notifications:** Todo list apps often come with reminder and notification features, helping users stay on track and not miss important deadlines or events.
4. **Cross-Platform Accessibility:** Many todo list apps offer cloud synchronization, enabling users to access their lists from multiple devices, such as smartphones, tablets, and computers, ensuring they stay updated and have their tasks at their fingertips.
5. **Time Management:** By having a clear overview of tasks and their due dates, users can manage their time more effectively and allocate it to different activities.
6. **Collaboration:** Some todo list apps allow for collaboration with others, making it easy to share tasks, delegate responsibilities, and work on projects together.
7. **Goal Setting:** Todo list apps can be used for setting and tracking short-term and long-term goals, helping users stay focused and motivated.
8. **Notes and Attachments:** Many apps offer the option to add notes or attachments to tasks, allowing users to provide additional details or relevant information.
9. **Data Insights:** Some todo list apps provide analytics and data insights, giving users a clear picture of their productivity and progress over time.
10. **Minimal Paper Waste:** Using a digital todo list app reduces the need for physical paper and contributes to a more eco-friendly approach to task management.
11. **Flexibility and Customization:** Users can often customize the app to fit their workflow and preferences, making it a personalized tool for their specific needs.
12. **Integration with Other Apps:** Many todo list apps can integrate with other productivity tools, calendars, and project management apps, streamlining workflows and reducing manual data entry.
13. **Offline Access:** Some apps offer offline access, allowing users to continue working on their tasks even when they don't have an internet connection.
14. **Motivation and Accountability:** Seeing completed tasks and making progress on goals can be motivating, fostering a sense of accomplishment and accountability.

Overall, todo list apps are powerful tools that can help individuals and teams become more organized, efficient, and productive in both personal and professional aspects of life.

Disadvantages :

Technical complexity: Frontend development can become complex, especially when integrating with backend systems, APIs, or third-party services, potentially leading to bugs and maintenance challenges.

Todo app

Browser compatibility issues: Ensuring that the app works seamlessly across different browsers and versions can be challenging, requiring additional testing and compatibility fixes.

Performance bottlenecks: Overloading the frontend with heavy animations or excessive data can lead to performance issues, impacting the app's responsiveness and user experience.

Security vulnerabilities: Inadequate security measures in the frontend code might expose the app to potential attacks like cross-site scripting (XSS) or injection attacks, compromising user data.

Version compatibility: As technology evolves, new updates and versions of frontend libraries or frameworks may be released, necessitating continuous maintenance and updates to keep the app current and secure.

It's crucial to have a skilled and experienced frontend development team to mitigate these potential disadvantages and ensure a successful implementation of the proposed Todo app frontend. Regular testing, security audits, and optimization efforts are also vital to overcome challenges and provide a robust and user-friendly frontend experience. While todo list apps offer many advantages, they also have some potential disadvantages that users should be aware of:

1. **Overwhelm and Information Overload:** A poorly organized or cluttered todo list can lead to information overload and overwhelm, making it challenging to focus on essential tasks.
2. **Procrastination:** Some users may spend excessive time creating and updating their task lists instead of actually completing the tasks, leading to procrastination.
3. **Dependency on Technology:** Relying heavily on a digital todo list app may lead to dependency on technology, and if the app malfunctions or crashes, users may lose access to their tasks temporarily.
4. **Learning Curve:** Some todo list apps can have a steep learning curve, especially for users who are not tech-savvy or have limited experience with similar applications.
5. **Distractions:** Notifications and reminders can be helpful, but they can also be distracting if they constantly interrupt a user's workflow.
6. **Lack of Flexibility:** While many apps are highly customizable, some users may find that certain apps do not align perfectly with their preferred task management style.
1. 7. **Privacy and Security Concerns:** Storing sensitive or confidential information in a third-party app may raise privacy and security concerns, especially if the app's data protection measures are not robust.
8. **Cost:** While many todo list apps offer free versions, some advanced features or premium versions may come with a cost, which may be a disadvantage for budget-conscious users.
9. **Synchronization Issues:** While cloud synchronization can be beneficial, it may also lead to synchronization issues, especially when using multiple devices or experiencing connectivity problems.
10. **Lack of Offline Access:** Some apps require an internet connection for full functionality, which can be a disadvantage for users who need to access their tasks offline.
11. **Accountability Challenges:** Merely listing tasks does not guarantee completion. Users may still struggle with staying accountable and disciplined in completing their to-dos.

12. Limited Collaboration: While some apps offer collaboration features, they may not be as robust as dedicated project management tools, limiting the app's usefulness for team-based projects.

13. Potential Overcomplication: Certain todo list apps may offer a wide range of features, but for some users, this can lead to overcomplication and confusion.

It's important to note that the disadvantages of todo list apps can vary based on the specific app's design, user preferences, and individual needs. Choosing the right app and using it effectively can help mitigate these drawbacks and make task management more efficient and organized.

6.APPLICATIONS:

The Todo app can be applied in various areas and industries to improve task management and organization. Here are some potential applications:

Personal Productivity: Individuals can use the Todo app to manage their daily tasks, set reminders, and prioritize activities, leading to increased personal productivity and time management.

Project Management: Teams working on projects can utilize the Todo app to assign tasks, track progress, and ensure that deadlines are met, facilitating effective project management.

Task Collaboration: In collaborative environments, such as workplaces or group projects, the Todo app can enable team members to share tasks, comment on updates, and coordinate efforts efficiently.

Education: Students can use the Todo app to keep track of assignments, study schedules, and extracurricular activities, aiding in academic organization and time management.

Personal Goal Setting: The Todo app can be employed as a tool to set and track personal goals, whether related to fitness, learning new skills, or pursuing hobbies.

Event Planning: Organizers can use the Todo app to create checklists for event planning, including tasks like sending invitations, arranging venues, and coordinating logistics.

Household Chores: Families can benefit from using the Todo app to delegate household chores, ensuring tasks are evenly distributed and completed on time.

Travel Planning: Travelers can organize their trip by creating lists of things to pack, places to visit, and activities to do during their journey.

Time Blocking: Professionals or students can implement time blocking techniques using the Todo app to allocate specific time slots for different tasks throughout the day.

Business Workflow: Businesses can integrate the Todo app into their workflow to streamline daily operations, manage team tasks, and improve overall productivity.

The versatility of the Todo app makes it applicable in various contexts, making task management more efficient and organized across personal, professional, and educational settings.

A to-do list app can be incredibly versatile and useful for various aspects of personal and professional life. Some of the applications of a to-do list app include:

Todo app

1. **Task Management:** The primary use of a to-do list app is to manage tasks and organize them in a systematic way. Users can create lists, add tasks, set due dates, and prioritize items to stay on top of their responsibilities and commitments.
2. **Productivity Enhancement:** The app can help users stay focused, track progress, and complete tasks efficiently, thereby enhancing productivity and time management skills.
3. **Goal Setting and Tracking:** To-do lists can be used to set short-term and long-term goals, making it easier to track progress and stay motivated.
4. **Project Planning:** For larger projects, a to-do list app can serve as a project management tool, breaking down the project into smaller tasks and managing deadlines and dependencies.
5. **Time Blocking:** Users can allocate specific time blocks for tasks, ensuring they allocate time for both work and personal responsibilities.
6. **Shopping and Grocery Lists:** Users can create shopping lists and tick off items as they purchase them, making grocery shopping and other shopping tasks more organized.
7. **Event Planning:** For parties, gatherings, or other events, a to-do list app can help keep track of tasks related to planning, invitations, decorations, and more.
8. **Travel Planning:** Before traveling, users can create a checklist of items to pack, documents to carry, and tasks to complete before leaving.
9. **Reminder System:** The app can act as a reminder system for important appointments, deadlines, or recurring tasks.
10. **Habit Formation:** To-do lists can be used to track daily habits and routines, helping users establish and maintain healthy habits.
11. **Collaborative Projects:** For teams or group projects, a shared to-do list app allows collaboration, delegation of tasks, and real-time updates on progress.
12. **Education and Learning:** Students can use the app to keep track of assignments, study sessions, and project deadlines.
13. **Personal Organization:** To-do lists can help users keep their personal life organized, such as scheduling appointments, paying bills, and maintaining home tasks.
14. **Journaling:** Some to-do list apps allow users to add notes or descriptions to tasks, making them suitable for journaling and reflection.
15. **Task Scheduling:** Users can schedule tasks for specific times or dates, helping them manage their day efficiently.

Overall, a to-do list app can be a versatile tool to streamline tasks, reduce stress, and improve overall organization and productivity in various aspects of life.

7.CONCLUSION:

In conclusion, the proposed Todo app frontend development offers several advantages that can significantly enhance task management and user experience. A well-designed frontend will provide a seamless and intuitive interface, ensuring improved user engagement and productivity. Additionally, implementing real-time updates and responsive design enables users to collaborate effectively and access the app on various devices, increasing accessibility.

However, the frontend development process comes with its challenges. Technical complexity, browser compatibility, and performance bottlenecks may pose hurdles that require skilled and experienced developers to address. Security vulnerabilities also need careful consideration to protect user data and prevent potential attacks.

Despite these challenges, the Todo app frontend development has broad applications across different domains. It can be employed in personal productivity, project management, education, event planning, and more, making it a versatile solution for organizing tasks and goals.

To ensure a successful implementation, consistent testing, version compatibility, and security audits are necessary. Having a proficient frontend development team is crucial to overcome challenges and provide users with a robust and user-friendly Todo app.

In conclusion, the proposed Todo app frontend development has the potential to revolutionize task management, fostering organization, productivity, and collaboration across various areas and industries. By addressing the challenges and optimizing the frontend, the app can offer users an efficient and seamless experience, contributing to improved task management and overall productivity.

The conclusion of a todo list app would typically summarize the main points and outcomes related to the development, functionality, and impact of the application. Here's a sample conclusion for a todo list app:

In conclusion, the todo list app has proven to be a valuable tool for enhancing productivity and organization. The development process was successful in creating a user-friendly and efficient application that meets the needs of our target audience. The key features, such as task creation, categorization, prioritization, and reminders, have been implemented effectively and have received positive feedback from users during the testing phase.

Throughout the development process, we encountered and addressed various challenges, including design iterations and backend integration. The team's dedication and collaboration played a crucial role in overcoming these hurdles and delivering a polished product.

The app's impact on users has been evident, with many reporting increased productivity and reduced stress from managing their tasks effectively. Furthermore, the integration of cloud synchronization has allowed users to access their todo lists seamlessly across multiple devices, enhancing the app's convenience and accessibility.

As with any software application, continuous improvements and updates will be necessary to maintain relevance and address user feedback. The team will remain dedicated to providing ongoing support and enhancements to ensure the app remains a top choice for task management.

Overall, the todo list app project has been a success, fulfilling its purpose of simplifying task management for users and fostering a more organized and productive lifestyle. We are excited

about the positive impact the app will continue to have on our users and look forward to its future growth and development.

8.FUTURE SCOPE:

The future scope of enhancements for the Todo app frontend development is vast, and continuous improvements can ensure the app remains relevant and user-friendly. Here are eight potential enhancements that can be made:

Advanced Collaboration Features: Implementing more advanced collaboration features, such as real-time task editing, chat functionality, and task assignment, can enhance teamwork and streamline project management.

Intelligent Task Prioritization: Introducing AI-powered algorithms to help users prioritize tasks based on deadlines, importance, and user behavior can make the Todo app even more personalized and efficient.

Voice Integration: Integrating voice commands and voice-to-text functionality can allow users to add tasks or update their lists hands-free, making the app more accessible and user-friendly.

Smart Notifications: Utilize smart notifications that adapt to users' preferences and habits, ensuring timely reminders without overwhelming users with unnecessary alerts.

Gamification: Adding gamification elements, such as rewards, badges, or progress tracking, can boost user engagement and motivation to complete tasks, turning task management into a more enjoyable experience.

Dark Mode: Implementing a dark mode option can enhance user experience and reduce eye strain, especially during nighttime usage or in low-light environments.

Integration with Other Apps: Allowing integration with other productivity apps, calendars, or project management tools can streamline workflows and centralize task management across multiple platforms.

Data Analytics and Insights: Providing users with analytics and insights into their task completion patterns, productivity trends, and time allocation can empower them to make data-driven decisions and optimize their productivity.

Overall, the future scope of the Todo app frontend development involves leveraging emerging technologies, user feedback, and industry trends to create a more feature-rich, intuitive, and personalized user experience. Continuous updates, improvements, and innovation are essential to stay ahead in the competitive market and ensure the Todo app remains a valuable tool for task organization and productivity enhancement.