



2019

Sales Report

34.47M

Gross Sales

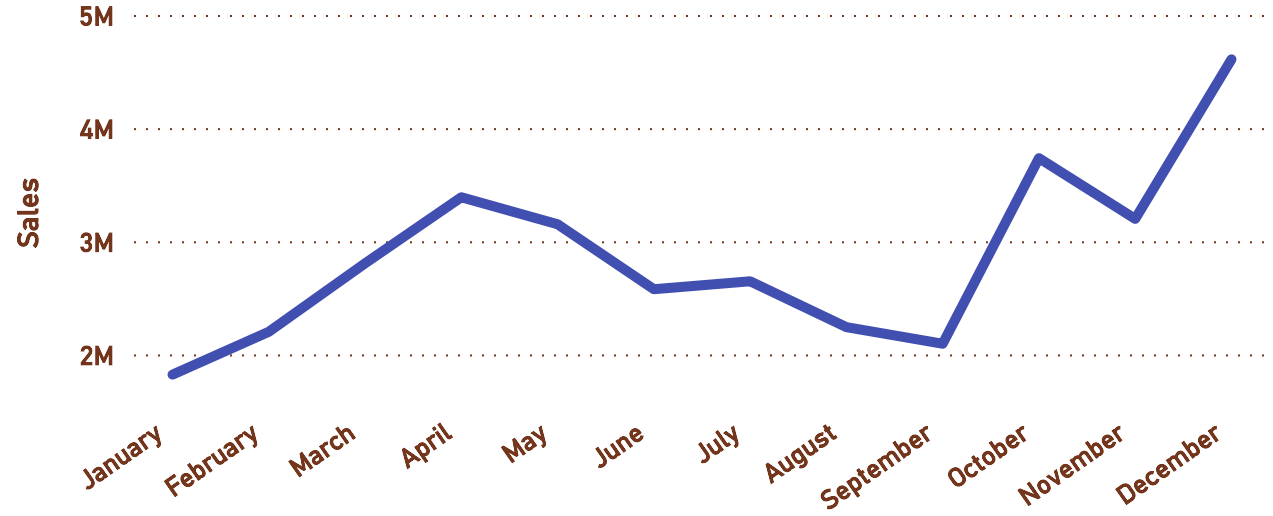
209K

Total Orders

193.15

Average Order Value


Weekday	Average Orders	Average Sales
Wednesday	561	94088.93
Friday	566	93338.41
Thursday	569	92955.67
Saturday	572	94233.73
Sunday	572	94753.62
Monday	574	93798.99
Tuesday	579	95965.66
Daily Avg	570	94166.87



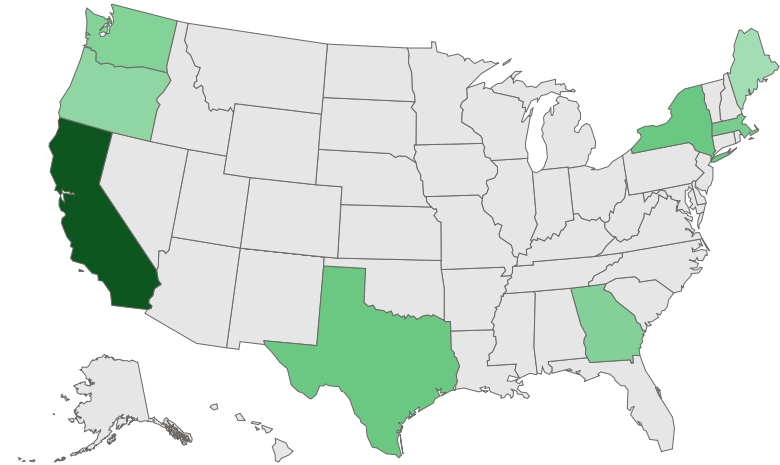
Most Ordered Products



Highest Grossing Products



Sales per State



20in



4K



FHD



34in



AA



AAA



Airpods



Bose



Flatscreen



Google
Phone



Iphone



Dryer



Washing
Machine



Lightning
Cable



Macbook



Thinkpad



USB-C



Vareebadd



Headphones



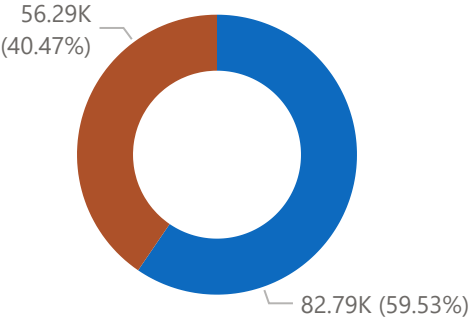
2019

Sales Report

REGIONAL SALES

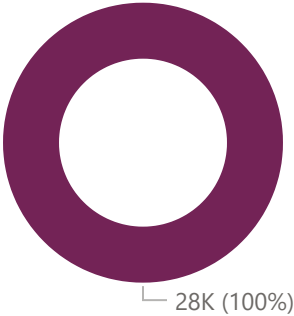
California

● San Francisco ● Los Angeles



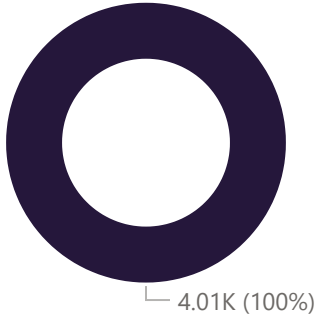
Georgia

● Atlanta



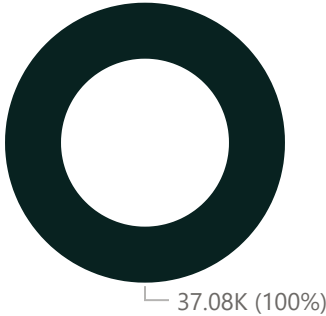
Maine

● Portland




Massachusetts

● Boston



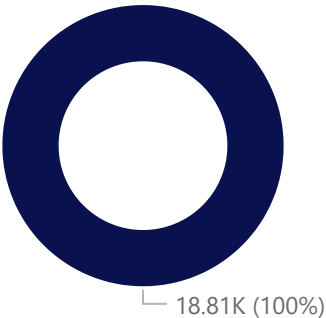
New York

● New York City



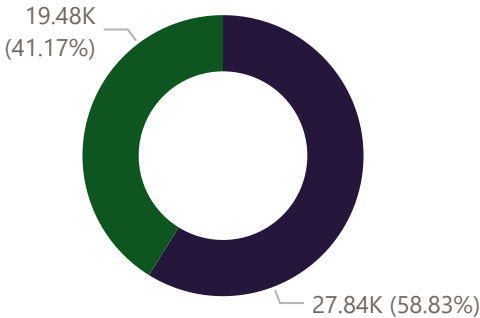
Oregon

● Portland



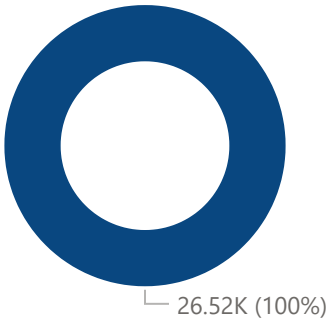
Texas

● Dallas ● Austin



Washington

● Seattle



20in



4K



FHD



34in



AA



AAA



Airpods



Bose



Flatscreen



Google
Phone



Iphone



Dryer



Washing
Machine



Lightning
Cable



Macbook



Thinkpad



USB-C



Vareebadd



Headphones